

OIL ANALYSIS REPORT

Sample Rating Trend

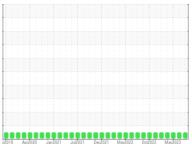
NORMAL



Area Canton [Canton] Oil - Port Main Engine omponent

Port Main Engine

DIESEL ENGINE OIL SAE 15W40 (150 GAL)





WC0735391

24 May 2023

10784

NORMAL

<1.0

NEG

17 0

0

0

0 5

1

2 0

0

0

125

101

1161

1465

908

1154

3307

2 2

2

0.3

11.8

27.0

26.4

13.55

0

0

4940

N/A

WC0683391

22 Jun 2023

8.24

8.54

	Sample Number		Client Info		WC0769246	WC068339
l to monitor.	Sample Date		Client Info		20 Jul 2023	22 Jun 202
	Machine Age	hrs	Client Info		0	11200
Ι.	Oil Age	hrs	Client Info		8863	5354
	Oil Changed		Client Info		Filtered	N/A
ination in the	Sample Status				NORMAL	NORMAL
				11 11 11		
	CONTAMINATION	١	method	limit/base	current	history
suitable	Fuel		WC Method	>4.0	<1.0	<1.0
ndition of the	Glycol		WC Method		NEG	NEG
	WEAR METALS		method	limit/base	current	history
	Iron	ppm	ASTM D5185m	>75	22	30
	Chromium	ppm	ASTM D5185m		<1	<1
	Nickel	ppm	ASTM D5185m	>2	0	0
	Titanium	ppm	ASTM D5185m	>3	<1	0
	Silver	ppm	ASTM D5185m	>2	0	0
	Aluminum	ppm	ASTM D5185m		<1	<1
	Lead	ppm	ASTM D5185m	>18	2	7
	Copper	ppm	ASTM D5185m		2	5
	Tin	ppm	ASTM D5185m	>14	- <1	<1
	Vanadium	ppm	ASTM D5185m		0	0
	Cadmium	ppm	ASTM D5185m		0	0
		le le		11 11 11	-	
	ADDITIVES		method	limit/base		history
	Boron	ppm	ASTM D5185m	250	131	120
	Boron Barium	ppm	ASTM D5185m ASTM D5185m	250 10	131 0	120 0
	Boron Barium Molybdenum	ppm ppm	ASTM D5185m ASTM D5185m ASTM D5185m	250	131 0 105	120 0 96
	Boron Barium Molybdenum Manganese	ppm ppm ppm	ASTM D5185m ASTM D5185m ASTM D5185m ASTM D5185m	250 10 100	131 0 105 <1	120 0 96 <1
	Boron Barium Molybdenum Manganese Magnesium	ppm ppm ppm ppm	ASTM D5185m ASTM D5185m ASTM D5185m ASTM D5185m ASTM D5185m	250 10 100 450	131 0 105 <1 1154	120 0 96 <1 1120
	Boron Barium Molybdenum Manganese Magnesium Calcium	ppm ppm ppm ppm	ASTM D5185m ASTM D5185m ASTM D5185m ASTM D5185m ASTM D5185m ASTM D5185m	250 10 100 450 3000	131 0 105 <1 1154 1517	120 0 96 <1 1120 1395
	Boron Barium Molybdenum Manganese Magnesium Calcium Phosphorus	ppm ppm ppm ppm ppm ppm	ASTM D5185m ASTM D5185m ASTM D5185m ASTM D5185m ASTM D5185m ASTM D5185m	250 10 100 450 3000 1150	131 0 105 <1 1154 1517 911	120 0 96 <1 1120 1395 873
	Boron Barium Molybdenum Manganese Magnesium Calcium Phosphorus Zinc	ppm ppm ppm ppm ppm ppm	ASTM D5185m ASTM D5185m ASTM D5185m ASTM D5185m ASTM D5185m ASTM D5185m ASTM D5185m	250 10 100 450 3000 1150 1350	131 0 105 <1 1154 1517 911 1216	120 0 96 <1 1120 1395 873 1111
	Boron Barium Molybdenum Manganese Magnesium Calcium Phosphorus Zinc Sulfur	ppm ppm ppm ppm ppm ppm ppm	ASTM D5185m ASTM D5185m ASTM D5185m ASTM D5185m ASTM D5185m ASTM D5185m	250 10 100 450 3000 1150	131 0 105 <1 1154 1517 911	120 0 96 <1 1120 1395 873
	Boron Barium Molybdenum Manganese Magnesium Calcium Phosphorus Zinc	ppm ppm ppm ppm ppm ppm ppm	ASTM D5185m ASTM D5185m ASTM D5185m ASTM D5185m ASTM D5185m ASTM D5185m ASTM D5185m	250 10 100 450 3000 1150 1350	131 0 105 <1 1154 1517 911 1216 2973	120 0 96 <1 1120 1395 873 1111
	Boron Barium Molybdenum Manganese Magnesium Calcium Phosphorus Zinc Sulfur	ppm ppm ppm ppm ppm ppm ppm	ASTM D5185m ASTM D5185m ASTM D5185m ASTM D5185m ASTM D5185m ASTM D5185m ASTM D5185m ASTM D5185m ASTM D5185m	250 10 100 450 3000 1150 1350 4250	131 0 105 <1 1154 1517 911 1216 2973	120 0 96 <1 1120 1395 873 1111 3018
	Boron Barium Molybdenum Manganese Magnesium Calcium Phosphorus Zinc Sulfur CONTAMINANTS	ppm ppm ppm ppm ppm ppm ppm	ASTM D5185m ASTM D5185m ASTM D5185m ASTM D5185m ASTM D5185m ASTM D5185m ASTM D5185m ASTM D5185m ASTM D5185m	250 10 100 450 3000 1150 1350 4250 limit/base >20	131 0 105 <1 1154 1517 911 1216 2973 current	120 0 96 <1 1120 1395 873 1111 3018 history
	Boron Barium Molybdenum Manganese Magnesium Calcium Phosphorus Zinc Sulfur CONTAMINANTS Silicon	ppm ppm ppm ppm ppm ppm ppm	ASTM D5185m ASTM D5185m ASTM D5185m ASTM D5185m ASTM D5185m ASTM D5185m ASTM D5185m ASTM D5185m method ASTM D5185m	250 10 100 450 3000 1150 1350 4250 limit/base >20 >158	131 0 105 <1 1154 1517 911 1216 2973 current 4	120 0 96 <1 1120 1395 873 1111 3018 history 3
	Boron Barium Molybdenum Manganese Magnesium Calcium Phosphorus Zinc Sulfur CONTAMINANTS Silicon Sodium	ppm ppm ppm ppm ppm ppm ppm ppm	ASTM D5185m ASTM D5185m ASTM D5185m ASTM D5185m ASTM D5185m ASTM D5185m ASTM D5185m ASTM D5185m method ASTM D5185m	250 10 100 450 3000 1150 1350 4250 limit/base >20 >158	131 0 105 <1 1154 1517 911 1216 2973 current 4 1 1	120 0 96 <1 1120 1395 873 1111 3018 history 3 4
	Boron Barium Molybdenum Manganese Magnesium Calcium Phosphorus Zinc Sulfur CONTAMINANTS Silicon Sodium Potassium	ppm ppm ppm ppm ppm ppm ppm ppm	ASTM D5185m ASTM D5185m	250 10 100 450 3000 1150 1350 4250 limit/base >20 >158 >20	131 0 105 <1 1154 1517 911 1216 2973 current 4 1 1	120 0 96 <1 1120 1395 873 1111 3018 history 3 4 0
	Boron Barium Molybdenum Manganese Magnesium Calcium Phosphorus Zinc Sulfur CONTAMINANTS Silicon Sodium Potassium INFRA-RED	ppm ppm ppm ppm ppm ppm ppm ppm ppm	ASTM D5185m ASTM D5185m	250 10 100 450 3000 1150 1350 4250 limit/base >20 >158 >20 limit/base	131 0 105 <1 1154 1517 911 1216 2973 current 4 1 1 1 Current	120 0 96 <1 1120 1395 873 1111 3018 history 3 4 0 bistory
	Boron Barium Molybdenum Manganese Magnesium Calcium Phosphorus Zinc Sulfur CONTAMINANTS Silicon Sodium Potassium INFRA-RED Soot %	ppm ppm ppm ppm ppm ppm ppm ppm ppm	ASTM D5185m ASTM D5185m	250 10 100 450 3000 1150 1350 4250 limit/base >20 >158 >20 limit/base	131 0 105 <1 1154 1517 911 1216 2973 <u>current</u> 4 1 1 <u>current</u> 0.3	120 0 96 <1 1120 1395 873 1111 3018 history 3 4 0 history 0.4
	Boron Barium Molybdenum Manganese Magnesium Calcium Phosphorus Zinc Sulfur CONTAMINANTS Silicon Sodium Potassium INFRA-RED Soot % Nitration	ppm ppm ppm ppm ppm ppm ppm ppm ppm ppm	ASTM D5185m ASTM D5185m	250 10 100 450 3000 1150 1350 4250 limit/base >20 >158 >20 limit/base	131 0 105 <1 1154 1517 911 1216 2973 Current 4 1 1 Current 0.3 13.3 26.8	120 0 96 <1 1120 1395 873 1111 3018 history 3 4 0 history 0.4 13.1
	Boron Barium Molybdenum Manganese Magnesium Calcium Phosphorus Zinc Sulfur CONTAMINANTS Silicon Sodium Potassium INFRA-RED Soot % Nitration Sulfation	ppm ppm ppm ppm ppm ppm ppm ppm ppm ppm	ASTM D5185m ASTM D5185m	250 10 100 450 3000 1150 1350 4250 limit/base >20 >158 >20 limit/base >20 >30	131 0 105 <1 1154 1517 911 1216 2973 Current 4 1 1 Current 0.3 13.3 26.8	120 0 96 <1 1120 1395 873 1111 3018 history 3 4 0 history 0.4 13.1 27.3

Base Number (BN) mg KOH/g ASTM D2896 8.5

SAMPLE INFORMATION method

DIAGNOSIS

Recommendation

Resample at the next service interval

Wear

All component wear rates are normal.

Contamination

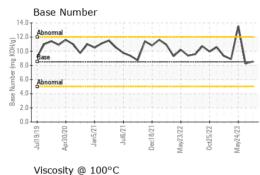
There is no indication of any contamin oil.

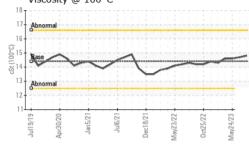
Fluid Condition

The BN result indicates that there is su alkalinity remaining in the oil. The con oil is suitable for further service.

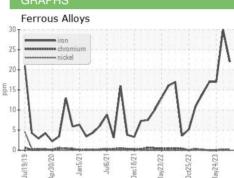


OIL ANALYSIS REPORT





VISUAL		method	limit/base	current	history1	history2
White Metal	scalar	*Visual	NONE	NONE	NONE	NONE
Yellow Metal	scalar	*Visual	NONE	NONE	NONE	NONE
Precipitate	scalar	*Visual	NONE	NONE	NONE	NONE
Silt	scalar	*Visual	NONE	NONE	NONE	NONE
Debris	scalar	*Visual	NONE	NONE	NONE	NONE
Sand/Dirt	scalar	*Visual	NONE	NONE	NONE	NONE
Appearance	scalar	*Visual	NORML	NORML	NORML	NORML
Odor	scalar	*Visual	NORML	NORML	NORML	NORML
Emulsified Water	scalar	*Visual	>0.1	NEG	NEG	NEG
Free Water	scalar	*Visual		NEG	NEG	NEG
FLUID PROPERT	TIES	method	limit/base	current	history1	history2
Visc @ 100°C	cSt	ASTM D445	14.4	14.8	14.7	14.6
GRAPHS						

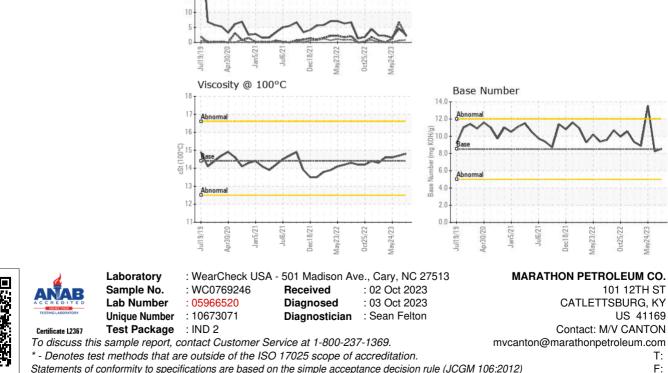


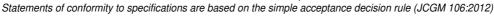
Non-ferrous Metals

lead

40 35

30 25 ud 20. 15





Submitted By: M/V CANTON

Page 2 of 2