

OIL ANALYSIS REPORT

Tri State [Tri State] Oil - Port Genset Component

Port Genset

Fluid **DIESEL ENGINE OIL SAE 15W40 (5 GAL)**

Recommendation

Resample at the next service interval to monitor.

Wear

All component wear rates are normal.

Contamination

There is no indication of any contamination in the oil.

Fluid Condition

The BN result indicates that there is suitable alkalinity remaining in the oil. The condition of the oil is suitable for further service.





Sample Rating Trend

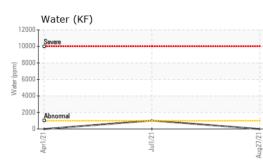
SAMPLE INFORM	/IAT <u>ION</u>	method	limit/base	current	history1	history2
Sample Number		Client Info		WC0805321	WC0769164	WC0769276
Sample Date		Client Info		26 Sep 2023	30 Aug 2023	27 Jul 2023
Machine Age	hrs	Client Info		11585	11284	10878
Oil Age	hrs	Client Info		300	405	330
Oil Changed		Client Info		N/A	Changed	Changed
Sample Status				NORMAL	NORMAL	NORMAL
CONTAMINATIO	N	method	limit/base	current	history1	history2
Fuel		WC Method	>4.0	<1.0	<1.0	<1.0
Glycol		WC Method		NEG	NEG	NEG
WEAR METALS		method	limit/base	current	history1	history2
Iron	ppm	ASTM D5185m	>50	4	6	3
Chromium	ppm	ASTM D5185m	>4	<1	<1	<1
Nickel	ppm	ASTM D5185m	>2	0	0	0
Titanium	ppm	ASTM D5185m		<1	<1	<1
Silver	ppm	ASTM D5185m	>5	0	0	0
Aluminum	ppm	ASTM D5185m	>12	<1	<1	<1
Lead	ppm	ASTM D5185m	>17	<1	0	<1
Copper	ppm	ASTM D5185m	>70	<1	1	1
Tin	ppm	ASTM D5185m	>15	<1	0	0
Vanadium	ppm	ASTM D5185m		0	<1	<1
Cadmium	ppm	ASTM D5185m		0	0	0
ADDITIVES		method	limit/base	current	history1	history2
ADDITIVES Boron	ppm	ASTM D5185m	limit/base 250	current 33	33	history2 24
Boron Barium	ppm ppm			33 0	33 0	24 0
Boron		ASTM D5185m ASTM D5185m ASTM D5185m	250	33 0 64	33 0 67	24 0 60
Boron Barium Molybdenum Manganese	ppm	ASTM D5185m ASTM D5185m ASTM D5185m ASTM D5185m	250 10 100	33 0 64 <1	33 0 67 <1	24 0 60 <1
Boron Barium Molybdenum Manganese Magnesium	ppm ppm ppm ppm	ASTM D5185m ASTM D5185m ASTM D5185m ASTM D5185m ASTM D5185m	250 10 100 450	33 0 64 <1 1579	33 0 67 <1 1593	24 0 60 <1 1427
Boron Barium Molybdenum Manganese Magnesium Calcium	ppm ppm ppm ppm ppm	ASTM D5185m ASTM D5185m ASTM D5185m ASTM D5185m ASTM D5185m ASTM D5185m	250 10 100 450 3000	33 0 64 <1 1579 1143	33 0 67 <1 1593 1192	24 0 60 <1 1427 1081
Boron Barium Molybdenum Manganese Magnesium Calcium Phosphorus	ppm ppm ppm ppm ppm ppm	ASTM D5185m ASTM D5185m ASTM D5185m ASTM D5185m ASTM D5185m ASTM D5185m ASTM D5185m	250 10 100 450 3000 1150	33 0 64 <1 1579 1143 1027	33 0 67 <1 1593 1192 1004	24 0 60 <1 1427 1081 942
Boron Barium Molybdenum Manganese Magnesium Calcium Phosphorus Zinc	ppm ppm ppm ppm ppm ppm	ASTM D5185m ASTM D5185m ASTM D5185m ASTM D5185m ASTM D5185m ASTM D5185m ASTM D5185m	250 10 100 450 3000 1150 1350	33 0 64 <1 1579 1143 1027 1316	33 0 67 <1 1593 1192 1004 1232	24 0 60 <1 1427 1081 942 1182
Boron Barium Molybdenum Manganese Magnesium Calcium Phosphorus Zinc Sulfur	ppm ppm ppm ppm ppm ppm ppm	ASTM D5185m ASTM D5185m ASTM D5185m ASTM D5185m ASTM D5185m ASTM D5185m ASTM D5185m	250 10 100 450 3000 1150	33 0 64 <1 1579 1143 1027	33 0 67 <1 1593 1192 1004	24 0 60 <1 1427 1081 942 1182 3764
Boron Barium Molybdenum Manganese Magnesium Calcium Phosphorus Zinc Sulfur CONTAMINANTS	ppm ppm ppm ppm ppm ppm ppm	ASTM D5185m ASTM D5185m ASTM D5185m ASTM D5185m ASTM D5185m ASTM D5185m ASTM D5185m ASTM D5185m ASTM D5185m	250 10 100 450 3000 1150 1350 4250 limit/base	33 0 64 <1 1579 1143 1027 1316 3707 current	33 0 67 <1 1593 1192 1004 1232 4096 history1	24 0 60 <1 1427 1081 942 1182 3764 history2
Boron Barium Molybdenum Manganese Magnesium Calcium Phosphorus Zinc Sulfur	ppm ppm ppm ppm ppm ppm ppm	ASTM D5185m ASTM D5185m ASTM D5185m ASTM D5185m ASTM D5185m ASTM D5185m ASTM D5185m ASTM D5185m method ASTM D5185m	250 10 100 450 3000 1150 1350 4250 limit/base >25	33 0 64 <1 1579 1143 1027 1316 3707	33 0 67 <1 1593 1192 1004 1232 4096 history1 3	24 0 60 <1 1427 1081 942 1182 3764 history2 3
Boron Barium Molybdenum Manganese Magnesium Calcium Phosphorus Zinc Sulfur CONTAMINANTS Silicon Sodium	ppm ppm ppm ppm ppm ppm ppm ppm	ASTM D5185m ASTM D5185m ASTM D5185m ASTM D5185m ASTM D5185m ASTM D5185m ASTM D5185m ASTM D5185m method ASTM D5185m	250 10 100 450 3000 1150 1350 4250 limit/base >25 >158	33 0 64 <1 1579 1143 1027 1316 3707 current 3 <	33 0 67 <1 1593 1192 1004 1232 4096 history1 3 1	24 0 60 <1 1427 1081 942 1182 3764 history2 3 2
Boron Barium Molybdenum Manganese Magnesium Calcium Phosphorus Zinc Sulfur CONTAMINANTS Silicon	ppm ppm ppm ppm ppm ppm ppm ppm	ASTM D5185m ASTM D5185m ASTM D5185m ASTM D5185m ASTM D5185m ASTM D5185m ASTM D5185m ASTM D5185m method ASTM D5185m	250 10 100 450 3000 1150 1350 4250 limit/base >25 >158	33 0 64 <1 1579 1143 1027 1316 3707 current 3	33 0 67 <1 1593 1192 1004 1232 4096 history1 3	24 0 60 <1 1427 1081 942 1182 3764 history2 3
Boron Barium Molybdenum Manganese Magnesium Calcium Phosphorus Zinc Sulfur CONTAMINANTS Silicon Sodium	ppm ppm ppm ppm ppm ppm ppm ppm ppm ppm	ASTM D5185m ASTM D5185m ASTM D5185m ASTM D5185m ASTM D5185m ASTM D5185m ASTM D5185m ASTM D5185m method ASTM D5185m	250 10 100 450 3000 1150 1350 4250 limit/base >25 >158	33 0 64 <1 1579 1143 1027 1316 3707 current 3 <1 1 current	33 0 67 <1 1593 1192 1004 1232 4096 history1 3 1	24 0 60 <1 1427 1081 942 1182 3764 history2 3 2 2 history2
Boron Barium Molybdenum Manganese Magnesium Calcium Phosphorus Zinc Sulfur CONTAMINANTS Silicon Sodium Potassium INFRA-RED Soot %	ppm ppm ppm ppm ppm ppm ppm ppm ppm	ASTM D5185m ASTM D5185m	250 10 100 450 3000 1150 1350 4250 limit/base >25 >158 >20 limit/base	33 0 64 <1 1579 1143 1027 1316 3707 current 3 <1 1 current 0.1	33 0 67 <1 1593 1192 1004 1232 4096 history1 3 1 0 history1 0.1	24 0 60 <1 1427 1081 942 1182 3764 history2 3 2 2 history2 0.1
Boron Barium Molybdenum Manganese Magnesium Calcium Phosphorus Zinc Sulfur CONTAMINANTS Silicon Sodium Potassium INFRA-RED Soot % Nitration	ppm ppm ppm ppm ppm ppm ppm ppm ppm ppm	ASTM D5185m ASTM D5185m	250 10 100 450 3000 1150 1350 4250 <i>limit/base</i> >25 >158 >20 <i>limit/base</i>	33 0 64 <1 1579 1143 1027 1316 3707 <i>current</i> 3 <1 1 <i>current</i> 0.1 6.6	33 0 67 <1 1593 1192 1004 1232 4096 history1 3 1 0 history1 0.1 7.6	24 0 60 <1 1427 1081 942 1182 3764 history2 3 2 2 history2 0.1 6.9
Boron Barium Molybdenum Manganese Magnesium Calcium Phosphorus Zinc Sulfur CONTAMINANTS Silicon Sodium Potassium INFRA-RED Soot %	ppm ppm ppm ppm ppm ppm ppm ppm ppm	ASTM D5185m ASTM D5185m	250 10 100 450 3000 1150 1350 4250 limit/base >25 >158 >20 limit/base	33 0 64 <1 1579 1143 1027 1316 3707 current 3 <1 1 current 0.1	33 0 67 <1 1593 1192 1004 1232 4096 history1 3 1 0 history1 0.1	24 0 60 <1 1427 1081 942 1182 3764 history2 3 2 2 history2 0.1
Boron Barium Molybdenum Manganese Magnesium Calcium Phosphorus Zinc Sulfur CONTAMINANTS Silicon Sodium Potassium INFRA-RED Soot % Nitration	ppm ppm ppm ppm ppm ppm ppm ppm ppm ppm	ASTM D5185m ASTM D5185m	250 10 100 450 3000 1150 1350 4250 <i>limit/base</i> >25 >158 >20 <i>limit/base</i>	33 0 64 <1 1579 1143 1027 1316 3707 <i>current</i> 3 <1 1 <i>current</i> 0.1 6.6	33 0 67 <1 1593 1192 1004 1232 4096 history1 3 1 0 history1 0.1 7.6	24 0 60 <1 1427 1081 942 1182 3764 history2 3 2 2 history2 0.1 6.9
Boron Barium Molybdenum Manganese Magnesium Calcium Phosphorus Zinc Sulfur CONTAMINANTS Silicon Sodium Potassium INFRA-RED Soot % Nitration Sulfation	ppm ppm ppm ppm ppm ppm ppm ppm ppm ppm	ASTM D5185m ASTM D5185m	250 10 100 450 3000 1150 1350 4250 imit/base >25 >158 >20 imit/base >20 >30	33 0 64 <1 1579 1143 1027 1316 3707 current 3 <1 1 1 current 0.1 6.6 18.0	33 0 67 <1 1593 1192 1004 1232 4096 history1 3 1 0 history1 0.1 7.6 18.5	24 0 60 <1 1427 1081 942 1182 3764 history2 3 2 2 history2 0.1 6.9 17.8

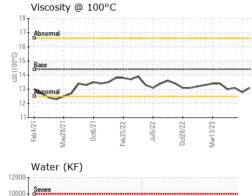


800 Water (ppm) 600 400

> 2000 Ab

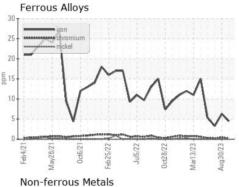
OIL ANALYSIS REPORT

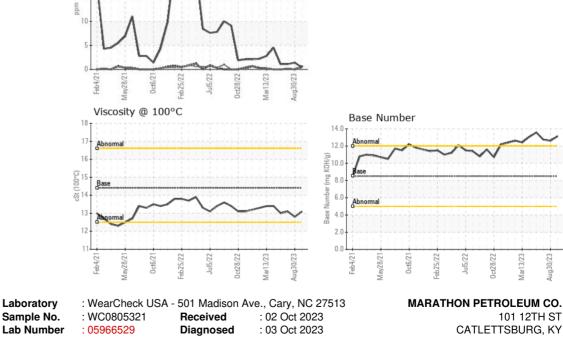




MOLIAI		and the set	Provide Research		In the transmission	history O
VISUAL		method	limit/base	current	history1	history2
White Metal	scalar	*Visual	NONE	NONE	NONE	NONE
Yellow Metal	scalar	*Visual	NONE	NONE	NONE	NONE
Precipitate	scalar	*Visual	NONE	NONE	NONE	NONE
Silt	scalar	*Visual	NONE	NONE	NONE	NONE
Debris	scalar	*Visual	NONE	NONE	NONE	NONE
Sand/Dirt	scalar	*Visual	NONE	NONE	NONE	NONE
Appearance	scalar	*Visual	NORML	NORML	NORML	NORML
Odor	scalar	*Visual	NORML	NORML	NORML	NORML
Emulsified Water	scalar	*Visual	>0.1	NEG	NEG	NEG
Free Water	scalar	*Visual		NEG	NEG	NEG
FLUID PROPERT	IES	method	limit/base	current	history1	history2
Visc @ 100°C	cSt	ASTM D445	14.4	13.1	12.8	13.1

GRAPHS





Diagnostician : Sean Felton



Test Package : IND 2 (Additional Tests: KF) To discuss this sample report, contact Customer Service at 1-800-237-1369. cagumbert@marathonpetroleum.com * - Denotes test methods that are outside of the ISO 17025 scope of accreditation. Statements of conformity to specifications are based on the simple acceptance decision rule (JCGM 106:2012)

: 10673080

2! 20 15

Submitted By: M/V MAP RUNNER

Contact: CORY GUMBERT

Page 2 of 2

US 41169

F: x:

T: (606)585-3950