

# **OIL ANALYSIS REPORT**

## Sample Rating Trend



# Machine Id 7452476 (S/N 1027) Component

Compressor Fluid

KAESER SIGMA (OEM) S-460 (--- GAL)

### DIAGNOSIS

#### Recommendation

Resample at the next service interval to monitor.

#### Wear

All component wear rates are normal.

#### Contamination

The amount and size of particulates present in the system are acceptable. There is no indication of any contamination in the oil.

# Fluid Condition

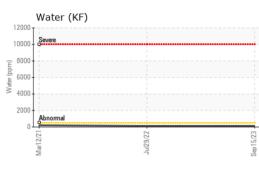
The AN level is acceptable for this fluid. The condition of the oil is suitable for further service.

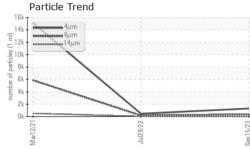
			w2021	Jul2022 Sep20		
SAMPLE INFORM	<b>ATION</b>	method	limit/base	current	history1	history2
Sample Number		Client Info		KC121472	KC107384	KC93739
Sample Date		Client Info		15 Sep 2023	29 Jul 2022	12 Mar 2021
Machine Age	hrs	Client Info		10586	7611	2154
Oil Age	hrs	Client Info		0	5457	2154
Oil Changed		Client Info		N/A	Changed	Changed
Sample Status				NORMAL	NORMAL	ABNORMAL
WEAR METALS		method	limit/base	current	history1	history2
Iron	ppm	ASTM D5185m	>50	<1	0	<1
Chromium	ppm	ASTM D5185m	>10	0	0	0
Nickel	ppm	ASTM D5185m	>3	0	0	0
Titanium	ppm	ASTM D5185m	>3	0	0	0
Silver	ppm	ASTM D5185m	>2	0	1	<1
Aluminum	ppm	ASTM D5185m	>10	2	<1	<1
Lead	ppm	ASTM D5185m	>10	0	0	0
Copper	ppm	ASTM D5185m		7	15	2
Tin	ppm	ASTM D5185m	>10	0	<1	0
Antimony	ppm	ASTM D5185m				0
Vanadium	ppm	ASTM D5185m		0	0	0
Cadmium	ppm	ASTM D5185m		0	<1	0
	ррпі					
ADDITIVES		method	limit/base	current	history1	history2
Boron	ppm	ASTM D5185m		0	0	10
Barium	ppm	ASTM D5185m	90	0	0	14
Molybdenum	ppm	ASTM D5185m		0	0	0
Manganese	ppm	ASTM D5185m		0	<1	<1
Magnesium	ppm	ASTM D5185m	90	16	13	60
Calcium	ppm	ASTM D5185m	2	0	0	2
Phosphorus	ppm	ASTM D5185m		2	4	1
Zinc	ppm	ASTM D5185m		15	8	4
CONTAMINANTS	;	method	limit/base	current	history1	history2
Silicon	ppm	ASTM D5185m	>25	<1	<1	0
Sodium	ppm	ASTM D5185m		5	6	16
Potassium	ppm	ASTM D5185m	>20	4	6	11
Water	%	ASTM D6304	>0.05	0.013	0.013	0.021
ppm Water	ppm	ASTM D6304	>500	133.5	133.0	211.2
FLUID CLEANLIN	IESS	method	limit/base	current	history1	history2
Particles >4µm		ASTM D7647		1297	470	15114
Particles >6µm		ASTM D7647	>1300	346	173	▲ 5859
Particles >14µm		ASTM D7647	>80	17	23	▲ 502
Particles >21µm		ASTM D7647	>20	4	8	<b>)</b> 99
Particles >38µm		ASTM D7647	>4	1	1	3
Particles >71µm		ASTM D7647	>3	1	0	0
Oil Cleanliness		ISO 4406 (c)	>/17/13	17/16/11	16/15/12	▲ 20/16
FLUID DEGRADA	TION_	method	limit/base	current	history1	history2
		ASTM D8045				
Acid Number (AN)	mg KOH/g	A311VI D8045	0.4	0.35	0.39	0.375

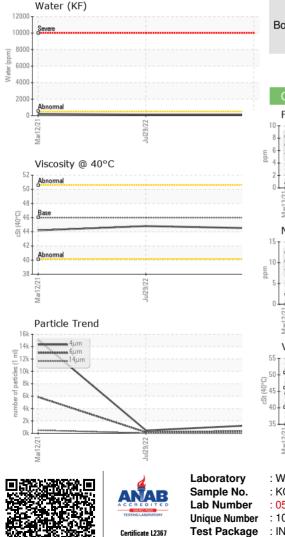
Contact/Location: Service Manager - ERDLOR



# **OIL ANALYSIS REPORT**

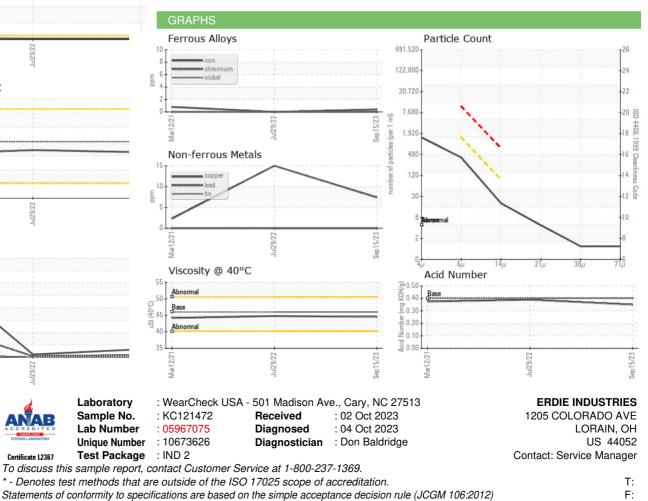






VISUAL		method	limit/base	current	history1	history2
White Metal	scalar	*Visual	NONE	NONE	NONE	NONE
Yellow Metal	scalar	*Visual	NONE	NONE	NONE	NONE
Precipitate	scalar	*Visual	NONE	NONE	NONE	NONE
Silt	scalar	*Visual	NONE	NONE	NONE	NONE
Debris	scalar	*Visual	NONE	NONE	NONE	LIGHT
Sand/Dirt	scalar	*Visual	NONE	NONE	NONE	NONE
Appearance	scalar	*Visual	NORML	NORML	NORML	NORML
Odor	scalar	*Visual	NORML	NORML	NORML	NORML
Emulsified Water	scalar	*Visual	>0.05	NEG	NEG	NEG
Free Water	scalar	*Visual		NEG	NEG	NEG
FLUID PROPERT	IES	method	limit/base	current	history1	history2
Visc @ 40°C	cSt	ASTM D445	46	44.5	44.8	44.2
SAMPLE IMAGES		method	limit/base	current	history1	history2
Color					J	

Bottom



Contact/Location: Service Manager - ERDLOR