

OIL ANALYSIS REPORT

Sample Rating Trend



GROUND BEEF HPU

Component Hydraulic System Fluid USPI FG HYD 46 (--- GAL)

DIAGNOSIS

Recommendation

Resample at the next service interval to monitor.

Wear

All component wear rates are normal.

Contamination

There is no indication of any contamination in the oil. The amount and size of particulates present in the system are acceptable.

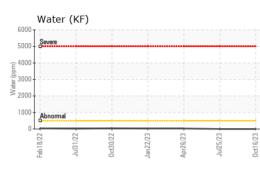
Fluid Condition

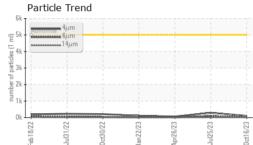
The AN level is acceptable for this fluid. The condition of the oil is suitable for further service.

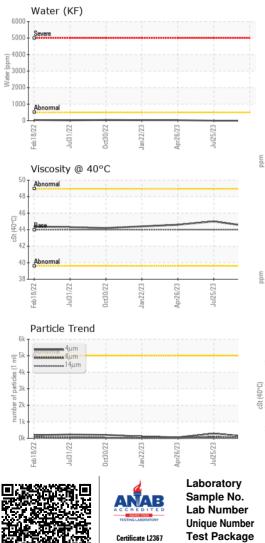
		Feb2022	Juizuzz Octzuzz	Jan2023 Apr2023 Jul2023	0ct2023	
SAMPLE INFORM	ATION	method	limit/base	current	history1	history2
Sample Number		Client Info		USP0001121	USP249777	USPM26025
Sample Date		Client Info		16 Oct 2023	25 Jul 2023	26 Apr 2023
Machine Age	hrs	Client Info		0	0	0
Oil Age	hrs	Client Info		0	0	0
Oil Changed		Client Info		N/A	N/A	N/A
Sample Status				NORMAL	NORMAL	NORMAL
WEAR METALS		method	limit/base	current	history1	history2
Iron	ppm	ASTM D5185m	>20	0	<1	0
Chromium	ppm	ASTM D5185m	>20	0	0	0
Nickel	ppm	ASTM D5185m	>20	0	0	0
Titanium	ppm	ASTM D5185m		0	0	0
Silver	ppm	ASTM D5185m		0	0	0
Aluminum	ppm	ASTM D5185m	>20	0	0	0
Lead	ppm	ASTM D5185m	>20	0	0	0
Copper	ppm	ASTM D5185m		0	<1	<1
Tin	ppm	ASTM D5185m	>20	0	0	0
Vanadium	ppm	ASTM D5185m	200	0	0	0
Cadmium	ppm	ASTM D5185m		<1	0	0
ADDITIVES	I- I-	method	limit/base	current	history1	history2
Boron	ppm	ASTM D5185m		0	0	0
Barium	ppm	ASTM D5185m		0	0	0
Molybdenum	ppm	ASTM D5185m		0	0	0
Manganese	ppm	ASTM D5185m		0	0	0
Magnesium	ppm	ASTM D5185m		0	<1	<1
Calcium	ppm	ASTM D5185m		0	1	0
Phosphorus		ASTM D5185m	725	557	477	522
Zinc	ppm	ASTM D5185m	125	12	4	3
Sulfur	ppm	ASTM D5185m	625		4 572	565
	ppm	ASTINI DOTIODITI		551	-	
CONTAMINANTS		method	limit/base		history1	history2
Silicon	ppm	ASTM D5185m	>15	2	1	2
Sodium	ppm	ASTM D5185m	00	<1	0	0
Potassium	ppm	ASTM D5185m	>20	1	<1	1
Water	%	ASTM D6304		0.001	0.00	0.003
ppm Water	ppm	ASTM D6304	>500	0.00	0.00	31.6
FLUID CLEANLIN	IESS	method	limit/base		history1	history2
Particles >4µm		ASTM D7647	>5000	106	287	60
Particles >6µm		ASTM D7647	>1300	29	81	17
Particles >14 μ m		ASTM D7647	>160	5	7	4
Particles >21µm		ASTM D7647	>40	3	2	2
Particles >38µm		ASTM D7647	>10	0	0	0
Particles >71µm		ASTM D7647	>3	0	0	0
Oil Cleanliness		ISO 4406 (c)	>19/17/14	14/12/10	15/14/10	13/11/9
FLUID DEGRADA		method	limit/base	current	history1	history2
Acid Number (AN)	mg KOH/g	ASTM D8045	0.36	0.34	0.303	0.34




OIL ANALYSIS REPORT



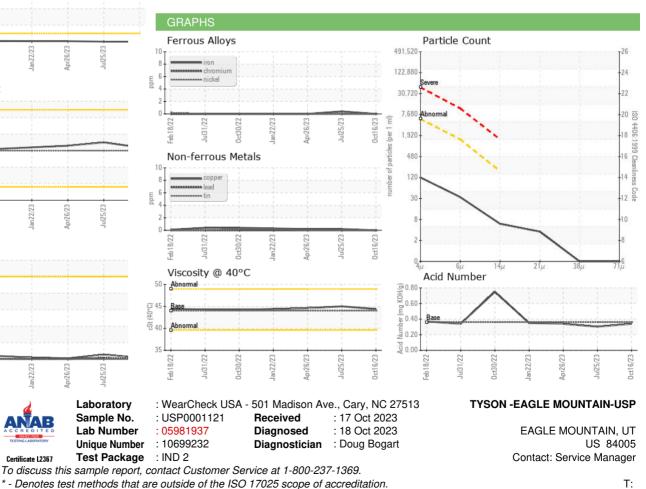




NONE NONE White Metal *Visual NONE NONE scalar NONE NONE NONE NONE Yellow Metal scalar *Visual Precipitate scalar *Visua NONE NONE NONE NONE Silt scalar *Visual NONE NONE NONE NONE NONE NONE Debris *Visual NONE NONE scalar NONE Sand/Dirt scalar *Visual NONE NONE NONE NORML Appearance NORML NORML NORML scalar *Visua *Visual NORML NORML NORML NORML Odor scalar **Emulsified Water** scalar *Visual >0.05 NEG NEG NEG Free Water scalar *Visual NEG NEG NEG FLUID PROPERTIES Visc @ 40°C cSt ASTM D445 44 44.4 45.0 44.6 Color



Bottom



* - Denotes test methods that are outside of the ISO 17025 scope of accreditation.

Statements of conformity to specifications are based on the simple acceptance decision rule (JCGM 106:2012)

Contact/Location: Service Manager - TYSEAG

F: