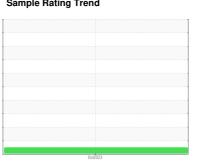


OIL ANALYSIS REPORT

Sample Rating Trend



NORMAL



KENWORTH 3161

Component

Rear Differential

NOT GIVEN (--- QTS)

Recommendation

Resample at the next service interval to monitor. Please specify the brand, type, and viscosity of the oil on your next sample.

All component wear rates are normal.

Contamination

There is no indication of any contamination in the oil.

Fluid Condition

The condition of the oil is acceptable for the time in service.

				Oct2023		
SAMPLE INFORM	MATION	method	limit/base	current	history1	history2
Sample Number		Client Info		WCMFC02019		
Sample Date		Client Info		31 Oct 2023		
Machine Age	mls	Client Info		107197		
Oil Age	mls	Client Info		0		
Oil Changed		Client Info		N/A		
Sample Status				NORMAL		
WEAR METALS		method	limit/base	current	history1	history2
Iron	ppm	ASTM D5185m	>500	106		
Chromium	ppm	ASTM D5185m	>10	<1		
Nickel	ppm	ASTM D5185m	>10	<1		
Titanium	ppm	ASTM D5185m		0		
Silver	ppm	ASTM D5185m		0		
Aluminum	ppm	ASTM D5185m	>25	<1		
Lead	ppm	ASTM D5185m	>25	0		
Copper	ppm	ASTM D5185m	>100	1		
Tin	ppm	ASTM D5185m	>10	0		
Vanadium	ppm	ASTM D5185m		0		
Cadmium	ppm	ASTM D5185m		<1		
ADDITIVES		method	limit/base	current	history1	history2
Boron	ppm	ASTM D5185m		254		
Barium	ppm	ASTM D5185m		<1		
Molybdenum	ppm	ASTM D5185m		0		
Manganese	ppm	ASTM D5185m		5		
Magnesium	ppm	ASTM D5185m		1		
Calcium	ppm	ASTM D5185m		22		
Phosphorus	ppm	ASTM D5185m		1388		
Zinc	ppm	ASTM D5185m		10		
Sulfur	ppm	ASTM D5185m		26777		
CONTAMINANTS	;	method	limit/base	current	history1	history2
Silicon	ppm	ASTM D5185m	>75	11		
Sodium	ppm	ASTM D5185m		2		
Potassium	ppm	ASTM D5185m	>20	2		
VISUAL		method	limit/base	current	history1	history2
White Metal	scalar	*Visual	NONE	NONE		
Yellow Metal	scalar	*Visual	NONE	NONE		
Precipitate	scalar	*Visual	NONE	NONE		
Silt	scalar	*Visual	NONE	NONE		
Debris	scalar	*Visual	NONE	NONE		
Sand/Dirt	scalar	*Visual	NONE	NONE		
Appearance	scalar	*Visual	NORML	NORML		
Odor	scalar	*Visual	NORML	NORML		
Emulsified Water	scalar	*Visual	>.2	NEG		
Free Water	scalar	*Visual		NEG		
FLUID PROPERT	IES	method	limit/base	current	history1	history2

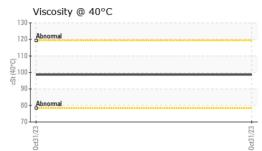
Visc @ 40°C

cSt

ASTM D445

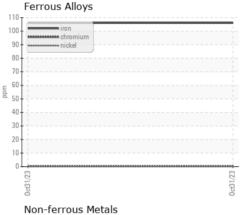


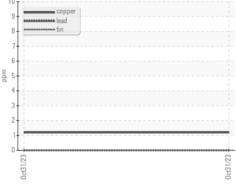
OIL ANALYSIS REPORT

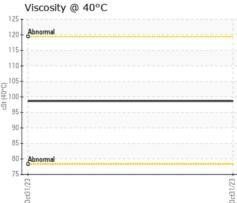




GRAPHS











Laboratory Sample No. Lab Number Unique Number : 10724376

: WCMFC02019 : 05996016 Test Package : FLEET

: WearCheck USA - 501 Madison Ave., Cary, NC 27513 Received : 01 Nov 2023 Diagnosed : 03 Nov 2023 Diagnostician : Don Baldridge

LTI/MILKY WAY - MOUNT VERNON 3814 OLD HWY 99 S RD

MOUNT VERNON, WA US 98273

Contact: JOHN VAN WINGERDEN

jvw@lynden.com T: (360)354-2101 F: (360)354-3571

To discuss this sample report, contact Customer Service at 1-800-237-1369. * - Denotes test methods that are outside of the ISO 17025 scope of accreditation.

Statements of conformity to specifications are based on the simple acceptance decision rule (JCGM 106:2012)