

OIL ANALYSIS REPORT

Sample Rating Trend



[BOSTON] ALSTOM R018 Component

Gearbox Fluic TOTAL CARTER SH 220 (3 GAL)

Recommendation

Resample at the next service interval to monitor.

Wear

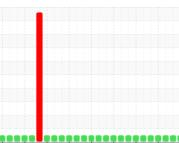
All component wear rates are normal.

Contamination

There is no indication of any contamination in the oil.

Fluid Condition

The AN level is acceptable for this fluid. The condition of the oil is suitable for further service.





SAMPLE INFORM	IATION	method	limit/base	current	history1	history2
Sample Number		Client Info		WC0798891	WC0781633	WC0667741
Sample Date		Client Info		11 Nov 2023	13 May 2023	12 Nov 2022
Machine Age	hrs	Client Info		0	0	0
Oil Age	hrs	Client Info		0	0	0
Oil Changed		Client Info		N/A	N/A	N/A
Sample Status				NORMAL	NORMAL	NORMAL
WEAR METALS		method	limit/base	current	history1	history2
Iron	ppm	ASTM D5185m	>200	161	151	147
Chromium	ppm	ASTM D5185m	>10	<1	<1	<1
Nickel	ppm	ASTM D5185m	>10	<1	<1	0
Titanium	ppm	ASTM D5185m		<1	<1	<1
Silver	ppm	ASTM D5185m		0	0	2
Aluminum	ppm	ASTM D5185m	>25	5	2	3
Lead	ppm	ASTM D5185m	>50	5	5	5
Copper	ppm	ASTM D5185m	>200	90	69	75
Tin	ppm	ASTM D5185m	>10	1	<1	<1
Vanadium	ppm	ASTM D5185m		0	0	0
Cadmium	ppm	ASTM D5185m		<1	<1	<1
ADDITIVES		method	limit/base	current	history1	history2
Boron	ppm	ASTM D5185m		0	0	2
Barium	ppm	ASTM D5185m		0	0	0
Molybdenum	ppm	ASTM D5185m		0	<1	<1
Manganese	ppm	ASTM D5185m		2	2	2
Magnesium	ppm	ASTM D5185m		2	2	2
Calcium	ppm	ASTM D5185m		7	8	8
Phosphorus	ppm	ASTM D5185m		381	323	315
Zinc	ppm	ASTM D5185m		189	148	142
Sulfur	ppm	ASTM D5185m		2841	3075	3416
CONTAMINANTS	;	method	limit/base	current	history1	history2
Silicon	ppm	ASTM D5185m	>50	22	16	15
Sodium	ppm	ASTM D5185m		19	31	31
Potassium	ppm	ASTM D5185m	>20	<1	2	2
FLUID DEGRADA	ATION	method	limit/base	current	history1	history2
Acid Number (AN)	mg KOH/g	ASTM D8045		0.41	0.45	0.42
VISUAL		method	limit/base	current	history1	history2
White Metal	scalar	*Visual	NONE	NONE	LIGHT	NONE
Yellow Metal	scalar	*Visual	NONE	NONE	NONE	NONE
Precipitate	scalar	*Visual	NONE	NONE	NONE	NONE
Silt	scalar	*Visual	NONE	NONE	NONE	NONE
Debris	scalar	*Visual	NONE	NONE	NONE	NONE
Sand/Dirt	scalar	*Visual	NONE	NONE	NONE	NONE
Appearance	scalar	*Visual	NORML	NORML	NORML	NORML
Odor	scalar	*Visual	NORML	NORML	NORML	NORML
Emulsified Water	scalar	*Visual	>0.2	NEG	NEG	NEG
Free Water	scalar	*Visual		NEG	NEG	NEG
			0		MICHAEL DOD	

Contact/Location: MICHAEL PORTER - AMTRAK



OIL ANALYSIS REPORT

226

no image

no image

Lead (ppm)

Ab 50

> Aug1 eb1

227

no image

no image

Aug10/15

Feb8/1

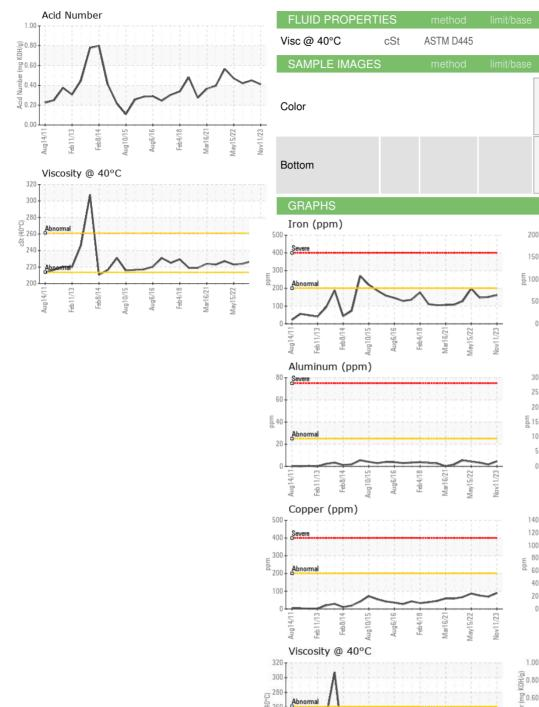
Chromium (ppm)

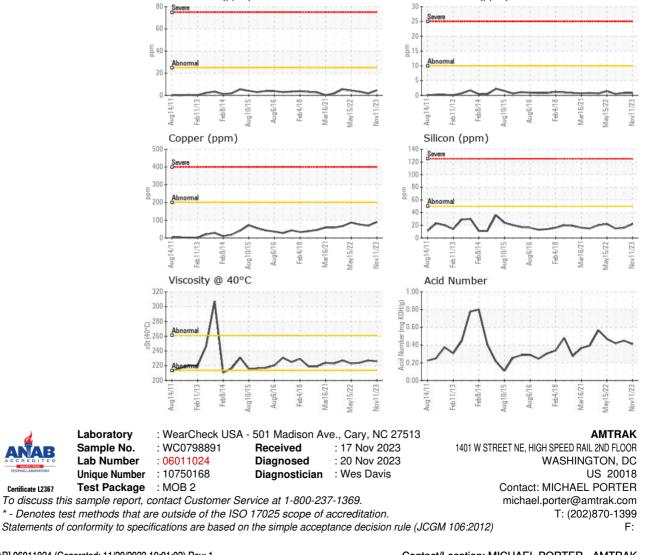
Aug6/1(eb4/18 224

no image

no image

Mar16/2





Certificate L2367

Contact/Location: MICHAEL PORTER - AMTRAK