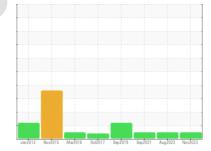


PUMPOUT

## **OIL ANALYSIS REPORT**

Sample Rating Trend







Component Refrigeration Compressor Fluid USPI 1009-68 SC (--- GAL)

#### DIAGNOSIS

#### Recommendation

Resample at the next service interval to monitor.

#### Wear

All component wear rates are normal.

#### Contamination

There is no indication of any contamination in the oil. The amount and size of particulates present in the system are acceptable.

### Fluid Condition

The AN level is acceptable for this fluid. The condition of the oil is suitable for further service.

SAMPLE INFORM		method	limit/base	current	history1	history2
Sample Number		Client Info		USP0003586	USP249558	USP222746
Sample Date	bre	Client Info Client Info		14 Nov 2023	26 Aug 2023	05 Sep 2021
Machine Age Oil Age	hrs hrs	Client Info		0	0	0
Oil Changed	1115	Client Info		U N/A	0 N/A	0 N/A
•		Client Inio			NORMAL	N/A NORMAL
Sample Status				NORMAL		
WEAR METALS		method	limit/base	current	history1	history2
Iron	ppm	ASTM D5185m	>8	3	3	0
Chromium	ppm	ASTM D5185m	>2	<1	0	0
Nickel	ppm	ASTM D5185m		0	0	0
Titanium	ppm	ASTM D5185m		<1	0	0
Silver	ppm	ASTM D5185m	>2	0	0	<1
Aluminum	ppm	ASTM D5185m	>3	0	<1	0
Lead	ppm	ASTM D5185m	>2	0	0	0
Copper	ppm	ASTM D5185m	>8	<1	0	0
Tin	ppm	ASTM D5185m	>4	0	0	0
Antimony	ppm	ASTM D5185m				0
Vanadium	ppm	ASTM D5185m		0	0	0
Cadmium	ppm	ASTM D5185m		<1	0	0
ADDITIVES		method	limit/base	current	history1	history2
Boron	ppm	ASTM D5185m		0	0	0
Barium	ppm	ASTM D5185m		0	0	0
Molybdenum	ppm	ASTM D5185m		<1	0	0
Manganese	ppm	ASTM D5185m		0	0	0
Magnesium	ppm	ASTM D5185m		<1	0	0
Calcium	ppm	ASTM D5185m		0	0	0
Phosphorus	ppm	ASTM D5185m		<1	0	0
Zinc	ppm	ASTM D5185m		0	0	0
Sulfur	ppm	ASTM D5185m	50	0	0	0
					-	-
CONTAMINANTS		method	limit/base	current	history1	history2
Silicon	ppm	ASTM D5185m	>15	<1	0	0
Sodium	ppm	ASTM D5185m	00	0	0	0
Potassium	ppm	ASTM D5185m		1	0	0
Water	%	ASTM D6304		0.002	0.002	0.003
ppm Water	ppm	ASTM D6304	>100	25	15.9	33.0
FLUID CLEANLIN	IESS	method	limit/base	current	history1	history2
Particles >4µm		ASTM D7647	>10000	375	627	651
Particles >6µm		ASTM D7647	>2500	95	118	150
Particles >14µm		ASTM D7647	>320	10	25	10
Particles >21µm		ASTM D7647		2	7	2
Particles >38µm		ASTM D7647	>20	0	0	0
Particles >71µm		ASTM D7647	>4	0	0	0
Oil Cleanliness		ISO 4406 (c)	>20/18/15	16/14/10	16/14/12	17/14/10
FLUID DEGRADA	TION	method	limit/base	current	history1	history2
Acid Number (AN)	mg KOH/g	ASTM D974	0.005	0.015	0.015	0.014
9.01.32) Bov: 1				Contact/Locatio	n' STEVE TIGG	

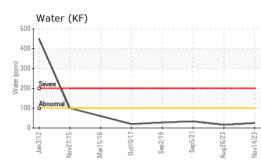
Report Id: IBPCOL01 [WUSCAR] 06014077 (Generated: 11/24/2023 09:01:32) Rev: 1

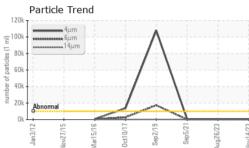
Contact/Location: STEVE TIGGES - IBPCOL01

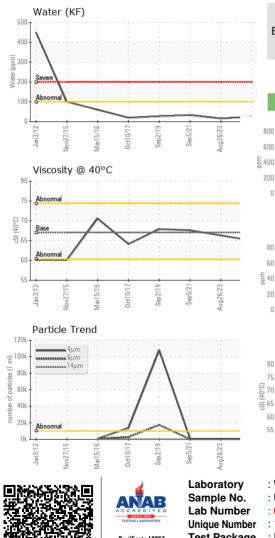
Page 1 of 2



# **OIL ANALYSIS REPORT**

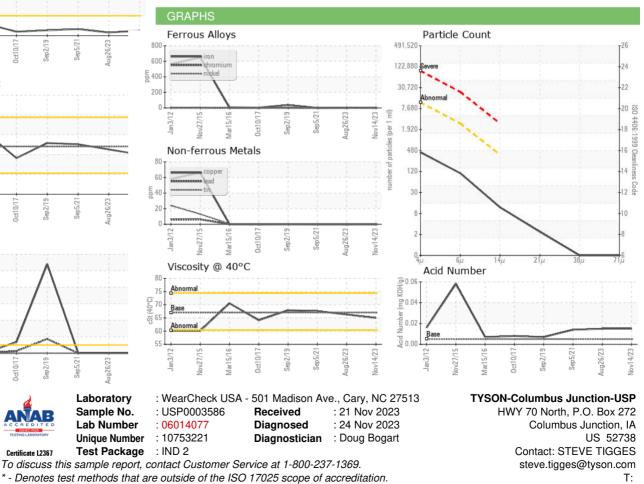






NONE NONE \*Visual NONE NONE White Metal scalar NONE NONE NONE NONE Yellow Metal scalar \*Visual Precipitate scalar \*Visual NONE NONE NONE NONE Silt scalar \*Visual NONE NONE NONE NONE NONE NONE Debris \*Visual NONE NONE scalar NONE Sand/Dirt scalar \*Visual NONE NONE NONE NORML Appearance NORML NORML NORML scalar \*Visua Odor NORML NORML NORML NORML scalar \*Visual \*Visual **Emulsified Water** scalar >0.01 NEG NEG NEG Free Water scalar \*Visual NEG NEG NEG FLUID PROPERTIES 66.3 Visc @ 40°C cSt ASTM D445 67 65.0 67.6 SAMPLE IMAGES Color

Bottom



Statements of conformity to specifications are based on the simple acceptance decision rule (JCGM 106:2012)

Contact/Location: STEVE TIGGES - IBPCOL01

F: (319)753-6235