

OIL ANALYSIS REPORT

Sample Rating Trend

NORMAL

RECIP 7 (S/N 65178) Component

Reciprocating Compressor USPI 1009-68 SC (--- GAL)

Recommendation

Resample at the next service interval to monitor.

Wear

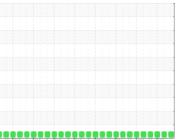
All component wear rates are normal.

Contamination

There is no indication of any contamination in the component. The amount and size of particulates present in the system is acceptable.

Fluid Condition

The AN level is acceptable for this fluid. The condition of the oil is suitable for further service.



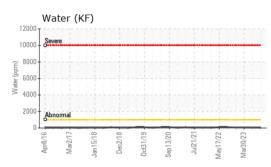


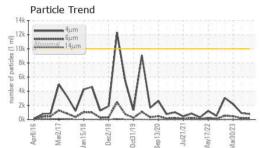
1/2016 Mar2017 Jan2018 Dec2018 Oct2019 Seo2020 Jui/071 Mar2027 Mar2023

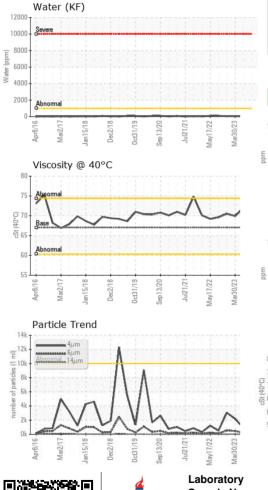
SAMPLE INFORM	NATION	method	limit/base	current	history1	history2
Sample Number		Client Info		USP0003519	USP05895049	USP249541
Sample Date		Client Info		23 Nov 2023	10 Jul 2023	30 Mar 2023
Machine Age	hrs	Client Info		0	0	0
Oil Age	hrs	Client Info		0	0	0
Oil Changed		Client Info		N/A	N/A	N/A
Sample Status				NORMAL	NORMAL	NORMAL
WEAR METALS		method	limit/base	current	history1	history2
Iron	ppm	ASTM D5185m	>50	0	0	0
Chromium	ppm	ASTM D5185m	>10	<1	0	0
Nickel	ppm	ASTM D5185m		<1	0	0
Titanium	ppm	ASTM D5185m		<1	0	0
Silver	ppm	ASTM D5185m		0	0	0
Aluminum	ppm	ASTM D5185m	>25	2	<1	0
Lead	ppm	ASTM D5185m	>25	0	<1	0
Copper	ppm	ASTM D5185m	>50	<1	0	0
Tin	ppm	ASTM D5185m	>15	0	0	0
Vanadium	ppm	ASTM D5185m	210	0	0	0
Cadmium	ppm	ASTM D5185m		۰ <1	0	0
ADDITIVES	lele	method	limit/base	current	history1	history2
Boron	ppm	ASTM D5185m	mmbddoc	0	0	0
Barium	ppm	ASTM D5185m		0	0	0
Molybdenum		ASTM D5185m		۰ <1	0	0
,	ppm	ASTM D5185m		0	0	0
Manganese	ppm	ASTM D5185m		-	0	
Magnesium	ppm			0		<1
Calcium	ppm	ASTM D5185m		<1 0	0	0
Phosphorus	ppm	ASTM D5185m		-	0	0
Zinc	ppm	ASTM D5185m	50	0	0	0
Sulfur	ppm	ASTM D5185m	50	0	0	12
CONTAMINANTS		method	limit/base	current	history1	history2
Silicon	ppm	ASTM D5185m	>25	<1	0	1
Sodium	ppm	ASTM D5185m		0	0	0
Potassium	ppm	ASTM D5185m	>20	<1	<1	0
Water	%	ASTM D6304		0.003	0.004	0.005
ppm Water	ppm	ASTM D6304	>1000	35	41.4	53.4
FLUID CLEANLIN	IESS	method	limit/base	current	history1	history2
Particles >4µm		ASTM D7647	>10000	756	912	2194
Particles >6µm		ASTM D7647	>2500	179	191	465
Particles >14µm		ASTM D7647	>320	15	7	26
Particles >21µm		ASTM D7647	>80	4	1	5
Particles >38µm		ASTM D7647	>20	1	0	1
Particles >71µm		ASTM D7647	>4	0	0	0
Oil Cleanliness		ISO 4406 (c)	>20/18/15	17/15/11	17/15/10	18/16/12
FLUID DEGRADA	TION	method	limit/base	current	history1	history2
Acid Number (AN)	mg KOH/g	ASTM D8045	0.005	0.013	0.016	0.015



OIL ANALYSIS REPORT

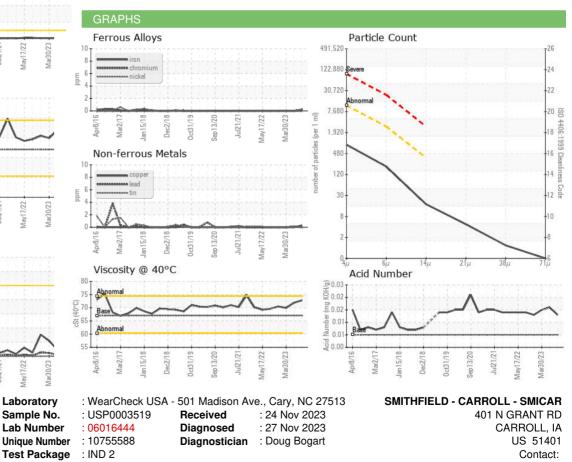






VISUAL					la la tamur d	la la tarre 10
VISUAL		method	limit/base	current	history1	history2
White Metal	scalar	*Visual	NONE	NONE	NONE	NONE
Yellow Metal	scalar	*Visual	NONE	NONE	NONE	NONE
Precipitate	scalar	*Visual	NONE	NONE	NONE	NONE
Silt	scalar	*Visual	NONE	NONE	NONE	NONE
Debris	scalar	*Visual	NONE	NONE	NONE	NONE
Sand/Dirt	scalar	*Visual	NONE	NONE	NONE	NONE
Appearance	scalar	*Visual	NORML	NORML	NORML	NORML
Odor	scalar	*Visual	NORML	NORML	NORML	NORML
Emulsified Water	scalar	*Visual	>0.1	NEG	NEG	NEG
Free Water	scalar	*Visual		NEG	NEG	NEG
FLUID PROPERT	IES	method	limit/base	current	history1	history2
					J	,
Visc @ 40°C	cSt	ASTM D445	67	72.8	71.9	69.9
Visc @ 40°C SAMPLE IMAGES		ASTM D445 method	67 limit/base	72.8 current	71.9 history1	69.9 history2
-						





To discuss this sample report, contact Customer Service at 1-800-237-1369.

* - Denotes test methods that are outside of the ISO 17025 scope of accreditation.

Statements of conformity to specifications are based on the simple acceptance decision rule (JCGM 106:2012)

Certificate L2367

Contact/Location: ? ? - SMICARIA

Т:

F: