

## **OIL ANALYSIS REPORT**

Sample Rating Trend



## Area MAChine Id M-311 Component Gearbox Fluid MOBIL SHC 630 (4 GAL)

#### DIAGNOSIS

#### Recommendation

Resample at the next service interval to monitor.

#### Wear

All component wear rates are normal.

#### Contamination

There is a moderate amount of silt (particulates < 6 microns in size) present in the oil.

### Fluid Condition

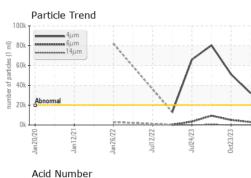
The AN level is acceptable for this fluid. The condition of the oil is suitable for further service.

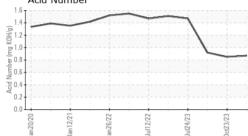
		Jan2020	Jan2021 Jan2022	Jul2022 Jul2023 (	0ct2023		
SAMPLE INFORM	IATION	method	limit/base	current	history1	history2	
Sample Number		Client Info		WC0871619	WC0871615	WC0854669	
Sample Date		Client Info		05 Dec 2023	23 Oct 2023	06 Sep 2023	
Machine Age	mths	Client Info		0	0	0	
Oil Age	mths	Client Info		0	2	1	
Oil Changed		Client Info		N/A	Not Changd	Not Changd	
Sample Status				NORMAL	NORMAL	NORMAL	
CONTAMINATION	۷	method	limit/base	current	history1	history2	
Water		WC Method	>0.2	NEG	NEG	NEG	
WEAR METALS		method	limit/base	current	history1	history2	
Iron	ppm	ASTM D5185m	>200	7	5	14	
Chromium	ppm	ASTM D5185m	>15	0	0	0	
Nickel	ppm	ASTM D5185m	>15	<1	<1	<1	
Titanium	ppm	ASTM D5185m		0	0	0	
Silver	ppm	ASTM D5185m		0	0	0	
Aluminum	ppm	ASTM D5185m	>25	<1	0	1	
Lead	ppm	ASTM D5185m	>100	0	0	<1	
Copper	ppm	ASTM D5185m	>200	<1	0	<1	
Tin	ppm	ASTM D5185m	>25	0	0	<1	
Vanadium	ppm	ASTM D5185m		0	0	0	
Cadmium	ppm	ASTM D5185m		0	0	0	
ADDITIVES		method	limit/base	current	history1	history2	
Boron	ppm	ASTM D5185m		0	0	0	
Barium	ppm	ASTM D5185m		0	0	0	
Molybdenum	ppm	ASTM D5185m		0	0	0	
Manganese	ppm	ASTM D5185m		<1	<1	<1	
Magnesium	ppm	ASTM D5185m		<1	4	<1	
Calcium	ppm	ASTM D5185m		6	1	2	
Phosphorus	ppm	ASTM D5185m		437	463	474	
Zinc	ppm	ASTM D5185m		4	9	20	
Sulfur	ppm	ASTM D5185m		703	914	1254	
CONTAMINANTS		method	limit/base	current	history1	history2	
Silicon	ppm	ASTM D5185m	>50	21	18	20	
Sodium	ppm	ASTM D5185m		1	0	0	
Potassium	ppm	ASTM D5185m	>20	1	0	0	
FLUID CLEANLIN	ESS	method	limit/base	current	history1	history2	
Particles >4µm		ASTM D7647	>20000	31981	51127	80418	
Particles >6µm		ASTM D7647	>5000	2927	5004	9365	
Particles >14µm		ASTM D7647	>640	96	69	437	
Particles >21µm		ASTM D7647	>160	21	11	89	
Particles >38µm		ASTM D7647	>40	0	0	1	
Particles >71µm		ASTM D7647	>10	0	0	0	
Oil Cleanliness		ISO 4406 (c)	>21/19/16	22/19/14	23/20/13	24/20/16	
FLUID DEGRADA	TION	method	limit/base	current	history1	history2	
Acid Number (AN)	mg KOH/g	ASTM D8045		0.87	0.85	0.92	
· /				Submitted By: GAVIN KRUEGER			

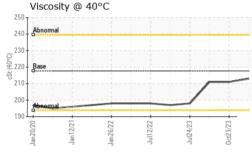
Submitted By: GAVIN KRUEGER




# **OIL ANALYSIS REPORT**



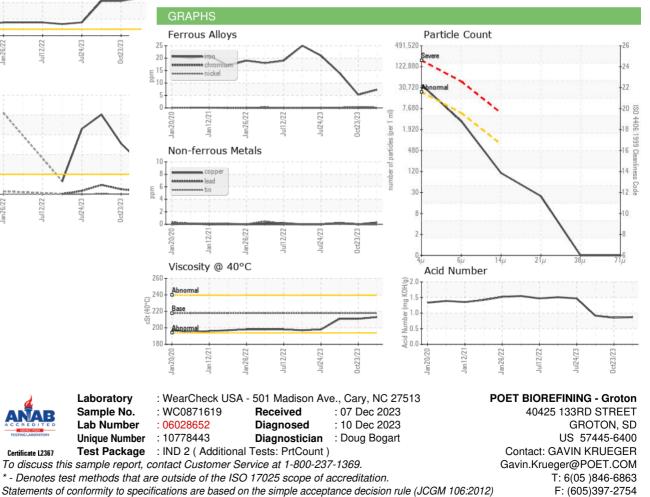






VISUAL		method	limit/base	current	history1	history2
White Metal	scalar	*Visual	NONE	NONE	NONE	NONE
Yellow Metal	scalar	*Visual	NONE	NONE	NONE	NONE
Precipitate	scalar	*Visual	NONE	NONE	NONE	NONE
Silt	scalar	*Visual	NONE	NONE	NONE	NONE
Debris	scalar	*Visual	NONE	NONE	NONE	NONE
Sand/Dirt	scalar	*Visual	NONE	NONE	NONE	NONE
Appearance	scalar	*Visual	NORML	NORML	NORML	NORML
Odor	scalar	*Visual	NORML	NORML	NORML	NORML
Emulsified Water	scalar	*Visual	>0.2	NEG	NEG	NEG
Free Water	scalar	*Visual		NEG	NEG	NEG
FLUID PROPERTIES		method	limit/base	current	history1	history2
Visc @ 40°C	cSt	ASTM D445	217.7	213	211	211
SAMPLE IMAGES metho		method	limit/base	current	history1	history2
Color				•		
Bottom						

Bottom



Submitted By: GAVIN KRUEGER

Page 2 of 2