

# **OIL ANALYSIS REPORT**

# WCLSNC Machine Id QC230801HY

Component Hydraulic System

JOHN DEERE HY-GARD HYD/TRANS (--- GAL)

## DIAGNOSIS

### Recommendation

We recommend you service the filters on this component. Resample at the next service interval to monitor.

# Wear

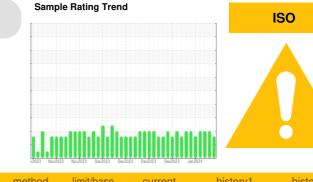
All component wear rates are normal.

## Contamination

There is a high amount of particulates present in the oil.

#### Fluid Condition

The AN level is acceptable for this fluid. The condition of the oil is suitable for further service.



SAMPLE INFORM	<b>NATION</b>	method	limit/base	current	history1	history2
Sample Number		Client Info		WC0895294	WC0895293	WC0895292
Sample Date		Client Info		10 Jan 2024	09 Jan 2024	08 Jan 2024
Machine Age	hrs	Client Info		0	0	0
Oil Age	hrs	Client Info		0	0	0
Oil Changed		Client Info		N/A	N/A	N/A
Sample Status				ABNORMAL	ABNORMAL	ABNORMAL
WEAR METALS		method	limit/base	current	history1	history2
PQ		ASTM D8184	>47	27	40	46
Iron	ppm	ASTM D5185m	>78	53	65	79
Chromium	ppm	ASTM D5185m	>2	<1	<1	1
Nickel	ppm	ASTM D5185m	>3	<1	<1	2
Titanium	ppm	ASTM D5185m	>2	0	0	<1
Silver	ppm	ASTM D5185m	>2	0	0	0
Aluminum	ppm	ASTM D5185m	>5	2	2	2
Lead	ppm	ASTM D5185m	>11	8	8	10
Copper	ppm	ASTM D5185m	>84	68	74	86
Tin	ppm	ASTM D5185m	>4	2	2	3
Vanadium	ppm	ASTM D5185m		0	0	0
Cadmium	ppm	ASTM D5185m		0	0	<1
ADDITIVES		method	limit/base	current	history1	history2
Boron	nnm	ASTM D5185m	6	87	88	102
Barium	ppm ppm	ASTM D5185m		0	<1	0
Molybdenum	ppm	ASTM D5185m	0	0	0	<1
Manganese	ppm	ASTM D5185m	0	17	19	22
Magnesium	ppm	ASTM D5185m	145	23	22	23
Calcium	ppm	ASTM D5185m	3570	3353	3231	3751
Phosphorus	ppm	ASTM D5185m	1290	1178	1000	1167
Zinc	ppm	ASTM D5185m	1640	1396	1344	1457
Sulfur	ppm	ASTM D5185m	1040	3219	2869	3856
			11 1. 11			
CONTAMINANTS	5	method	limit/base	current	history1	history2
Silicon	ppm	ASTM D5185m	>11	9	8	10
Sodium	ppm	ASTM D5185m		17	18	16
Potassium	ppm	ASTM D5185m	>20	<1	0	2
Water	%	ASTM D6304		0.060	0.062	0.060
ppm Water	ppm	ASTM D6304	>1669	608	628	604
FLUID CLEANLIN	IESS	method	limit/base	current	history1	history2
Particles >4µm		ASTM D7647	>5000	<b>182703</b>	<b>4</b> 297831	▲ 323922
Particles >6µm		ASTM D7647	>1300	<u> </u>	175623	▲ 183241
Particles >14µm		ASTM D7647	>160	<u> </u>	<u> </u>	<u> </u>
Particles >21µm		ASTM D7647	>40	10	<b>1</b> 31	<b>9</b> 2
Particles >38µm		ASTM D7647	>10	0	1	2
Particles >71µm		ASTM D7647	>3	0	1	0
Oil Cleanliness		ISO 4406 (c)	>19/17/14	<b>25/24/16</b>	▲ 25/25/19	▲ 26/25/19
FLUID DEGRADA	TION	method	limit/base	current	history1	history2
Acid Number (AN)	mg KOH/g	ASTM D8045	1.8	0.83	0.92	0.86
				0.00	0.02	Outout D

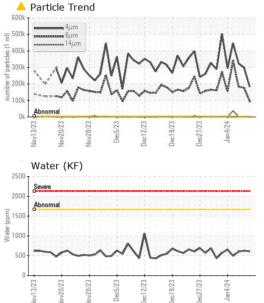
Report Id: WEACARQA [WUSCAR] 06056640 (Generated: 01/16/2024 12:10:38) Rev: 1

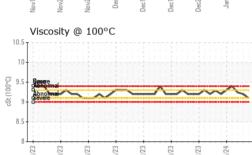


# **OIL ANALYSIS REPORT**

Color

Bottom





VISUAL		method	limit/base	current	history1	history2
White Metal	scalar	*Visual	NONE	NONE	NONE	NONE
Yellow Metal	scalar	*Visual	NONE	NONE	NONE	NONE
Precipitate	scalar	*Visual	NONE	NONE	NONE	NONE
Silt	scalar	*Visual	NONE	MODER	MODER	MODER
Debris	scalar	*Visual	NONE	NONE	NONE	NONE
Sand/Dirt	scalar	*Visual	NONE	NONE	NONE	NONE
Appearance	scalar	*Visual	NORML	NORML	NORML	NORML
Odor	scalar	*Visual	NORML	NORML	NORML	NORML
Emulsified Water	scalar	*Visual	>0.1669	NEG	NEG	NEG
Free Water	scalar	*Visual		NEG	NEG	NEG
FLUID PROPERTIES		method	limit/base	current	history1	history2
Visc @ 40°C	cSt	ASTM D445	57.0	65.8	62.9	62.37
Visc @ 100°C	cSt	ASTM D445	9.4	9.1	9.2	9.24
Viscosity Index (VI)	Scale	ASTM D2270	147	114	124	126
SAMPLE IMAGES		method	limit/base	current	history1	history2



