

OIL ANALYSIS REPORT

Sample Rating Trend







	,		Mar2022	Jul2022	Dec2022 May2023	Aug2023	
	SAMPLE INFORMA	TION	method	limit/base	current	history1	history2
	Sample Number		Client Info		WC0773915	WC0685148	WC0685150
rvice interval to monitor.	Sample Date		Client Info		05 Aug 2023	07 May 2023	15 Dec 2022
	Machine Age	nrs	Client Info		0	0	0
are normal.	Oil Age	nrs	Client Info		0	0	0
	Oil Changed		Client Info		N/A	N/A	N/A
ny contamination in the	Sample Status				NORMAL	NORMAL	ABNORMAL
of particulates present in e.	CONTAMINATION		method	limit/base	current	history1	history2
	Water		WC Method	>0.05	NEG	NEG	NEG
le for this fluid. The able for further service.	WEAR METALS		method	limit/base	current	history1	history2
	lron p	opm	ASTM D5185m	>20	4	4	4
	Chromium p	opm	ASTM D5185m	>20	0	0	0
	Nickel	opm	ASTM D5185m	>20	0	0	0
	Titanium p	opm	ASTM D5185m		<1	0	0
	Silver	opm	ASTM D5185m		0	0	0
	Aluminum p	opm	ASTM D5185m	>20	2	0	0
	Lead p	opm	ASTM D5185m	>20	0	0	0
	Copper p	opm	ASTM D5185m	>20	2	1	2
	Tin p	opm	ASTM D5185m	>20	<1	<1	<1
	Vanadium p	opm	ASTM D5185m		0	0	0
	Cadmium p	opm	ASTM D5185m		0	0	0
	ADDITIVES		method	limit/base	current	history1	history2
	Boron p	opm	ASTM D5185m	0	0	0	0
	Barium p	opm	ASTM D5185m	0	0	0	0
	Molybdenum p	opm	ASTM D5185m	0	<1	0	0
	Manganese p	opm	ASTM D5185m	0	0	0	0
	Magnesium p	opm	ASTM D5185m	0	0	<1	<1
	Calcium p	opm	ASTM D5185m	50	0	<1	17
	Phosphorus p	opm	ASTM D5185m	330	275	252	257
	Zinc p	opm	ASTM D5185m	430	134	128	131
	Sulfur ß	opm	ASTM D5185m	760	475	524	536
	CONTAMINANTS		method	limit/base	current	history1	history2
	Silicon	opm	ASTM D5185m	>15	4	7	7
	Sodium p	opm	ASTM D5185m		0	0	0
	Potassium p	opm	ASTM D5185m	>20	1	1	<1
	FLUID CLEANLINE	SS	method	limit/base	current	history1	history2
	Particles >4µm		ASTM D7647		163	114	
	Particles >6µm		ASTM D7647		44	33	
	Particles >14µm		ASTM D7647		7	4	
	Particles >21µm		ASTM D7647		4	1	
	Particles >38µm		ASTM D7647		0	0	
	Particles >71µm		ASTM D7647	>3	0	0	
	Oil Cleanliness		ISO 4406 (c)	>18/16/14	15/13/10	14/12/9	
	FLUID DEGRADAT	ION	method	limit/base	current	history1	history2

Acid Number (AN) mg KOH/g ASTM D8045 0.70

0.38 Contact/Location: Service Manager - LEXDIC

0.35

Machine Id 550 VT Component

Recommendation

Resample at the next se

Wear

All component wear rate

Contamination

There is no indication of oil. The amount and size the system are acceptab

Fluid Condition

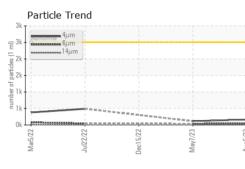
The AN level is acceptat condition of the oil is suit

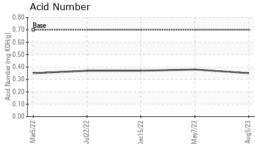
Page 1 of 2

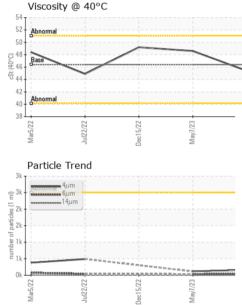
0.37




OIL ANALYSIS REPORT



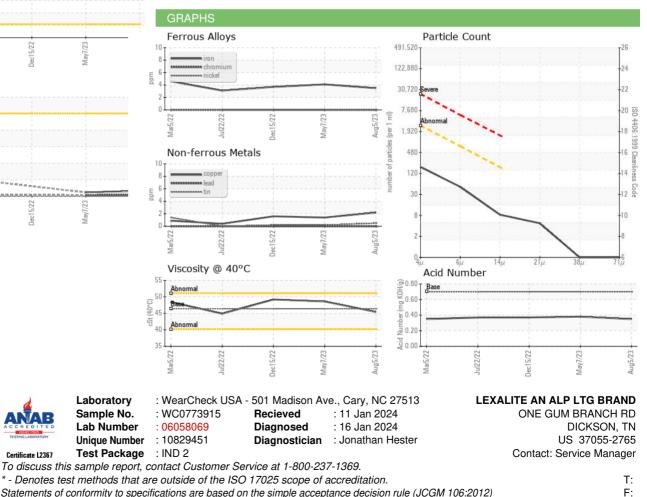




VISUAL		method	limit/base	current	history1	history2
White Metal	scalar	*Visual	NONE	NONE	NONE	NONE
Yellow Metal	scalar	*Visual	NONE	NONE	NONE	NONE
Precipitate	scalar	*Visual	NONE	NONE	NONE	NONE
Silt	scalar	*Visual	NONE	NONE	NONE	NONE
Debris	scalar	*Visual	NONE	NONE	NONE	🔺 MODER
Sand/Dirt	scalar	*Visual	NONE	NONE	NONE	NONE
Appearance	scalar	*Visual	NORML	NORML	NORML	NORML
Odor	scalar	*Visual	NORML	NORML	NORML	NORML
Emulsified Water	scalar	*Visual	>0.05	NEG	NEG	NEG
Free Water	scalar	*Visual		NEG	NEG	NEG
FLUID PROPERT	IES	method	limit/base	current	history1	history2
Visc @ 40°C	cSt	ASTM D445	46.4	45.4	48.6	49.2
SAMPLE IMAGES	6	method	limit/base	current	history1	history2
Color						



Bottom



Statements of conformity to specifications are based on the simple acceptance decision rule (JCGM 106:2012)

JØ.

Contact/Location: Service Manager - LEXDIC