

OIL ANALYSIS REPORT

Sample Rating Trend

NORMAL

FES TYSNRH B103 (S/N AB10652V) Component

Refrigeration Compressor

USPI 1009-68 SC (--- GAL)

Recommendation

Resample at the next service interval to monitor.

Wear

All component wear rates are normal.

Contamination

There is no indication of any contamination in the component. The amount and size of particulates present in the system is acceptable.

Fluid Condition

The AN level is acceptable for this fluid. The condition of the oil is suitable for further service.

		11																			
															-						
100		22		11											1						
							11														
				ТΪ	111		ė.				T		11		τ.		1	1	1		
		ч.									 ι.		д,						Ι.		
2012	- 1	eh2	114	Dec.		Sen		7	- 7	inr	ьT			'n -		Det	1		64		

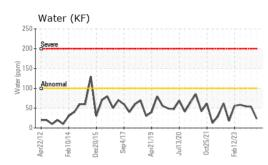


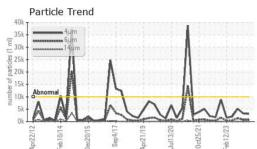
SAMPLE INFORM	IATION	method	limit/base	current	history1	history2		
Sample Number		Client Info		USP0004979	USP0001207	USP255378		
Sample Date		Client Info		15 Jan 2024	15 Oct 2023	11 Jul 2023		
Machine Age	hrs	Client Info		0	0	0		
Oil Age	hrs	Client Info		0	0	0		
Oil Changed		Client Info		N/A	N/A	N/A		
Sample Status				NORMAL	NORMAL	NORMAL		
WEAR METALS		method	limit/base	current	history1	history2		
Iron	ppm	ASTM D5185m	>8	0	0	0		
Chromium		ASTM D5185m		<1	0	0		
Nickel	ppm	ASTM D5185m	>2	<1	<1	0		
Titanium	ppm	ASTM D5185m		0	0	0		
Silver	ppm		>2	-	0	0		
	ppm	ASTM D5185m		0				
Aluminum	ppm	ASTM D5185m		0	0	0		
Lead	ppm	ASTM D5185m	>2	0	<1	0		
Copper	ppm	ASTM D5185m		0	0	0		
Tin	ppm	ASTM D5185m	>4	0	0	0		
Vanadium	ppm	ASTM D5185m		0	0	<1		
Cadmium	ppm	ASTM D5185m		0	0	0		
ADDITIVES		method	limit/base	current	history1	history2		
Boron	ppm	ASTM D5185m		0	0	0		
Barium	ppm	ASTM D5185m		0	0	0		
Molybdenum	ppm	ASTM D5185m		0	0	0		
Manganese	ppm	ASTM D5185m		0	0	0		
Magnesium	ppm	ASTM D5185m		0	0	<1		
Calcium	ppm	ASTM D5185m		0	0	0		
Phosphorus	ppm	ASTM D5185m		0	0	1		
Zinc	ppm	ASTM D5185m		0	<1	0		
Sulfur	ppm	ASTM D5185m	50	0	0	23		
CONTAMINANTS		method	limit/base	current	history1	history2		
Silicon	ppm	ASTM D5185m	>15	3	2	2		
Sodium	ppm	ASTM D5185m		0	0	0		
Potassium	ppm	ASTM D5185m	>20	<1	<1	0		
Water	%	ASTM D6304	>0.01	0.002	0.005	0.005		
ppm Water	ppm	ASTM D6304	>100	23	53.6	54.6		
FLUID CLEANLIN	IESS	method	limit/base	current	history1	history2		
Particles >4µm		ASTM D7647	>10000	3081	3287	5128		
Particles >6µm		ASTM D7647	>2500	710	721	1362		
Particles >14µm		ASTM D7647	>320	24	15	18		
Particles >21µm		ASTM D7647	>80	5	3	3		
Particles >38µm		ASTM D7647	>20	0	0	0		
Particles >71µm		ASTM D7647	>4	0	0	0		
Oil Cleanliness		ISO 4406 (c)	>20/18/15	19/17/12	19/17/11	20/18/11		
FLUID DEGRADA	TION	method	limit/base	current	history1	history2		
Acid Number (AN)	mg KOH/g	ASTM D974	0.005	0.014	0.013	0.014		

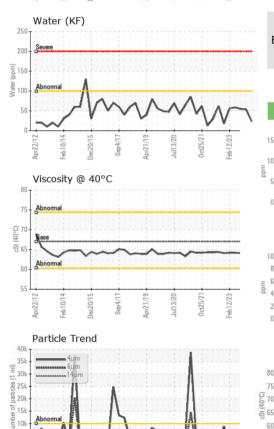
Contact/Location: JOHN MORGAN - TYSNORTX



OIL ANALYSIS REPORT







5

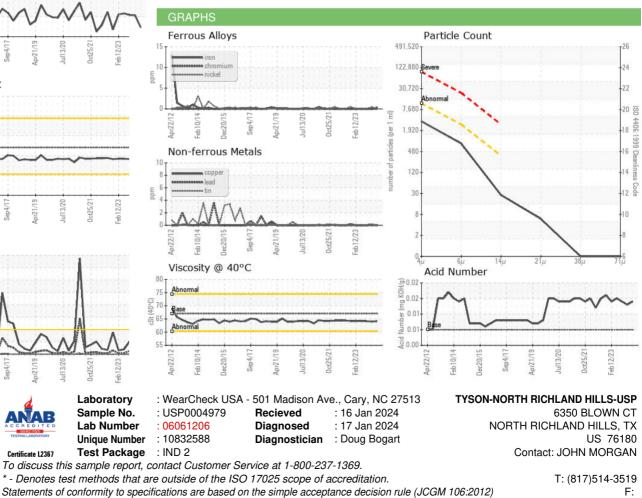
n

16C10

Dec20/

VISUAL		method	limit/base	current	history1	history2
White Metal	scalar	*Visual	NONE	NONE	NONE	NONE
Yellow Metal	scalar	*Visual	NONE	NONE	NONE	NONE
Precipitate	scalar	*Visual	NONE	NONE	NONE	NONE
Silt	scalar	*Visual	NONE	NONE	NONE	NONE
Debris	scalar	*Visual	NONE	LIGHT	LIGHT	NONE
Sand/Dirt	scalar	*Visual	NONE	NONE	NONE	NONE
Appearance	scalar	*Visual	NORML	NORML	NORML	NORML
Odor	scalar	*Visual	NORML	NORML	NORML	NORML
Emulsified Water	scalar	*Visual	>0.01	NEG	NEG	NEG
Free Water	scalar	*Visual		NEG	NEG	NEG
FLUID PROPERT	ΓIES	method	limit/base	current	history1	history2
Visc @ 40°C	cSt	ASTM D445	67	64.1	64.0	64.1
SAMPLE IMAGE	S	method	limit/base	current	history1	history2
Color						
Bottom					(0)	

Bottom



Contact/Location: JOHN MORGAN - TYSNORTX