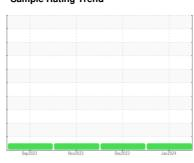


OIL ANALYSIS REPORT

Sample Rating Trend







Machine Id 1705 Component

Diesel Engine

DIESEL ENGINE OIL SAE 15W40 (--- GAL)

DIAGNOSIS

Recommendation

Resample at the next service interval to monitor.

Wear

All component wear rates are normal.

Contamination

There is no indication of any contamination in the oil.

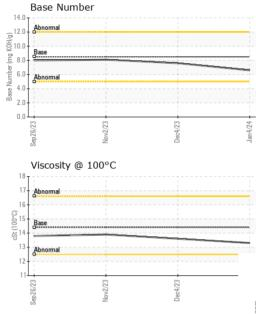
Fluid Condition

The BN result indicates that there is suitable alkalinity remaining in the oil. The condition of the oil is suitable for further service.

Smg*023 New/023 Dec2023 Jan/024						
SAMPLE INFORM	MATION	method	limit/base	current	history1	history2
Sample Number		Client Info		WC0868133	WC0868076	WC0855845
Sample Date		Client Info		04 Jan 2024	04 Dec 2023	02 Nov 2023
Machine Age	mls	Client Info		0	0	0
Oil Age	mls	Client Info		0	0	0
Oil Changed		Client Info		N/A	N/A	N/A
Sample Status				NORMAL	NORMAL	NORMAL
CONTAMINATIO	N	method	limit/base	current	history1	history2
Fuel		WC Method	>5	<1.0	<1.0	<1.0
Water		WC Method	>0.2	NEG	NEG	NEG
Glycol		WC Method		NEG	NEG	NEG
WEAR METALS		method	limit/base	current	history1	history2
Iron	ppm	ASTM D5185m	>100	9	17	10
Chromium	ppm	ASTM D5185m	>20	<1	<1	<1
Nickel	ppm	ASTM D5185m	>4	0	0	0
Titanium	ppm	ASTM D5185m		0	<1	0
Silver	ppm	ASTM D5185m	>3	0	0	0
Aluminum	ppm	ASTM D5185m		1	3	1
Lead	ppm	ASTM D5185m	>40	0	0	0
Copper	ppm	ASTM D5185m		5	24	15
Tin	ppm	ASTM D5185m	>15	0	0	<1
Vanadium	ppm	ASTM D5185m		<1	0	0
Cadmium	ppm	ASTM D5185m		0	0	0
ADDITIVES		method	limit/base		history1	history2
Boron	ppm	ASTM D5185m	250	2	4	2
Barium	ppm	ASTM D5185m	10	0	0	0
Molybdenum	ppm	ASTM D5185m	100	58	85	58
Manganese	ppm	ASTM D5185m		<1	<1	<1
Magnesium	ppm	ASTM D5185m	450	949	1323	954
Calcium	ppm	ASTM D5185m	3000	1078	1469	1059
Phosphorus Zinc	ppm	ASTM D5185m	1150	1006	1211 1692	1032 1286
Sulfur	ppm	ASTM D5185m	1350 4250	1249 3022	3982	2917
CONTAMINANTS		method	limit/base	current	history1	history2
Silicon		ASTM D5185m	>25	5	7	6
Sodium	ppm	ASTM D5185m	>25	2	1	<1
Potassium	ppm	ASTM D5185m	>20	<1	3	<1
INFRA-RED		method	limit/base	current	history1	history2
Soot %	%	*ASTM D7844	>3	0.2	0.3	0.3
Nitration	Abs/cm	*ASTM D7624	>20	8.2	8.3	8.1
Sulfation	Abs/.1mm	*ASTM D7415	>30	22.1	20.4	20.5
FLUID DEGRADA	ATION _	method	limit/base	current	history1	history2
Oxidation	Abs/.1mm	*ASTM D7414	>25	22.7	19.1	18.0
Base Number (BN)	mg KOH/g	ASTM D2896	8.5	6.6	7.6	8.1
()	0 - 0					



OIL ANALYSIS REPORT

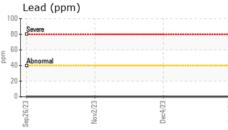


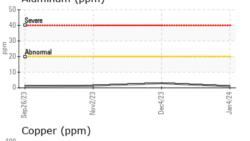
VISUAL		method	limit/base	current	history1	history2
White Metal	scalar	*Visual	NONE	NONE	NONE	NONE
Yellow Metal	scalar	*Visual	NONE	NONE	NONE	NONE
Precipitate	scalar	*Visual	NONE	NONE	NONE	NONE
Silt	scalar	*Visual	NONE	NONE	NONE	NONE
Debris	scalar	*Visual	NONE	NONE	NONE	NONE
Sand/Dirt	scalar	*Visual	NONE	NONE	NONE	NONE
Appearance	scalar	*Visual	NORML	NORML	NORML	NORML
Odor	scalar	*Visual	NORML	NORML	NORML	NORML
Emulsified Water	scalar	*Visual	>0.2	NEG	NEG	NEG
Free Water	scalar	*Visual		NEG	NEG	NEG
FLUID PROPERT	TIES	method	limit/base	current	history1	history2

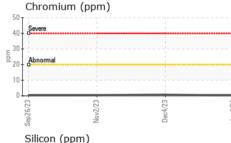
Visc @ 100°C	cSt	ASTM D445	14.4	13.3	13.6	13.9

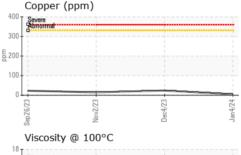
Iron (ppm)			
Severe	į		
Abnormal			
50			
0			
Sep26/23	Nov2/23)ec4/23	Jan4/24
Sep	8	De	P
Aluminum (opm)		
50 T :			

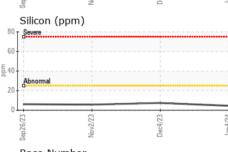
GRAPHS

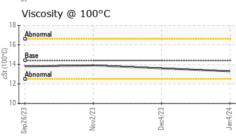


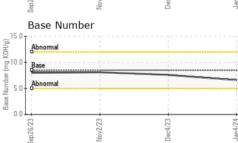














Laboratory Sample No. Lab Number **Unique Number**

: WearCheck USA - 501 Madison Ave., Cary, NC 27513 : WC0868133 : 06062395 : 10833777

Recieved Diagnosed

: 17 Jan 2024 : 18 Jan 2024 Diagnostician : Wes Davis

Test Package : MOB 1 (Additional Tests: TBN)

To discuss this sample report, contact Customer Service at 1-800-237-1369.

* - Denotes test methods that are outside of the ISO 17025 scope of accreditation. Statements of conformity to specifications are based on the simple acceptance decision rule (JCGM 106:2012)

GO DURHAM - RAPT 1903 FAYETTEVILLE ST

DURHAM, NC US 27701

Contact: Robert Iosiniecki Robert.losiniecki@ratpdev.com

T:

F:

Contact/Location: Robert Iosiniecki - GODDUR