

OIL ANALYSIS REPORT

Sample Rating Trend

NORMAL



ATLAS COPCO NEW ATLAS 3 (S/N APF197116) Component

USPI AIR 46 (--- GAL)

Recommendation

Resample at the next service interval to monitor.

Wear

All component wear rates are normal.

Contamination

There is no indication of any contamination in the oil. The amount and size of particulates present in the system are acceptable.

Fluid Condition

The AN level is acceptable for this fluid. The condition of the oil is suitable for further service.

SAMPLE INFORM	IATION	method	limit/base	current	history1	history2
Sample Number		Client Info		USPM30645	USPM26305	USPM21759
Sample Date		Client Info		03 Jan 2024	19 Jan 2023	29 Mar 2022
Machine Age	hrs	Client Info		0	0	0
Oil Age	hrs	Client Info		0	0	0
Oil Changed		Client Info		N/A	N/A	N/A
Sample Status				NORMAL	NORMAL	NORMAL
WEAR METALS		method	limit/base	current	history1	history2
Iron	ppm	ASTM D5185m	>50	0	<1	0
Chromium	ppm	ASTM D5185m	>10	0	0	0
Nickel	ppm	ASTM D5185m		0	0	0
Titanium	ppm	ASTM D5185m		0	0	0
Silver	ppm	ASTM D5185m		0	0	0
Aluminum	ppm	ASTM D5185m	>25	0	0	0
Lead	ppm	ASTM D5185m	>25	0	0	0
Copper	ppm	ASTM D5185m	>50	<1	0	0
Tin	ppm	ASTM D5185m	>15	0	0	0
Antimony	ppm	ASTM D5185m				
Vanadium	ppm	ASTM D5185m		0	0	0
Cadmium	ppm	ASTM D5185m		0	0	0
ADDITIVES	P. P.	method	limit/base	current	history1	history2
Boron	ppm	ASTM D5185m	0	0	0	0
Barium	ppm	ASTM D5185m	0	0	1	0
Molybdenum	ppm	ASTM D5185m	0	0	0	0
Manganese	ppm	ASTM D5185m	Ū	<1	0	0
Magnesium	ppm	ASTM D5185m	0	<1	0	0
Calcium	ppm		0	<1	0	0
Phosphorus	ppm	ASTM D5185m	1	1	2	1
Zinc	ppm	ASTM D5185m	0	6	2	0
Sulfur	ppm	ASTM D5185m	0	0	14	0
			-	-		-
CONTAMINANTS		method	limit/base	current	history1	history2
Silicon	ppm	ASTM D5185m	>25	0	<1	0
Sodium	ppm	ASTM D5185m		0	0	<1
Potassium	ppm	ASTM D5185m	>20	0	0	0
Water	%	ASTM D6304		0.045	0.030	0.035
ppm Water	ppm	ASTM D6304	>2000	452	309.5	356.8
FLUID CLEANLIN	ESS	method	limit/base	current	history1	history2
Particles >4µm		ASTM D7647	>10000	2849	452	561
Particles >6µm		ASTM D7647		801	95	179
Particles >14µm		ASTM D7647	>320	59	9	24
Particles >21µm		ASTM D7647	>80	20	2	4
Particles >38µm		ASTM D7647	>20	0	0	0
		ASTM D7647	>4	0	0	0
Particles >71µm						
Particles >71µm Oil Cleanliness		ISO 4406 (c)	>20/18/15	19/17/13	16/14/10	16/15/12
	TION	ISO 4406 (c) method	>20/18/15 limit/base	19/17/13 current	16/14/10 history1	16/15/12 history2

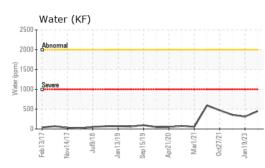
Report Id: IBPPER01 [WUSCAR] 06062766 (Generated: 01/20/2024 01:36:39) Rev: 1

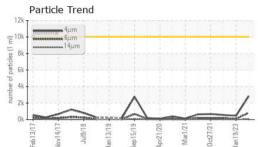
Contact/Location: SCOTT UHL - IBPPER01

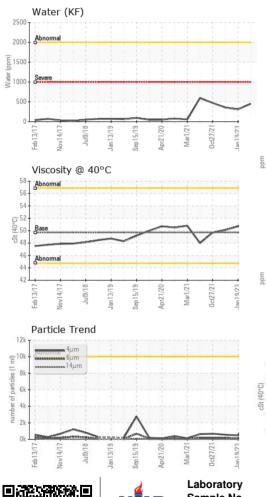
Page 1 of 2



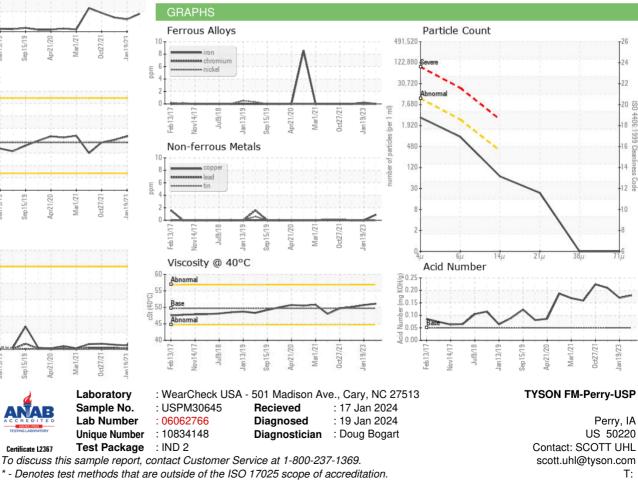
OIL ANALYSIS REPORT







VISUAL		method	limit/base	current	history1	history2
White Metal	scalar	*Visual	NONE	NONE	NONE	NONE
Yellow Metal	scalar	*Visual	NONE	NONE	NONE	NONE
Precipitate	scalar	*Visual	NONE	NONE	NONE	NONE
Silt	scalar	*Visual	NONE	NONE	NONE	NONE
Debris	scalar	*Visual	NONE	NONE	NONE	NONE
Sand/Dirt	scalar	*Visual	NONE	NONE	NONE	NONE
Appearance	scalar	*Visual	NORML	NORML	NORML	NORML
Odor	scalar	*Visual	NORML	NORML	NORML	NORML
Emulsified Water	scalar	*Visual	>0.2	NEG	NEG	NEG
Free Water	scalar	*Visual		NEG	NEG	NEG
FLUID PROPERT	IES	method	limit/base	current	history1	history2
Visc @ 40°C	cSt	ASTM D445	49.7	51.1	50.7	50.1
SAMPLE IMAGES	S	method	limit/base	current	history1	history2
Color						
Bottom						



Statements of conformity to specifications are based on the simple acceptance decision rule (JCGM 106:2012)

Contact/Location: SCOTT UHL - IBPPER01

F:

14