

OIL ANALYSIS REPORT

Sample Rating Trend



VILTER C-5

VILTER 717 COMPRESSOR OIL ISO 68 (--- QTS)

DIAGNOSIS

Recommendation

Resample at the next service interval to monitor.

Wear

All component wear rates are normal.

Contamination

There is no indication of any contamination in the oil. The amount and size of particulates present in the system are acceptable.

Fluid Condition

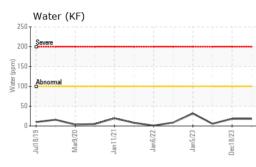
The AN level is acceptable for this fluid. The condition of the oil is suitable for further service.

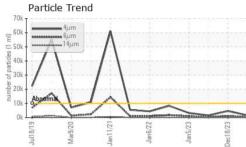
SAMPLE INFORM	IATION	method	limit/base	current	history1	history2
Sample Number		Client Info		USP242164	USP0004510	USP243544
Sample Date		Client Info		11 Jan 2024	18 Dec 2023	31 May 2023
Machine Age	hrs	Client Info		37246	36678	31943
Oil Age	hrs	Client Info		0	0	0
Oil Changed		Client Info		N/A	N/A	N/A
Sample Status				NORMAL	NORMAL	NORMAL
WEAR METALS		method	limit/base	current	history1	history2
Iron	ppm	ASTM D5185m	>8	0	0	0
Chromium	ppm	ASTM D5185m	>2	<1	0	0
Nickel	ppm	ASTM D5185m		0	0	0
Titanium	ppm	ASTM D5185m		0	0	0
Silver	ppm	ASTM D5185m	>2	0	0	0
Aluminum	ppm	ASTM D5185m	>3	0	0	0
Lead	ppm	ASTM D5185m	>2	0	0	0
Copper	ppm	ASTM D5185m	>8	0	<1	0
Tin	ppm	ASTM D5185m	>0 >4	0	<1	0
Vanadium	ppm	ASTM D5185m	~7	0	0	0
Cadmium	ppm	ASTM D5185m		0	0	0
ADDITIVES	ppin	method	limit/base	current	history1	history2
Boron	ppm	ASTM D5185m	IIIIII/base	0	0	0
Barium	ppm	ASTM D5185m	0	0	0	0
Molybdenum		ASTM D5185m	0	0	0	0
	ppm	ASTM D5185m	0	0	<1	0
Manganese	ppm		0	-		
Magnesium	ppm	ASTM D5185m	0	0	<1 1	0
Calcium	ppm		0	-		0
Phosphorus	ppm	ASTM D5185m	0	0	<1	0
Zinc	ppm	ASTM D5185m	0	0	0	0
Sulfur	ppm	ASTM D5185m		0	0	9
CONTAMINANTS		method	limit/base	current	history1	history2
Silicon	ppm	ASTM D5185m	>15	0	<1	0
Sodium	ppm	ASTM D5185m		0	<1	<1
Potassium	ppm	ASTM D5185m	>20	<1	<1	0
Water	%	ASTM D6304		0.002	0.002	0.001
ppm Water	ppm	ASTM D6304	>100	18	18	5.7
FLUID CLEANLIN	ESS	method	limit/base	current	history1	history2
Particles >4µm		ASTM D7647	>10000	1492	4574	1577
Particles >6µm		ASTM D7647	>2500	275	1116	322
Particles >14µm		ASTM D7647	>320	9	62	18
Particles >21µm		ASTM D7647	>80	2	13	3
Particles >38µm		ASTM D7647	>20	0	3	1
Particles >71µm		ASTM D7647	>4	0	2	0
Oil Cleanliness		ISO 4406 (c)	>20/18/15	18/15/10	19/17/13	18/16/11
FLUID DEGRADA	TION	method	limit/base	current	history1	history2

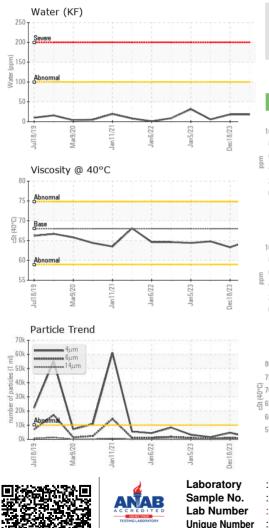
Contact/Location: Service Manager - LLALUB



OIL ANALYSIS REPORT

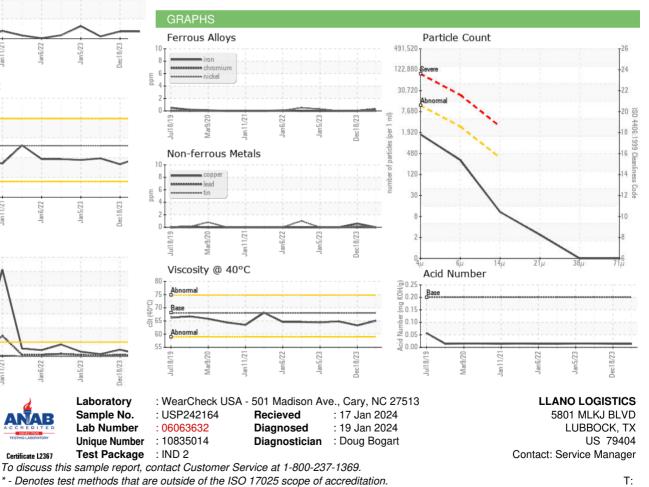






VISUAL		method	limit/base	current	history1	history2
White Metal	scalar	*Visual	NONE	NONE	NONE	NONE
Yellow Metal	scalar	*Visual	NONE	NONE	NONE	NONE
Precipitate	scalar	*Visual	NONE	NONE	NONE	NONE
Silt	scalar	*Visual	NONE	NONE	NONE	NONE
Debris	scalar	*Visual	NONE	NONE	NONE	NONE
Sand/Dirt	scalar	*Visual	NONE	NONE	NONE	NONE
Appearance	scalar	*Visual	NORML	NORML	NORML	NORML
Odor	scalar	*Visual	NORML	NORML	NORML	NORML
Emulsified Water	scalar	*Visual	>0.01	NEG	NEG	NEG
Free Water	scalar	*Visual		NEG	NEG	NEG
FLUID PROPERTIES		method	limit/base	current	history1	history2
Visc @ 40°C	cSt	ASTM D445	68	65.0	63.3	64.8
SAMPLE IMAGES		method	limit/base	current	history1	history2
Color						
Bottom				(6)	(\bigcirc)	

ottom



Statements of conformity to specifications are based on the simple acceptance decision rule (JCGM 106:2012)

Contact/Location: Service Manager - LLALUB

F: