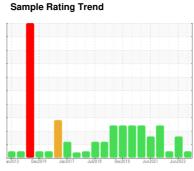


OIL ANALYSIS REPORT

^{Area} [604063058 SDR] 4 SLATE CONV SEC (S/N 20058868)

Component Gearbox

GEAR OIL ISO 680 (--- GAL)





Recommendation

Resample at the next service interval to monitor.

All component wear rates are normal.

Contamination

There is no indication of any contamination in the

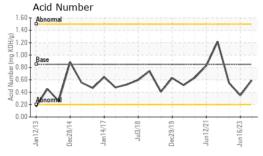
Fluid Condition

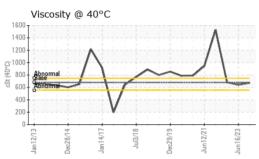
The AN level is acceptable for this fluid. The condition of the oil is suitable for further service.

SAMPLE INFORM	MATION	method	limit/base	current	history1	history2
Sample Number		Client Info		WC0854517	WC0605459	WC0605165
Sample Date		Client Info		22 Dec 2023	16 Jun 2023	23 Jun 2022
Machine Age	hrs	Client Info		0	0	0
Oil Age	hrs	Client Info		0	0	0
Oil Changed		Client Info		Changed	Not Changd	Not Changd
Sample Status				NORMAL	ABNORMAL	NORMAL
CONTAMINATIO	N	method	limit/base	current	history1	history2
Water		WC Method	>0.2	NEG	NEG	NEG
WEAR METALS		method	limit/base	current	history1	history2
Iron	ppm	ASTM D5185m	>200	1	32	1
Chromium	ppm	ASTM D5185m	>15	0	<1	0
Nickel	ppm	ASTM D5185m	>15	0	9	0
Titanium	ppm	ASTM D5185m		0	<1	<1
Silver	ppm	ASTM D5185m		0	0	0
Aluminum	ppm	ASTM D5185m	>25	0	4	<1
Lead	ppm	ASTM D5185m	>100	<1	1	<1
Copper	ppm	ASTM D5185m	>200	22	▲ 351	<1
Tin	ppm	ASTM D5185m	>25	4	<u>^</u> 55	<1
Antimony	ppm		>5			
Vanadium	ppm	ASTM D5185m		0	0	0
Cadmium	ppm	ASTM D5185m		0	0	0
ADDITIVES		method	limit/base	current	history1	history2
Boron	ppm	ASTM D5185m	50	0	4	1
Barium	ppm	ASTM D5185m	15	0	<1	0
Molybdenum	ppm	ASTM D5185m	15	0	0	0
Manganese	ppm	ASTM D5185m		0	<1	0
Magnesium	ppm	ASTM D5185m	50	<1	<1	1
Calcium	ppm	ASTM D5185m	50	26	6	206
Phosphorus	ppm	ASTM D5185m	350	197	205	514
Zinc	ppm	ASTM D5185m	100	0	74	42
Sulfur	ppm	ASTM D5185m	12500	1400	2454	1068
CONTAMINANTS	3	method	limit/base	current	history1	history2
Silicon	ppm	ASTM D5185m	>50	3	18	7
Sodium	ppm	ASTM D5185m		0	0	0
Potassium	ppm	ASTM D5185m	>20	3	<1	1
FLUID DEGRADA	ATION	method	limit/base	current	history1	history2
Acid Number (AN)	mg KOH/g	ASTM D8045	0.85	0.59	0.35	0.55



OIL ANALYSIS REPORT





VISUAL		method	limit/base	current	history1	history2
White Metal	scalar	*Visual	NONE	NONE	NONE	NONE
Yellow Metal	scalar	*Visual	NONE	NONE	NONE	NONE
Precipitate	scalar	*Visual	NONE	NONE	NONE	NONE
Silt	scalar	*Visual	NONE	NONE	NONE	NONE
Debris	scalar	*Visual	NONE	NONE	NONE	LIGHT
Sand/Dirt	scalar	*Visual	NONE	NONE	NONE	NONE
Appearance	scalar	*Visual	NORML	NORML	NORML	NORML
Odor	scalar	*Visual	NORML	NORML	NORML	NORML
Emulsified Water	scalar	*Visual	>0.2	NEG	NEG	NEG
Free Water	scalar	*Visual		NEG	NEG	NEG


I LOID I NOI LI	TILO	memou			HISTOLAL	HISTOLYZ
Visc @ 40°C	cSt	ASTM D445	680	672	641	682

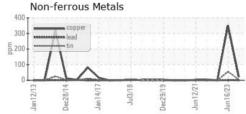
SAMPLE IMAGES

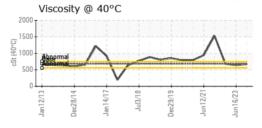
Color

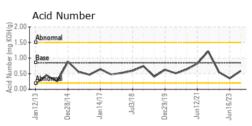
















Certificate L2367

Laboratory Sample No. Lab Number **Unique Number** Test Package : IND 2

: WC0854517 : 06064428 : 10835810

: WearCheck USA - 501 Madison Ave., Cary, NC 27513 Recieved Diagnosed

: 18 Jan 2024 : 21 Jan 2024 Diagnostician : Don Baldridge

MARS CHOCOLATE 2019 NORTH OAK PARK

CHICAGO, IL US 60707 Contact: TONY FIORE tony.fiore@effem.com T: (773)745-2279

To discuss this sample report, contact Customer Service at 1-800-237-1369.

* - Denotes test methods that are outside of the ISO 17025 scope of accreditation. Statements of conformity to specifications are based on the simple acceptance decision rule (JCGM 106:2012)