

OIL ANALYSIS REPORT

Sample Rating Trend

NORMAL

ÄSRI-SKD-GNED-0001 ASRI-SKD-GNED-0001

Component

Diesel Engine

DIESEL ENGINE OIL SAE 15W40 (9 GAL)

Recommendation

Resample at the next service interval to monitor. Please specify the component make and model with your next sample. Please specify the brand, type, and viscosity of the oil on your next sample.

Wear

All component wear rates are normal.

Contamination

There is no indication of any contamination in the

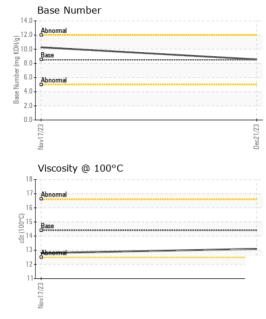
Fluid Condition

The BN result indicates that there is suitable alkalinity remaining in the oil. The condition of the oil is suitable for further service.

			Nov2023	Dec2023		
SAMPLE INFORM	MATION	method	limit/base	current	history1	history2
Sample Number		Client Info		HLC0003151	HLC0002281	
Sample Date		Client Info		21 Dec 2023	17 Nov 2023	
Machine Age	hrs	Client Info		3779	2983	
Oil Age	hrs	Client Info		350	150	
Oil Changed		Client Info		Changed	N/A	
Sample Status				NORMAL	NORMAL	
CONTAMINATION	٧	method	limit/base	current	history1	history2
Fuel		WC Method	>5	<1.0	<1.0	
Water		WC Method	>0.2	NEG	NEG	
Glycol		WC Method		NEG	NEG	
WEAR METALS		method	limit/base	current	history1	history2
Iron	ppm	ASTM D5185m	>100	18	8	
Chromium	ppm	ASTM D5185m	>20	<1	0	
Nickel	ppm	ASTM D5185m	>4	0	0	
Titanium	ppm	ASTM D5185m		<1	0	
Silver	ppm	ASTM D5185m	>3	0	0	
Aluminum	ppm	ASTM D5185m	>20	2	1	
Lead	ppm	ASTM D5185m	>40	<1	0	
Copper	ppm	ASTM D5185m		2	<1	
Tin	ppm	ASTM D5185m	>15	<1	<1	
Vanadium	ppm	ASTM D5185m		0	0	
Cadmium	ppm	ASTM D5185m		0	0	
ADDITIVES		method	limit/base	current	history1	history2
Boron	ppm	ASTM D5185m	250	65	79	
Barium	ppm	ASTM D5185m		1	0	
Molybdenum	ppm	ASTM D5185m	100	13	26	
Manganese	ppm	ASTM D5185m	450	<1	<1	
Magnesium	ppm	ASTM D5185m	450	752	640	
Calcium	ppm	ASTM D5185m ASTM D5185m		1384 793	1498	
Phosphorus Zinc	ppm	ASTM D5185m	1150 1350	982	873 1029	
Sulfur	ppm	ASTM D5185m		2985	3005	
CONTAMINANTS		method	limit/base	current	history1	history2
Silicon	ppm	ASTM D5185m	>25	13	4	
Sodium	ppm	ASTM D5185m	>158	0	0	
Potassium	ppm	ASTM D5185m	>20	3	0	
INFRA-RED		method	limit/base	current	history1	history2
Soot %	%	*ASTM D7844	>3	0.5	0.2	
Nitration	Abs/cm	*ASTM D7624		8.7	6.8	
Sulfation	Abs/.1mm		>30	21.3	20.5	
FLUID DEGRADA	TION _	method	limit/base	current	history1	history2
Oxidation	Abs/.1mm	*ASTM D7414	>25	17.2	16.4	
Base Number (BN)	mg KOH/g	ASTM D2896		8.56	10.4	
2000 Hambor (D14)	mg nong	0 1111 D2000	5.0	0.00	10.27	



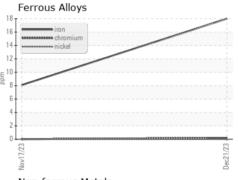
OIL ANALYSIS REPORT



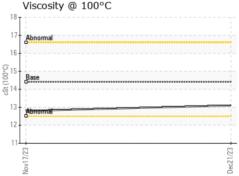
VISUAL		method	limit/base	current	history1	history2
White Metal	scalar	*Visual	NONE	NONE	NONE	
Yellow Metal	scalar	*Visual	NONE	NONE	NONE	
Precipitate	scalar	*Visual	NONE	NONE	NONE	
Silt	scalar	*Visual	NONE	NONE	NONE	
Debris	scalar	*Visual	NONE	NONE	NONE	
Sand/Dirt	scalar	*Visual	NONE	NONE	NONE	
Appearance	scalar	*Visual	NORML	NORML	NORML	
Odor	scalar	*Visual	NORML	NORML	NORML	
Emulsified Water	scalar	*Visual	>0.2	NEG	NEG	
Free Water	scalar	*Visual		NEG	NEG	
FLUID DDODEDT	150		Para State and a		la faction and	la la tarri O

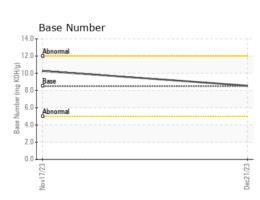
Visc @ 100°C	cSt	ASTM D445	14.4	13.1	12.8	
Visc @ 100°C	cSt	ASTM D445	14.4	13.1	12.8	

GRAPHS



10 T	copper					
	lead engagement lead					
8+	second tin					
6-						
4						
2-						
0		***************************************	-	444444	-	
/23						5
Nov17/23						Dec 21 703
	iscosity @ 100°C					







Laboratory Sample No. Lab Number Test Package : IND 2

Unique Number : 10836513

: HLC0003151 : 06065131

: WearCheck USA - 501 Madison Ave., Cary, NC 27513 Recieved : 18 Jan 2024 Diagnosed : 19 Jan 2024 Diagnostician : Wes Davis

HILCORP EXPLORATION ALASKA - MILNE POINT 1000 MILNE POINT RD

PRUDOE BAY, AK US 99734 Contact: Evan Reilly evan.reilly@hilcorp.com

T: (907)670-3231 F: x:

To discuss this sample report, contact Customer Service at 1-800-237-1369.

* - Denotes test methods that are outside of the ISO 17025 scope of accreditation.

Statements of conformity to specifications are based on the simple acceptance decision rule (JCGM 106:2012)