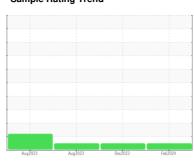


OIL ANALYSIS REPORT

Sample Rating Trend







Machine Id
386
Component
Diesel Engine

DPLX 21C 15W40 (--- GAL)

וט	$^{\prime}$	чι	\sim	U	${}^{\circ}$

Recommendation

Resample at the next service interval to monitor. Please specify the component make and model with your next sample.

Wear

All component wear rates are normal.

Contamination

There is no indication of any contamination in the oil.

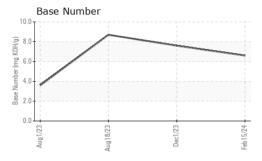
Fluid Condition

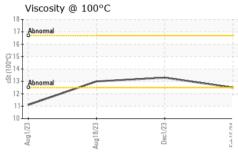
The BN result indicates that there is suitable alkalinity remaining in the oil. The condition of the oil is suitable for further service.

		Aug202	3 Aug2023	Dec2023 F	eb2024	
SAMPLE INFORM	MATION	method	limit/base	current	history1	history2
Sample Number		Client Info		WC0885702	WC0885677	WC0758977
Sample Date		Client Info		15 Feb 2024	01 Dec 2023	18 Aug 2023
Machine Age	hrs	Client Info		18877	18430	17719
Oil Age	hrs	Client Info		0	0	0
Oil Changed		Client Info		Changed	Changed	Changed
Sample Status				NORMAL	NORMAL	NORMAL
CONTAMINATION	١	method	limit/base	current	history1	history2
Fuel		WC Method	>5	<1.0	<1.0	1.6
Water		WC Method	>0.2	NEG	NEG	NEG
Glycol		WC Method		NEG	NEG	NEG
WEAR METALS		method	limit/base	current	history1	history2
Iron	ppm	ASTM D5185m	>100	7	5	3
Chromium	ppm	ASTM D5185m	>20	0	<1	0
Nickel	ppm	ASTM D5185m	>4	<1	0	<1
Titanium	ppm	ASTM D5185m		0	0	0
Silver	ppm	ASTM D5185m	>3	0	0	0
Aluminum	ppm	ASTM D5185m	>20	<1	2	<1
Lead	ppm	ASTM D5185m	>40	<1	0	<1
Copper	ppm	ASTM D5185m		2	<1	<1
Tin	ppm	ASTM D5185m	>15	1	0	<1
Vanadium	ppm	ASTM D5185m		0	0	0
Cadmium	ppm	ASTM D5185m		0	0	0
ADDITIVES		method	limit/base	current	history1	history2
Boron	ppm	ASTM D5185m		6	10	10
Barium	ppm	ASTM D5185m		0	0	0
Molybdenum	ppm	ASTM D5185m		62	68	67
Manganese	ppm	ASTM D5185m		<1	0	<1
Magnesium	ppm	ASTM D5185m		844	899	863
Calcium	ppm	ASTM D5185m		1050	1088 946	1117
Phosphorus Zinc	ppm	ASTM D5185m ASTM D5185m		911 1131	1197	979 1173
Sulfur	ppm	ASTM D5185m		2758	2759	3206
CONTAMINANTS	• •	method	limit/base	current	history1	history2
Silicon	ppm		>25	3	6	0
Sodium	ppm	ASTM D5185m	2.20	2	5	0
Potassium	ppm	ASTM D5185m	>20	0	2	1
INFRA-RED		method	limit/base	current	history1	history2
Soot %	%	*ASTM D7844	>3	0.2	0.2	0.1
Nitration	Abs/cm	*ASTM D7624	>20	8.3	6.6	5.5
Sulfation	Abs/.1mm	*ASTM D7415		18.4	19.0	17.7
FLUID DEGRADA	TION	method	limit/base	current	history1	history2
Oxidation	Abs/.1mm	*ASTM D7414	>25	14.4	14.6	13.4
Base Number (BN)	mg KOH/g	ASTM D2896		6.6	7.6	8.7
= 3.00 · 10.11001 (D14)	901119			0.0		0



OIL ANALYSIS REPORT

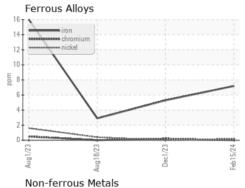


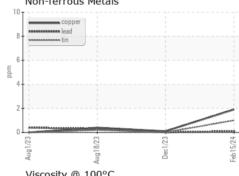


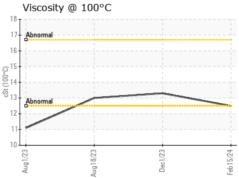
VISUAL		method	limit/base	current	history1	history2
White Metal	scalar	*Visual	NONE	NONE	NONE	NONE
Yellow Metal	scalar	*Visual	NONE	NONE	NONE	NONE
Precipitate	scalar	*Visual	NONE	NONE	NONE	NONE
Silt	scalar	*Visual	NONE	NONE	NONE	NONE
Debris	scalar	*Visual	NONE	NONE	NONE	NONE
Sand/Dirt	scalar	*Visual	NONE	NONE	NONE	NONE
Appearance	scalar	*Visual	NORML	NORML	NORML	NORML
Odor	scalar	*Visual	NORML	NORML	NORML	NORML
Emulsified Water	scalar	*Visual	>0.2	NEG	NEG	NEG
Free Water	scalar	*Visual		NEG	NEG	NEG

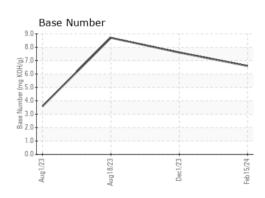
FLUID PROPEF	RTIES	method			history2
Visc @ 100°C	cSt	ASTM D445	12.5	13.3	13.0

GRAPHS













Laboratory Sample No. Lab Number : 06097491

: WC0885702

: WearCheck USA - 501 Madison Ave., Cary, NC 27513 Received

Tested Unique Number : 10890344 Diagnosed Test Package : CONST (Additional Tests: TBN)

: 23 Feb 2024 : 23 Feb 2024 - Wes Davis

: 22 Feb 2024

Apple Valley Waste - Baltimore District 240 S KRESSON ST BALTIMORE, MD

US 21224 Contact: KEVIN HINSON

khinson@goldmedal.net T:

To discuss this sample report, contact Customer Service at 1-800-237-1369. * - Denotes test methods that are outside of the ISO 17025 scope of accreditation.

Statements of conformity to specifications are based on the simple acceptance decision rule (JCGM 106:2012)

F: