

OIL ANALYSIS REPORT

Sample Rating Trend



NORMAL



FRICK C-5 1346 (S/N XJF120L)

Refrigeration Compressor

USPI 1009-68 SC (--- LTR)

Recommendation

Resample at the next service interval to monitor.

All component wear rates are normal.

Contamination

There is no indication of any contamination in the component. The amount and size of particulates present in the system is acceptable.

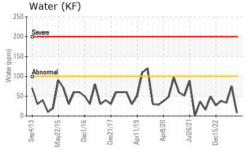
Fluid Condition

The AN level is acceptable for this fluid. The condition of the oil is suitable for further service.

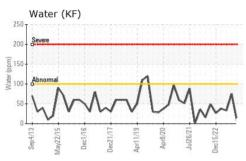
22013 May2015 Dec2016 Dec2017 Apr2019 Apr2020 Jud021 Dec2022							
SAMPLE INFORM	MOITAN	method	limit/base	current	history1	history2	
Sample Number		Client Info		USP0007736	USP0003488	USP231916	
Sample Date		Client Info		21 Feb 2024	02 Nov 2023	06 Jul 2023	
Machine Age	hrs	Client Info		26132	23491	20663	
Oil Age	hrs	Client Info		0	0	0	
Oil Changed		Client Info		N/A	N/A	Not Changd	
Sample Status				NORMAL	NORMAL	NORMAL	
WEAR METALS		method	limit/base	current	history1	history2	
Iron	ppm	ASTM D5185m	>8	0	0	0	
Chromium	ppm	ASTM D5185m	>2	0	0	0	
Nickel	ppm	ASTM D5185m		<1	0	0	
Titanium	ppm	ASTM D5185m		0	0	0	
Silver	ppm	ASTM D5185m	>2	0	0	0	
Aluminum	ppm	ASTM D5185m	>3	0	0	<1	
Lead	ppm	ASTM D5185m	>2	0	0	0	
Copper	ppm	ASTM D5185m	>8	0	<1	0	
Tin	ppm	ASTM D5185m	>4	<1	0	0	
Vanadium	ppm	ASTM D5185m		0	<1	0	
Cadmium	ppm	ASTM D5185m		0	0	0	
ADDITIVES		method	limit/base	current	history1	history2	
Boron	ppm	ASTM D5185m		0	0	0	
Barium	ppm	ASTM D5185m		0	0	0	
Molybdenum	ppm	ASTM D5185m		0	0	0	
Manganese	ppm	ASTM D5185m		<1	0	<1	
Magnesium	ppm	ASTM D5185m		<1	0	0	
Calcium	ppm	ASTM D5185m		1	0	0	
Phosphorus	ppm	ASTM D5185m		<1	0	0	
Zinc	ppm	ASTM D5185m		0	0	0	
Sulfur	ppm	ASTM D5185m	50	0	0	0	
CONTAMINANTS		method	limit/base	current	history1	history2	
Silicon	ppm	ASTM D5185m	>15	<1	<1	<1	
Sodium	ppm	ASTM D5185m		<1	<1	0	
Potassium	ppm	ASTM D5185m	>20	<1	0	0	
Water	%	ASTM D6304	>0.01	0.001	0.007	0.003	
ppm Water	ppm	ASTM D6304	>100	8	75	33.0	
FLUID CLEANLIN	ESS	method	limit/base	current	history1	history2	
Particles >4µm		ASTM D7647	>10000	2658	1577	440	
Particles >6µm		ASTM D7647	>2500	525	284	117	
Particles >14µm		ASTM D7647	>320	18	15	4	
Particles >21µm		ASTM D7647	>80	3	3	0	
Particles >38µm		ASTM D7647	>20	0	0	0	
Particles >71µm		ASTM D7647	>4	0	0	0	
Oil Cleanliness		ISO 4406 (c)	>20/18/15	19/16/11	18/15/11	16/14/9	
FLUID DEGRADA	TION	method	limit/base	current	history1	history2	
Acid Number (AN)	mg KOH/g	ASTM D974	0.005	0.014	0.01	0.014	

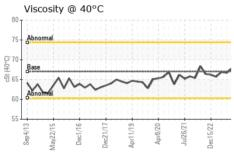


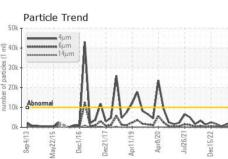
OIL ANALYSIS REPORT

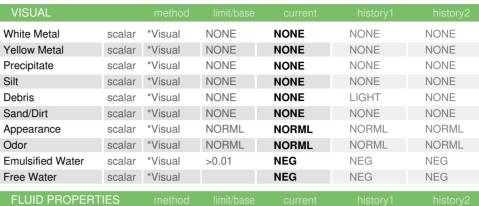


90k T	rticle Ti							
€ 40k	4µ1 6µ1 14µ	1						
30k - 20k - 10k - Al		A	A					
agua 10k	onormal		1	A	Λ			
0k	10	١	W/	-	<i>⊼</i> ∕7		2	Char.
Sep4/1.	May22/15	Dec1/1	Dec21/1	Apr11/1	Apr8/2	Jul26/2	Dec15/2	







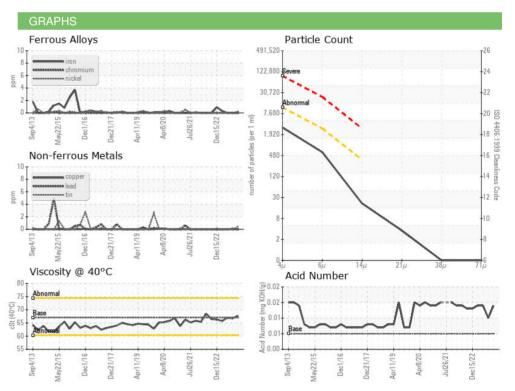


FLUID PROPERTIES			method	ilmit/base		nistory i	nistory∠	
	Visc @ 40°C	cSt	ASTM D445	67	67.7	66.7	66.9	

SAMPLE IMAGES

Color

Bottom





Certificate L2367

Laboratory Sample No. Lab Number Unique Number: 10890598

Test Package : IND 2

: USP0007736 : 06097745

Received **Tested**

: WearCheck USA - 501 Madison Ave., Cary, NC 27513 : 22 Feb 2024 : 25 Feb 2024

: 25 Feb 2024 - Doug Bogart Diagnosed

CARGILL MEATS

SPRUCE GROVE, AB

Contact: SERVICE MANAGER

To discuss this sample report, contact Customer Service at 1-800-237-1369.

* - Denotes test methods that are outside of the ISO 17025 scope of accreditation.

Statements of conformity to specifications are based on the simple acceptance decision rule (JCGM 106:2012)

T: F: