

OIL ANALYSIS REPORT

Sample Rating Trend

NORMAL

TYSVIC 9 (S/N KT-0005)

Refrigeration Compressor Fluid USPI ALT-68 SC (--- GAL)

DIAGNOSIS

Recommendation

Resample at the next service interval to monitor.

Wear

All component wear rates are normal.

Contamination

There is no indication of any contamination in the oil. The amount and size of particulates present in the system are acceptable.

Fluid Condition

The AN level is acceptable for this fluid. The condition of the oil is suitable for further service.

••••
••••
••••
•••
••••
••••
t e e e transferencia e e transferencia 💼 🖬 🖬 transferencia e e e
t i se i tri se i tri se i tri se i tri se i t ene i tri se i tri se
,
2013 Jan2015 Sep2016 Jan2018 Apr2019 Dec2019 Nov2020 Mar2023



SAMPLE INFORMATION method USP0007654 USP0000331 USP0003478 Sample Number **Client Info** 22 Feb 2024 Sample Date Client Info 13 Nov 2023 31 Aug 2023 0 0 Machine Age hrs Client Info 0 Oil Age hrs Client Info 0 0 0 Oil Changed N/A N/A N/A **Client Info** NORMAL Sample Status ATTENTION NORMAL WEAR METALS 0 0 Iron ppm ASTM D5185m >8 <1 Chromium ASTM D5185m >2 0 0 ppm <1 Nickel ppm ASTM D5185m <1 0 0 Titanium ASTM D5185m 0 <1 0 ppm 0 Silver ppm ASTM D5185m >2 0 0 Aluminum ASTM D5185m >3 0 0 ppm <1 Lead ASTM D5185m >2 <1 0 <1 ppm ASTM D5185m 0 0 >8 <1 Copper ppm Tin ppm ASTM D5185m >4 <1 0 0 Vanadium ASTM D5185m 0 0 0 ppm Cadmium ppm ASTM D5185m 0 0 0 0 0 0 Boron ppm ASTM D5185m Barium ppm ASTM D5185m 0 0 2 0 0 Molybdenum 0 ppm ASTM D5185m 0 0 Manganese ppm ASTM D5185m <1 0 ASTM D5185m Magnesium ppm <1 <1 0 0 Calcium ppm ASTM D5185m 0 Phosphorus ppm ASTM D5185m 1 0 0 Zinc ASTM D5185m 0 0 0 ppm 50 0 Sulfur ASTM D5185m 3 0 ppm CONTAMINANTS Silicon ppm ASTM D5185m >15 3 3 3 0 0 0 Sodium ppm ASTM D5185m Potassium ASTM D5185m >20 1 1 <1 ppm 0.006 0.005 Water % ASTM D6304 >0.01 0.003 63 51.6 36.7 ppm Water ppm ASTM D6304 >100 FLUID CLEANLINESS Particles >4µm ASTM D7647 >10000 6778 11529 3786 >2500 1485 2523 Particles >6µm ASTM D7647 913 Particles >14µm ASTM D7647 >320 8 60 35 Particles >21µm ASTM D7647 >80 2 8 6

Particles >38µm

Particles >71µm

Oil Cleanliness

Acid Number (AN)

FLUID DEGRADATION

ASTM D7647

ASTM D7647

ISO 4406 (c)

mg KOH/g ASTM D974

>20

>4

>20/18/15

0.005

0

0

20/18/10

0.028

Contact/Location: RICK DUNN - TYSVIC01

0

0

21/19/13

0.015

1

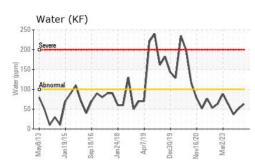
0

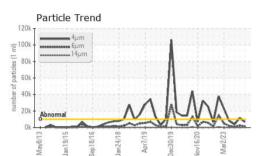
19/17/12

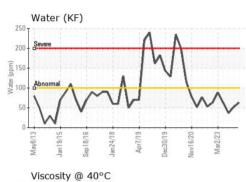
0.014

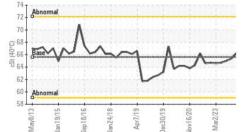


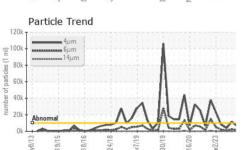
OIL ANALYSIS REPORT



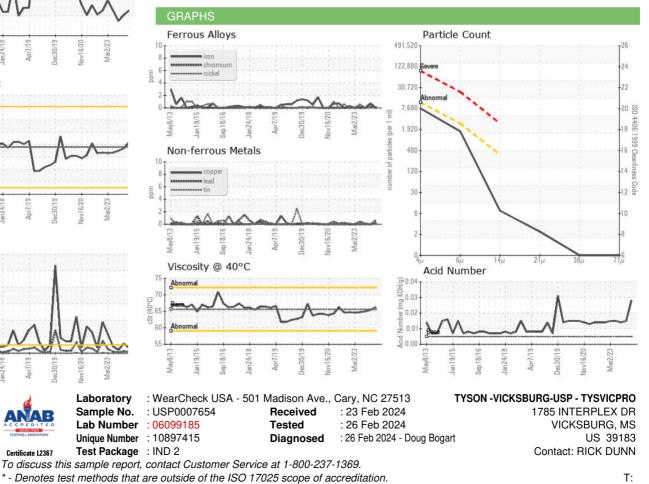








VISUAL		method	limit/base	current	history1	history2
White Metal	scalar	*Visual	NONE	NONE	NONE	NONE
Yellow Metal	scalar	*Visual	NONE	NONE	NONE	NONE
Precipitate	scalar	*Visual	NONE	NONE	NONE	NONE
Silt	scalar	*Visual	NONE	NONE	NONE	NONE
Debris	scalar	*Visual	NONE	NONE	NONE	NONE
Sand/Dirt	scalar	*Visual	NONE	NONE	NONE	NONE
Appearance	scalar	*Visual	NORML	NORML	NORML	NORML
Odor	scalar	*Visual	NORML	NORML	NORML	NORML
Emulsified Water	scalar	*Visual	>0.01	NEG	NEG	NEG
Free Water	scalar	*Visual		NEG	NEG	NEG
FLUID PROPERT	IES	method	limit/base	current	history1	history2
Visc @ 40°C	cSt	ASTM D445	65.6	66.3	65.4	65.0
SAMPLE IMAGES	;	method	limit/base	current	history1	history2
Color				NIC - HOBA	NH3 FR and a series of the ser	
Bottom				(\bigcirc)		(\bigcirc)



Statements of conformity to specifications are based on the simple acceptance decision rule (JCGM 106:2012)

Contact/Location: RICK DUNN - TYSVIC01