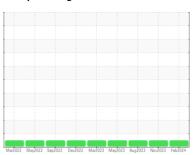


OIL ANALYSIS REPORT

Sample Rating Trend



NORMAL



CRNG_U1 CRNG_U1_P1

Non-Drive End Pump

SHELL TELLUS 32 (--- GAL)

Recommendation

Resample at the next service interval to monitor.

All component wear rates are normal.

Contamination

The water content is negligible. There is no indication of any contamination in the oil.

Fluid Condition

The AN level is acceptable for this fluid. The condition of the oil is suitable for further service.

		Mar2022 Ma	y2022 Sep2022 Dec2022	Mar2023 May2023 Aug2023 Nov20	123 Feb2024	
SAMPLE INFORM	IATION	method	limit/base	current	history1	history2
Sample Number		Client Info		RP0032742	RP0027367	RP0027197
Sample Date		Client Info		15 Feb 2024	14 Nov 2023	03 Aug 2023
Machine Age	hrs	Client Info		0	0	0
Oil Age	hrs	Client Info		0	0	0
Oil Changed		Client Info		N/A	N/A	N/A
Sample Status				NORMAL	NORMAL	NORMAL
WEAR METALS		method	limit/base	current	history1	history2
Iron	ppm	ASTM D5185m	>90	2	3	1
Chromium	ppm	ASTM D5185m	>5	<1	<1	0
Nickel	ppm	ASTM D5185m	>5	<1	<1	0
Titanium	ppm	ASTM D5185m	>3	<1	<1	0
Silver	ppm	ASTM D5185m	>3	<1	0	0
Aluminum	ppm	ASTM D5185m	>7	<1	<1	0
Lead	ppm	ASTM D5185m	>12	<1	<1	<1
Copper	ppm	ASTM D5185m	>30	2	1	3
Tin	ppm	ASTM D5185m	>9	<1	<1	0
Vanadium	ppm	ASTM D5185m		0	0	0
Cadmium	ppm	ASTM D5185m		<1	<1	0
ADDITIVES		method	limit/base	current	history1	history2
Boron	ppm	ASTM D5185m		1	0	0
Barium	ppm	ASTM D5185m		5	<1	1
Molybdenum	ppm	ASTM D5185m		<1	<1	<1
Manganese	ppm	ASTM D5185m		<1	<1	0
Magnesium	ppm	ASTM D5185m	11	55	62	7
Calcium	ppm	ASTM D5185m	35	20	17	44
Phosphorus	ppm	ASTM D5185m	259	220	284	287
Zinc	ppm	ASTM D5185m	277	343	329	368
CONTAMINANTS		method	limit/base	current	history1	history2
Silicon	ppm	ASTM D5185m	>60	<1	<1	<1
Sodium	ppm	ASTM D5185m		0	0	2
Potassium	ppm	ASTM D5185m	>20	<1	<1	<1
Water	%	ASTM D6304	>.1	0.003	0.005	0.004
ppm Water	ppm	ASTM D6304	>1000	35	60	45.2
FLUID DEGRADA	TION	method	limit/base	current	history1	history2
Acid Number (AN)	mg KOH/g	ASTM D8045	0.32	0.35	0.33	0.36
VISUAL		method	limit/base	current	history1	history2
White Metal	scalar	*Visual	NONE	NONE	NONE	NONE
Yellow Metal	scalar	*Visual	NONE	NONE	NONE	NONE
Precipitate	scalar	*Visual	NONE	NONE	NONE	NONE
Silt	scalar	*Visual	NONE	NONE	NONE	NONE
Debris	scalar	*Visual	NONE	NONE	NONE	NONE
Sand/Dirt	scalar	*Visual	NONE	NONE	NONE	NONE
Appearance	scalar	*Visual	NORML	NORML	NORML	NORML
Odor	scalar	*Visual	NORML	NORML	NORML	NORML
Emulsified Water	scalar	*Visual	>.1	NEG	NEG	NEG

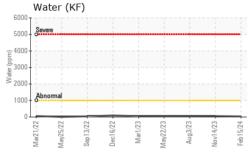
NEG

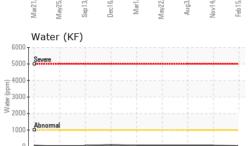
scalar *Visual

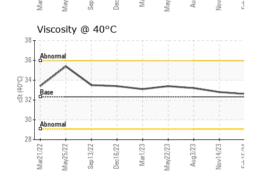
\$46@nitted By: Nikades Pucci



OIL ANALYSIS REPORT

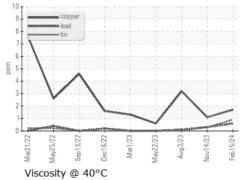


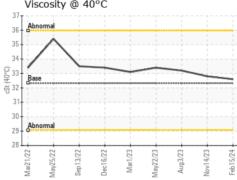


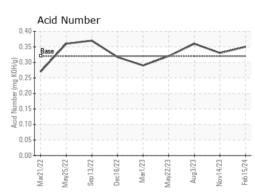




GRAPHS Ferrous Alloys Non-ferrous Metals











Certificate L2367

Laboratory Sample No. Lab Number : 06099245

: RP0032742

Unique Number : 10897475 Test Package : IND 2

: WearCheck USA - 501 Madison Ave., Cary, NC 27513 Received : 23 Feb 2024

: 27 Feb 2024 **Tested** : 27 Feb 2024 - Don Baldridge Diagnosed

ENERGY TRANSFER - CORNING

3346 GORTON ROAD CORNING, NY

US 14830 Contact: NICHOLAS PUCCI

NICHOLAS.PUCCI@ENERGYTRANSFER.COM T: (610)858-3838

To discuss this sample report, contact Customer Service at 1-800-237-1369.

* - Denotes test methods that are outside of the ISO 17025 scope of accreditation.

Statements of conformity to specifications are based on the simple acceptance decision rule (JCGM 106:2012)

F: