

OIL ANALYSIS REPORT

Sample Rating Trend



AT2302

Component Gearbox Fluid MOBIL SHC 632 (--- GAL)

DIAGNOSIS

Recommendation

Resample at the next service interval to monitor.

Wear

All component wear rates are normal.

Contamination

There is no indication of any contamination in the oil. The amount and size of particulates present in the system are acceptable.

Fluid Condition

The AN level is acceptable for this fluid. The condition of the oil is suitable for further service.

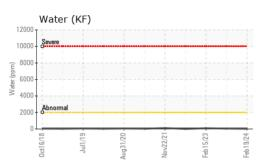
		Oct2018	Jul2019 Aug2020	Nov2021 Feb2023	Feb2024	
SAMPLE INFORM	ATION	method	limit/base	current	history1	history2
Sample Number		Client Info		USP0007639	USP0000261	USP246032
Sample Date		Client Info		19 Feb 2024	29 Aug 2023	15 Feb 2023
Machine Age	hrs	Client Info		0	0	0
Oil Age	hrs	Client Info		0	0	0
Oil Changed		Client Info		N/A	N/A	N/A
Sample Status				NORMAL	ABNORMAL	NORMAL
WEAR METALS		method	limit/base	current	history1	history2
Iron	ppm	ASTM D5185m	>200	0	2	1
Chromium	ppm	ASTM D5185m	>15	0	0	0
Nickel	ppm	ASTM D5185m	>15	0	0	0
Titanium	ppm	ASTM D5185m		0	0	0
Silver	ppm	ASTM D5185m		0	0	0
Aluminum	ppm	ASTM D5185m	>25	0	0	0
Lead		ASTM D5185m	>100	0	0	0
	ppm	ASTM D5185m		0	0	0
Copper Tin	ppm			-	0	0
	ppm	ASTM D5185m	>25	0		
Antimony	ppm	ASTM D5185m	>5			
Vanadium	ppm	ASTM D5185m		0	0	0
Cadmium	ppm	ASTM D5185m		0	0	0
ADDITIVES		method	limit/base	current	history1	history2
Boron	ppm	ASTM D5185m		0	0	0
Barium	ppm	ASTM D5185m		0	2	0
Molybdenum	ppm	ASTM D5185m		0	0	0
Manganese	ppm	ASTM D5185m		0	0	0
Magnesium	ppm	ASTM D5185m		0	<1	<1
Calcium	ppm	ASTM D5185m		0	<1	<1
Phosphorus	ppm	ASTM D5185m		474	501	442
Zinc	ppm	ASTM D5185m		0	4	2
Sulfur	ppm	ASTM D5185m		108	81	79
CONTAMINANTS	;	method	limit/base	current	history1	history2
Silicon	ppm	ASTM D5185m	>50	26	<u> </u>	24
Sodium	ppm	ASTM D5185m		<1	0	0
Potassium	ppm	ASTM D5185m	>20	0	0	<1
Water	%	ASTM D6304	>0.2	0.001	0.005	0.009
ppm Water	ppm	ASTM D6304	>2000	9	52.2	96.8
FLUID CLEANLIN	IESS	method	limit/base	current	history1	history2
Particles >4µm		ASTM D7647	>20000	2914	555	1498
Particles >6μm		ASTM D7647	>5000	767	153	440
Particles >14µm		ASTM D7647	>640	98	20	44
Particles >21µm		ASTM D7647		23	7	9
Particles >38µm		ASTM D7647	>40	2	0	2
Particles >71µm		ASTM D7647		0	0	1
Oil Cleanliness		ISO 4406 (c)	>21/19/16	19/17/14	16/14/11	18/16/13
FLUID DEGRADA		method	limit/base	current	history1	history2
Acid Number (AN)	mg KOH/g	ASTM D8045		0.56	0.53	0.54
12:54) Boy: 1	ing KOR/g	AGTIVI DOU40				U.34 EDKEN ELIEA

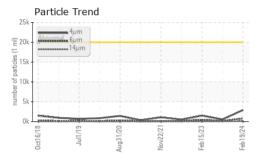
Report Id: FLIFAI [WUSCAR] 06100179 (Generated: 02/28/2024 02:13:54) Rev: 1

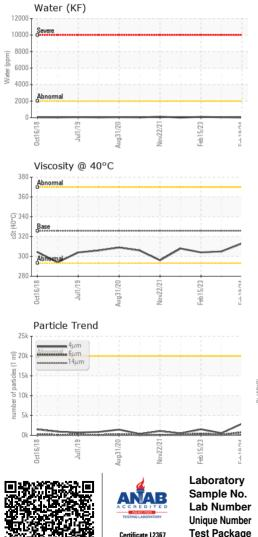
Contact/Location: JASON GOEDKEN - FLIFAI



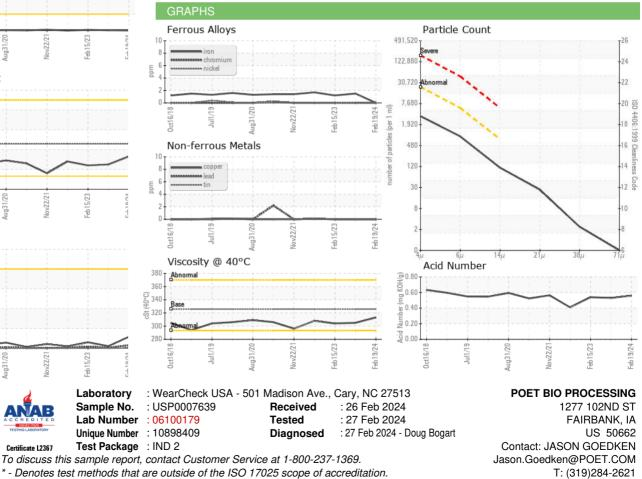
OIL ANALYSIS REPORT







VISUAL		method	limit/base	current	history1	history2
VISUAL		memou	IIIIII/base	current	TIISTOLA I	nistory2
White Metal	scalar	*Visual	NONE	NONE	NONE	NONE
Yellow Metal	scalar	*Visual	NONE	NONE	NONE	NONE
Precipitate	scalar	*Visual	NONE	NONE	NONE	NONE
Silt	scalar	*Visual	NONE	NONE	NONE	NONE
Debris	scalar	*Visual	NONE	NONE	NONE	NONE
Sand/Dirt	scalar	*Visual	NONE	NONE	NONE	NONE
Appearance	scalar	*Visual	NORML	NORML	NORML	NORML
Odor	scalar	*Visual	NORML	NORML	NORML	NORML
Emulsified Water	scalar	*Visual	>0.2	NEG	NEG	NEG
Free Water	scalar	*Visual		NEG	NEG	NEG
FLUID PROPERT	IES	method	limit/base	current	history1	history2
Visc @ 40°C	cSt	ASTM D445	325.8	313	305	304
SAMPLE IMAGES	`	and the second				
)	method	limit/base	current	history1	history2
Color	>	metnod	limit/base	current	history1	history2



Statements of conformity to specifications are based on the simple acceptance decision rule (JCGM 106:2012)

F: