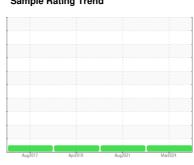


OIL ANALYSIS REPORT

Sample Rating Trend



NORMAL



ASSELIN LINE 8 LBB

Component

Gearbox

MOBIL SHC 629 (--- GAL)

D.	\sim		\circ	
17	٩G	NIC	15	-
	\sim	\sim	\sim	\cdot

Recommendation

Resample at the next service interval to monitor.

All component wear rates are normal.

Contamination

There is no indication of any contamination in the

Fluid Condition

The AN level is acceptable for this fluid. The condition of the oil is suitable for further service.

		Aug ² 01	7 Apr2018	Aug2021 N	lar2024	
SAMPLE INFORM	MATION	method	limit/base	current	history1	history2
Sample Number		Client Info		WC0601159	WC0601139	WCI2324965
Sample Date		Client Info		14 Mar 2024	09 Aug 2021	18 Apr 2018
Machine Age	hrs	Client Info		0	0	0
Oil Age	hrs	Client Info		0	0	0
Oil Changed		Client Info		N/A	N/A	N/A
Sample Status				NORMAL	NORMAL	NORMAL
CONTAMINATION	V	method	limit/base	current	history1	history2
Water		WC Method	>0.2	NEG	NEG	NEG
WEAR METALS		method	limit/base	current	history1	history2
PQ		ASTM D8184		15		
Iron	ppm	ASTM D5185m	>200	5	6	21
Chromium	ppm	ASTM D5185m	>15	0	0	0
Nickel	ppm	ASTM D5185m	>15	0	0	0
Titanium	ppm	ASTM D5185m		0	0	0
Silver	ppm	ASTM D5185m		0	0	0
Aluminum	ppm		>25	0	0	0
Lead	ppm	ASTM D5185m	>100	0	0	0
Copper	ppm	ASTM D5185m	>200	0	0	<1
Tin	ppm	ASTM D5185m	>25	<1	0	0
Antimony	ppm	ASTM D5185m	>5		0	0
Vanadium	ppm	ASTM D5185m		0	0	0
Cadmium	ppm	ASTM D5185m		0	0	0
ADDITIVES		method	limit/base	current	history1	history2
Boron	ppm	ASTM D5185m		0	0	<1
Barium	ppm	ASTM D5185m		0	0	0
Molybdenum	ppm	ASTM D5185m		0	0	0
Manganese	ppm	ASTM D5185m		<1	0	<1
Magnesium	ppm	ASTM D5185m		<1	0	0
Calcium	ppm	ASTM D5185m		1	0	4
Phosphorus	ppm	ASTM D5185m		411	371	328
Zinc	ppm	ASTM D5185m		0	0	1
Sulfur	ppm	ASTM D5185m		36	29	97
CONTAMINANTS		method	limit/base	current	history1	history2
Silicon	ppm	ASTM D5185m	>50	4	10	10
Sodium	ppm	ASTM D5185m		<1	0	1
Potassium	ppm	ASTM D5185m	>20	1	0	2
FLUID DEGRADA	TION	method	limit/base	current	history1	history2

0.35

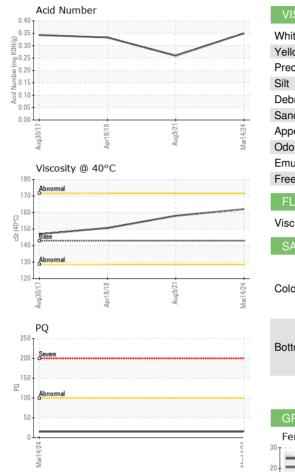
Acid Number (AN) mg KOH/g ASTM D8045

0.259

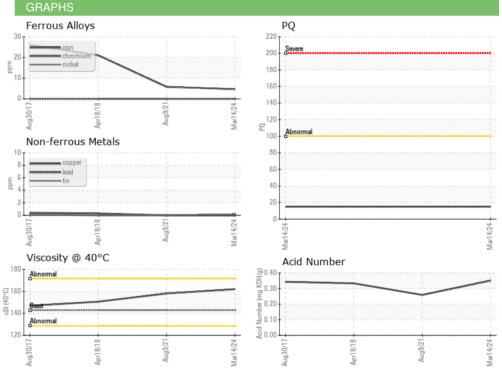
0.333



OIL ANALYSIS REPORT



VISUAL		method	limit/base	current	history1	history2
White Metal	scalar	*Visual	NONE	NONE	LIGHT	NONE
Yellow Metal	scalar	*Visual	NONE	NONE	NONE	NONE
Precipitate	scalar	*Visual	NONE	NONE	NONE	NONE
Silt	scalar	*Visual	NONE	NONE	NONE	NONE
Debris	scalar	*Visual	NONE	LIGHT	VLITE	NONE
Sand/Dirt	scalar	*Visual	NONE	NONE	NONE	NONE
Appearance	scalar	*Visual	NORML	NORML	NORML	NORML
Odor	scalar	*Visual	NORML	NORML	NORML	NORML
Emulsified Water	scalar	*Visual	>0.2	NEG	NEG	NEG
Free Water	scalar	*Visual		NEG	NEG	NEG
FLUID PROPERT	IES	method	limit/base	current	history1	history2
FLUID PROPERT Visc @ 40°C	TES cSt	method ASTM D445	limit/base	current	history1	history2 150.6
	cSt					·
Visc @ 40°C	cSt	ASTM D445	142.8	162	158	150.6







Laboratory Sample No.

Lab Number : 06121662

Unique Number : 10930495

: WearCheck USA - 501 Madison Ave., Cary, NC 27513 : WC0601159

Diagnosed

Received : 18 Mar 2024 **Tested** : 19 Mar 2024 : 21 Mar 2024 - Jonathan Hester

PROPEX RINGGOLD PLANT 428 ROLLINS INDUSTRIAL BLVD RINGGOLD, GA

US 30736 Contact: MITCH HELTON

Test Package : IND 2 (Additional Tests: PQ) To discuss this sample report, contact Customer Service at 1-800-237-1369.

MITCH.HELTON@PROPEXGLOBAL.COM T: (423)553-3723

Contact/Location: MITCH HELTON - PRORIN

* - Denotes test methods that are outside of the ISO 17025 scope of accreditation.

Statements of conformity to specifications are based on the simple acceptance decision rule (JCGM 106:2012)

F: