

OIL ANALYSIS REPORT

Sample Rating Trend



Machine Id

GARDNER DENVER AIR 1 GD (S/N M48559)

Component

Air Compressor

USPI AIR 46 (--- GAL)

DIAGNOSIS

Recommendation

Resample at the next service interval to monitor.

Wear

All component wear rates are normal.

Contamination

There is no indication of any contamination in the oil. The amount and size of particulates present in the system are acceptable.

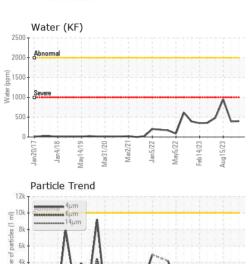
Fluid Condition

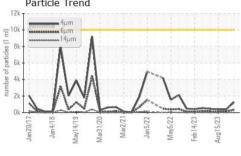
The AN level is acceptable for this fluid. The condition of the oil is suitable for further service.

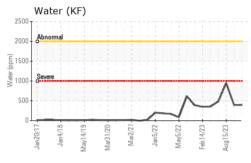
m2017 Jan2018 May2019 Max2020 Max2021 Jan2022 May2022 Feb2023 Aug2023									
SAMPLE INFORM	MATION	method	limit/base	current	history1	history2			
Sample Number		Client Info		USPM30454	USPM31525	USPM29198			
Sample Date		Client Info		18 Mar 2024	30 Nov 2023	15 Aug 2023			
Machine Age	hrs	Client Info		0	0	0			
Oil Age	hrs	Client Info		0	0	0			
Oil Changed		Client Info		N/A	N/A	N/A			
Sample Status				NORMAL	NORMAL	NORMAL			
WEAR METALS		method	limit/base	current	history1	history2			
Iron	ppm	ASTM D5185m	>50	0	0	0			
Chromium	ppm	ASTM D5185m	>4	0	0	0			
Nickel	ppm	ASTM D5185m	>4	0	0	0			
Titanium	ppm	ASTM D5185m		0	0	0			
Silver	ppm	ASTM D5185m		0	0	0			
Aluminum	ppm	ASTM D5185m	>10	0	0	<1			
Lead	ppm	ASTM D5185m	>20	0	0	0			
Copper	ppm	ASTM D5185m	>40	<1	<1	2			
Tin	ppm	ASTM D5185m	>5	<1	0	0			
Vanadium	ppm	ASTM D5185m		0	0	0			
Cadmium	ppm	ASTM D5185m		0	0	0			
ADDITIVES		method	limit/base	current	history1	history2			
Boron	ppm	ASTM D5185m	0	0	0	0			
Barium	ppm	ASTM D5185m	0	0	0	0			
Molybdenum	ppm	ASTM D5185m	0	0	0	0			
Manganese	ppm	ASTM D5185m		0	0	0			
Magnesium	ppm	ASTM D5185m	0	0	0	0			
Calcium	ppm	ASTM D5185m	0	0	0	0			
Phosphorus	ppm	ASTM D5185m	1	3	4	6			
Zinc	ppm	ASTM D5185m	0	3	21	63			
Sulfur	ppm	ASTM D5185m	0	0	15	0			
CONTAMINANTS	;	method	limit/base	current	history1	history2			
Silicon	ppm	ASTM D5185m	>25	<1	<1	<1			
Sodium	ppm	ASTM D5185m		0	0	0			
Potassium	ppm	ASTM D5185m	>20	0	0	<1			
Water	%	ASTM D6304	>0.2	0.039	0.039	0.094			
ppm Water	ppm	ASTM D6304	>2000	398	391	949.6			
FLUID CLEANLIN	IESS	method	limit/base	current	history1	history2			
Particles >4µm		ASTM D7647	>10000	1255	366	396			
Particles >6µm		ASTM D7647	>2500	343	128	99			
Particles >14µm		ASTM D7647	>320	24	16	13			
Particles >21µm		ASTM D7647	>80	5	4	5			
Particles >38µm		ASTM D7647	>20	0	1	0			
Particles >71µm		ASTM D7647	>4	0	0	0			
Oil Cleanliness		ISO 4406 (c)	>20/18/15	17/16/12	16/14/11	16/14/11			
FLUID DEGRADA	ATION	method	limit/base	current	history1	history2			
Acid Number (AN)	mg KOH/g	ASTM D8045	0.05	0.26	0.20	0.35			

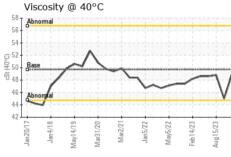


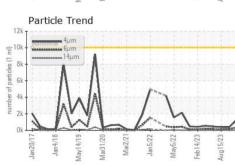
OIL ANALYSIS REPORT

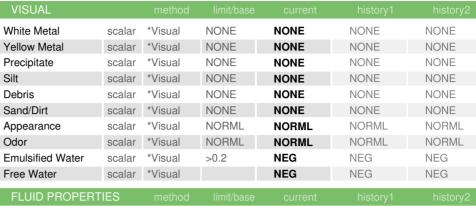













FLUID PROPER	THES	method			riistory i	nistoryz
Visc @ 40°C	cSt	ASTM D445	49.7	48.9	45.0	48.8

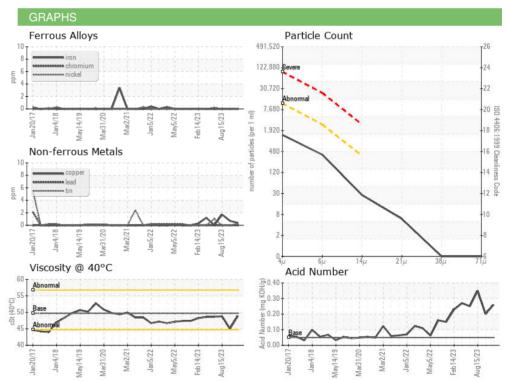
SAMPLE IMAGES

Color

Bottom









Certificate L2367

Laboratory Sample No. Lab Number

Test Package : IND 2

: 06122397 **Unique Number** : 10936548

: WearCheck USA - 501 Madison Ave., Cary, NC 27513 : USPM30454

Received **Tested** Diagnosed

: 19 Mar 2024 : 20 Mar 2024

: 20 Mar 2024 - Doug Bogart

600 SOUTH IOWA AVENUE OTTUMWA, IA US 52501 Contact: LISA PIERCE

lisa pierce@cargill.com

T: (641)683-4741 F: (641)683-4731

JBS-OTTUMWA

To discuss this sample report, contact Customer Service at 1-800-237-1369. * - Denotes test methods that are outside of the ISO 17025 scope of accreditation.

Statements of conformity to specifications are based on the simple acceptance decision rule (JCGM 106:2012)