

# **OIL ANALYSIS REPORT**

EASG101534-0

Component

**Diesel Engine** 

**CHEVRON 15W40 (--- QTS)** 

# Sample Rating Trend



# Recommendation

Resample at the next service interval to monitor. Please specify the component make and model with your next sample.

All component wear rates are normal.

# Contamination

There is no indication of any contamination in the oil.

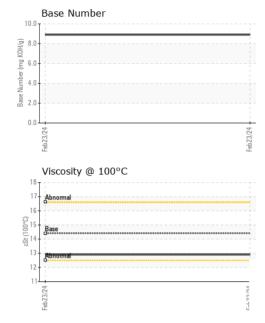
# **Fluid Condition**

The BN result indicates that there is suitable alkalinity remaining in the oil. The condition of the oil is suitable for further service.

				Feb 2024		
SAMPLE INFORM	MATION	method	limit/base	current	history1	history2
	., (11011	Client Info	mmusacc	WC0880978		
Sample Number		Client Info		23 Feb 2024		
Sample Date	hvo	Client Info		3423		
Machine Age	hrs hrs	Client Info		1500		
Oil Age Oil Changed	1115	Client Info				
		Ciletit IIIIO		Changed NORMAL		
Sample Status				-		
CONTAMINATION	V	method	limit/base	current	history1	history2
Fuel		WC Method	>5	<1.0		
Water		WC Method	>0.2	NEG		
Glycol		WC Method		NEG		
WEAR METALS		method	limit/base	current	history1	history2
Iron	ppm	ASTM D5185m	>100	3		
Chromium	ppm	ASTM D5185m	>20	0		
Nickel	ppm	ASTM D5185m	>4	0		
Titanium	ppm	ASTM D5185m		<1		
Silver	ppm	ASTM D5185m	>3	0		
Aluminum	ppm	ASTM D5185m	>20	2		
Lead	ppm	ASTM D5185m	>40	0		
Copper	ppm	ASTM D5185m	>330	2		
Tin	ppm	ASTM D5185m	>15	0		
Vanadium	ppm	ASTM D5185m		<1		
Cadmium	ppm	ASTM D5185m		0		
ADDITIVES		method	limit/base	current	history1	history2
Boron	ppm	ASTM D5185m		333		
Barium	ppm	ASTM D5185m		0		
Molybdenum	ppm	ASTM D5185m		119		
Manganese	ppm	ASTM D5185m		<1		
Magnesium	ppm	ASTM D5185m		655		
Calcium	ppm	ASTM D5185m		1539		
Phosphorus	ppm	ASTM D5185m		735		
Zinc	ppm	ASTM D5185m		872		
Sulfur	ppm	ASTM D5185m		3017		
CONTAMINANTS		method	limit/base	current	history1	history2
Silicon	ppm	ASTM D5185m	>25	4		
Sodium	ppm	ASTM D5185m	>50	4		
Potassium	ppm	ASTM D5185m	>20	<1		
INFRA-RED		method	limit/base	current	history1	history2
Soot %	%	*ASTM D7844	>3	0.1		
Nitration	Abs/cm	*ASTM D7624	>20	5.9		
Sulfation	Abs/.1mm	*ASTM D7415	>30	22.2		
FLUID DEGRADA	TION	method	limit/base	current	history1	history2
Oxidation	Abs/.1mm	*ASTM D7414	>25	16.2		
Base Number (BN)	mg KOH/g	ASTM D2896		8.9		
(2.1)				0.0		




# **OIL ANALYSIS REPORT**



VISUAL		method	limit/base	current	history1	history2
White Metal	scalar	*Visual	NONE	NONE		
Yellow Metal	scalar	*Visual	NONE	NONE		
Precipitate	scalar	*Visual	NONE	NONE		
Silt	scalar	*Visual	NONE	NONE		
Debris	scalar	*Visual	NONE	NONE		
Sand/Dirt	scalar	*Visual	NONE	NONE		
Appearance	scalar	*Visual	NORML	NORML		
Odor	scalar	*Visual	NORML	NORML		
<b>Emulsified Water</b>	scalar	*Visual	>0.2	NEG		
Free Water	scalar	*Visual		NEG		
FLUID PROPERTIES		method	limit/base	current	history1	history2

12.9

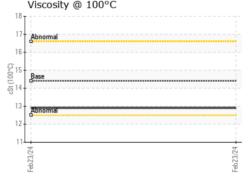
Visc @ 100°C
GRAPHS

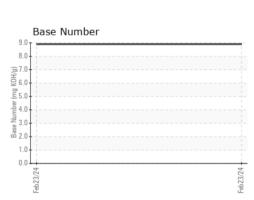


cSt

ASTM D445 14.4

10-	Non-ferrous Metals
8-	copper
6-	un .
udd 4-	
2 -	
0-	reb23/24
	Viscosity @ 1000C







Certificate L2367

Laboratory Sample No.

: WC0880978 Lab Number : 06122938 Unique Number : 10937089 Test Package : FLEET

: WearCheck USA - 501 Madison Ave., Cary, NC 27513 Received : 19 Mar 2024 **Tested** 

: 20 Mar 2024 Diagnosed

: 20 Mar 2024 - Wes Davis

**DOLE FRESH FRUIT** PO BOX 1689 GULFPORT, MS US 39502

Contact: JORDAN JOHNSTON jordan.johnston@dole.com

To discuss this sample report, contact Customer Service at 1-800-237-1369. \* - Denotes test methods that are outside of the ISO 17025 scope of accreditation.

Statements of conformity to specifications are based on the simple acceptance decision rule (JCGM 106:2012)

F: (228)867-2970

T: