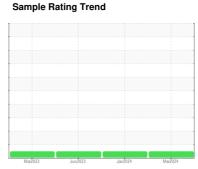


OIL ANALYSIS REPORT

Area [2429] Sandvik EMR 7826880 (S/N 1156)

1 Screw Compressor

KAESER SIGMA (OEM) S-460 (25 GAL)





Recommendation

Resample at the next service interval to monitor. (Customer Sample Comment:

Top Up Amount: 2 GAL)

All component wear rates are normal.

Contamination

There is no indication of any contamination in the component.

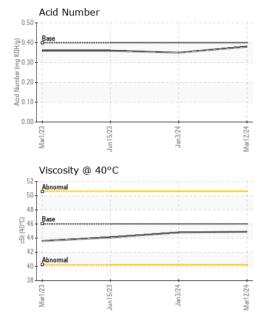
Fluid Condition

The AN level is acceptable for this fluid. The condition of the oil is suitable for further service.

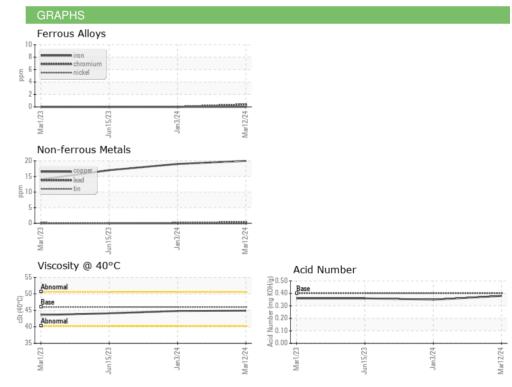
		Mar202	3 Jun2023	Jan 2024 N	1ar2024	
SAMPLE INFORM	MATION	method	limit/base	current	history1	history2
Sample Number		Client Info		WC0915294	WC0863621	WC0825916
Sample Date		Client Info		12 Mar 2024	03 Jan 2024	15 Jun 2023
Machine Age	hrs	Client Info		14738	13685	10785
Oil Age	hrs	Client Info		14738	13685	10785
Oil Changed		Client Info		Oil Added	N/A	N/A
Sample Status				NORMAL	NORMAL	NORMAL
CONTAMINATIO	N	method	limit/base	current	history1	history2
Water		WC Method	>0.05	NEG	NEG	NEG
WEAR METALS		method	limit/base	current	history1	history2
Iron	ppm	ASTM D5185m	>60	0	0	0
Chromium	ppm	ASTM D5185m	>4	<1	0	0
Nickel	ppm	ASTM D5185m	>3	0	0	0
Titanium	ppm	ASTM D5185m	>3	<1	0	0
Silver	ppm	ASTM D5185m	>2	<1	0	0
Aluminum	ppm	ASTM D5185m	>5	3	0	0
Lead	ppm	ASTM D5185m	>10	0	0	0
Copper	ppm	ASTM D5185m	>30	20	19	17
Tin	ppm	ASTM D5185m	>15	<1	<1	0
Vanadium	ppm	ASTM D5185m		<1	0	0
Cadmium	ppm	ASTM D5185m		0	0	0
ADDITIVES		method	limit/base	current	history1	history2
Boron	ppm	ASTM D5185m		0	0	0
Barium	ppm	ASTM D5185m	90	12	<1	0
Molybdenum	ppm	ASTM D5185m		0	0	0
Manganese	ppm	ASTM D5185m		0	<1	0
Magnesium	ppm	ASTM D5185m	90	13	20	0
Calcium	ppm	ASTM D5185m	2	3	2	0
Phosphorus	ppm	ASTM D5185m		3	0	0
Zinc	ppm	ASTM D5185m		4	0	0
Sulfur	ppm	ASTM D5185m		18508	15836	20473
CONTAMINANTS	3	method	limit/base	current	history1	history2
Silicon	ppm	ASTM D5185m	>50	0	0	0
Sodium	ppm	ASTM D5185m		0	6	1
Potassium	ppm	ASTM D5185m	>20	2	<1	0
FLUID DEGRADA	NOITA	method	limit/base	current	history1	history2
Acid Number (AN)	mg KOH/g	ASTM D8045	0.4	0.38	0.35	0.36



OIL ANALYSIS REPORT



VISUAL		method	limit/base	current	history1	history2
White Metal	scalar	*Visual	NONE	NONE	NONE	NONE
Yellow Metal	scalar	*Visual	NONE	NONE	NONE	NONE
Precipitate	scalar	*Visual	NONE	NONE	NONE	NONE
Silt	scalar	*Visual	NONE	NONE	NONE	NONE
Debris	scalar	*Visual	NONE	NONE	NONE	NONE
Sand/Dirt	scalar	*Visual	NONE	NONE	NONE	NONE
Appearance	scalar	*Visual	NORML	NORML	NORML	NORML
Odor	scalar	*Visual	NORML	NORML	NORML	NORML
Emulsified Water	scalar	*Visual	>0.05	NEG	NEG	NEG
Free Water	scalar	*Visual		NEG	NEG	NEG
FLUID PROPERT	TES	method	limit/base	current	history1	history2
Visc @ 40°C	cSt	ASTM D445	46	44.9	44.8	44.1
SAMPLE IMAGES		method	limit/base	current	history1	history2
Color					a	
Bottom						cre







Laboratory Sample No. Lab Number : 06125064

: WC0915294

Tested Unique Number : 10939215 Diagnosed

: WearCheck USA - 501 Madison Ave., Cary, NC 27513 Received : 21 Mar 2024 : 22 Mar 2024

: 24 Mar 2024 - Don Baldridge

ELEVATED INDUSTRIAL SOLUTIONS - EIS

302 HUGHES ST FOUNTAIN INN, SC

US 29644 Contact: DARRIN WARD

F: (864)862-7653

Test Package : IND 2 Certificate L2367 To discuss this sample report, contact Customer Service at 1-800-237-1369.

dward@elevatedindustrial.com T:

* - Denotes test methods that are outside of the ISO 17025 scope of accreditation.

Statements of conformity to specifications are based on the simple acceptance decision rule (JCGM 106:2012)