

# **OIL ANALYSIS REPORT**

Sample Rating Trend



## VACUUM 6A (S/N FM362020) Component

Pump Fluid USPI VAC 100 (--- GAL)

#### Recommendation

Resample at the next service interval to monitor.

#### Wear

All component wear rates are normal.

#### Contamination

There is no indication of any contamination in the component. The amount and size of particulates present in the system is acceptable.

### Fluid Condition

The AN level is acceptable for this fluid. The condition of the oil is suitable for further service.



SAMPLE INFORM	<b>/IATION</b>	method	limit/base	current	history1	history2
Sample Number		Client Info		USPM36959	USPM31572	USPM29683
Sample Date		Client Info		25 Mar 2024	18 Dec 2023	12 Sep 2023
Machine Age	hrs	Client Info		0	0	0
Oil Age	hrs	Client Info		0	0	0
Oil Changed		Client Info		N/A	N/A	N/A
Sample Status				NORMAL	NORMAL	ATTENTION
WEAR METALS		method	limit/base	current	history1	history2
Iron	ppm	ASTM D5185m	>90	0	0	<1
Chromium	ppm	ASTM D5185m	>5	<1	0	0
Nickel	ppm	ASTM D5185m	>5	<1	<1	0
Titanium	ppm	ASTM D5185m	>3	0	0	0
Silver	ppm	ASTM D5185m	>3	0	0	0
Aluminum	ppm	ASTM D5185m	>7	<1	<1	0
Lead	ppm	ASTM D5185m	>12	0	0	0
Copper	ppm	ASTM D5185m	>30	0	0	0
Tin	ppm	ASTM D5185m	>9	<1	<1	<1
Antimony	ppm	ASTM D5185m				
Vanadium	ppm	ASTM D5185m		0	0	<1
Cadmium	ppm	ASTM D5185m		0	0	<1
ADDITIVES		method	limit/base	current	history1	history2
Boron	ppm	ASTM D5185m	0	0	0	0
Barium	ppm	ASTM D5185m	0	0	0	0
Molybdenum	ppm	ASTM D5185m	0	0	0	0
Manganese	ppm	ASTM D5185m		0	<1	<1
Magnesium	ppm	ASTM D5185m	0	0	2	0
Calcium	ppm	ASTM D5185m	0	0	1	0
Phosphorus	ppm	ASTM D5185m	1800	576	634	580
Zinc	ppm	ASTM D5185m	0	0	0	0
Sulfur	ppm	ASTM D5185m	0	0	19	0
CONTAMINANTS	;	method	limit/base	current	history1	history2
Silicon	ppm	ASTM D5185m	>60	2	3	2
Sodium	ppm	ASTM D5185m		0	0	0
Potassium	ppm	ASTM D5185m	>20	<1	<1	3
Water	%	ASTM D6304	>.1	0.012	0.015	0.056
ppm Water	ppm	ASTM D6304	>1000	124	154	569.2
FLUID CLEANLIN		method	limit/base	current	history1	history2
FLUID CLEANLIN Particles >4µm		method ASTM D7647			history1 1629	
			limit/base >5000	current		history2
Particles >4µm		ASTM D7647	limit/base >5000	current 1287	1629	history2 5676
Particles >4μm Particles >6μm		ASTM D7647 ASTM D7647	limit/base >5000 >1300 >160	current 1287 383	1629 358	history2 5676 1233
Particles >4μm Particles >6μm Particles >14μm		ASTM D7647 ASTM D7647 ASTM D7647	limit/base >5000 >1300 >160	current 1287 383 32	1629 358 21	history2 5676 1233 48
Particles >4µm Particles >6µm Particles >14µm Particles >21µm		ASTM D7647 ASTM D7647 ASTM D7647 ASTM D7647	limit/base >5000 >1300 >160 >40 >10	current 1287 383 32 8	1629 358 21 6	history2 5676 1233 48 9

FLUID DEGRADATION method limit/base Acid Number (AN)

mg KOH/g ASTM D8045 0.05

0.084 0.089

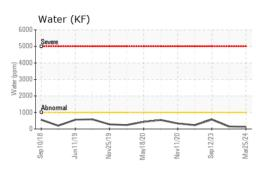
Report Id: CARDOD [WUSCAR] 06133336 (Generated: 04/02/2024 17:46:38) Rev: 1

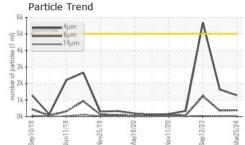
Contact/Location: SERVICE MANAGER - CARDOD

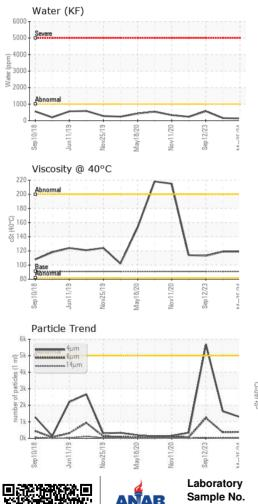
0.089



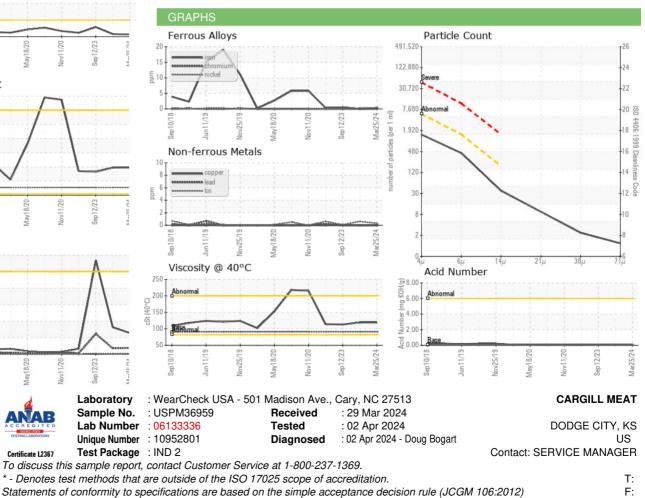
# **OIL ANALYSIS REPORT**







VISUAL		method	limit/base	current	history1	history2
White Metal	scalar	*Visual	NONE	NONE	NONE	NONE
Yellow Metal	scalar	*Visual	NONE	NONE	NONE	NONE
Precipitate	scalar	*Visual	NONE	NONE	NONE	NONE
Silt	scalar	*Visual	NONE	NONE	NONE	NONE
Debris	scalar	*Visual	NONE	NONE	NONE	NONE
Sand/Dirt	scalar	*Visual	NONE	NONE	NONE	NONE
Appearance	scalar	*Visual	NORML	NORML	NORML	NORML
Odor	scalar	*Visual	NORML	NORML	NORML	NORML
Emulsified Water	scalar	*Visual	>.1	NEG	NEG	NEG
Free Water	scalar	*Visual		NEG	NEG	NEG
FLUID PROPERT	IES	method	limit/base	current	history1	history2
Visc @ 40°C	cSt	ASTM D445	91	119	119	113
SAMPLE IMAGES	5	method	limit/base	current	history1	history2
Color						
Bottom						



Contact/Location: SERVICE MANAGER - CARDOD