

OIL ANALYSIS REPORT

Sample Rating Trend





Vacuum Pump Fluid USPI VAC 100 (--- GAL)

DIAGNOSIS

Recommendation

Resample at the next service interval to monitor.

Wear

All component wear rates are normal.

Contamination

There is no indication of any contamination in the oil. The amount and size of particulates present in the system are acceptable.

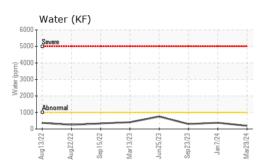
Fluid Condition

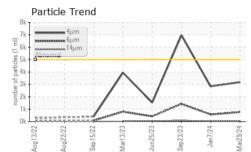
The AN level is acceptable for this fluid. The condition of the oil is suitable for further service.

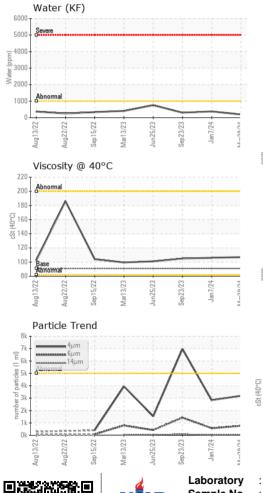
SAMPLE INFORM	ΛΑΤΙΟΝ	method	limit/base	current	history1	history2
Sample Number		Client Info		USPM36578	USPM30562	USPM29734
Sample Date		Client Info		29 Mar 2024	07 Jan 2024	23 Sep 2023
Machine Age	hrs	Client Info		0	0	0
Oil Age	hrs	Client Info		0	0	0
Oil Changed		Client Info		N/A	N/A	N/A
Sample Status				NORMAL	NORMAL	ATTENTION
WEAR METALS		method	limit/base	current	history1	history2
Iron	ppm	ASTM D5185m	>20	4	9	2
Chromium	ppm	ASTM D5185m	>20	<1	<1	0
Nickel	ppm	ASTM D5185m	>20	0	<1	0
Titanium	ppm	ASTM D5185m		0	<1	0
Silver	ppm	ASTM D5185m		0	0	0
Aluminum	ppm	ASTM D5185m	>20	۰ <1	2	2
Lead		ASTM D5185m	>20	0	<1	0
	ppm	ASTM D5185m	>20	0	<1	0
Copper	ppm			-		<1
Tin	ppm	ASTM D5185m	>20	<1	<1	
Vanadium Cadmium	ppm ppm	ASTM D5185m ASTM D5185m		0	0 <1	0
ADDITIVES	ppm	method	limit/base	current	history1	history2
Boron	nom	ASTM D5185m		0	<1	0
	ppm			0	0	0
Barium Makukalan yang	ppm	ASTM D5185m				
Molybdenum	ppm	ASTM D5185m	0	0	<1	0
Manganese	ppm	ASTM D5185m		<1	<1	0
Magnesium	ppm	ASTM D5185m	0	<1	<1	0
Calcium	ppm	ASTM D5185m	0	4	9	9
Phosphorus	ppm	ASTM D5185m	1800	537	293	- 46
Zinc	ppm	ASTM D5185m	0	6	35	16
Sulfur	ppm	ASTM D5185m	0	28	0	73
CONTAMINANTS	\$	method	limit/base	current	history1	history2
Silicon	ppm	ASTM D5185m	>15	2	1	<1
Sodium	ppm	ASTM D5185m		2	17	13
Potassium	ppm	ASTM D5185m	>20	0	1	0
Water	%	ASTM D6304		0.019	0.037	0.029
ppm Water	ppm	ASTM D6304	>1000	194	376	298.7
FLUID CLEANLIN	IESS	method	limit/base	current	history1	history2
Particles >4µm		ASTM D7647	>5000	3188	2834	6968
Particles >6µm		ASTM D7647	>1300	767	573	1428
Particles >14µm		ASTM D7647	>160	34	30	83
Particles >21µm		ASTM D7647	>40	8	8	18
Particles >38µm		ASTM D7647	>10	0	0	1
Particles >71µm		ASTM D7647	>3	0	0	0
Oil Cleanliness		ISO 4406 (c)	>19/17/14	19/17/12	19/16/12	20/18/14
FLUID DEGRADA	ATION	method	limit/base	current	history1	history2
Acid Number (AN)	mg KOH/g	ASTM D8045	0.05	0.57	1.26	1.12
. ,						



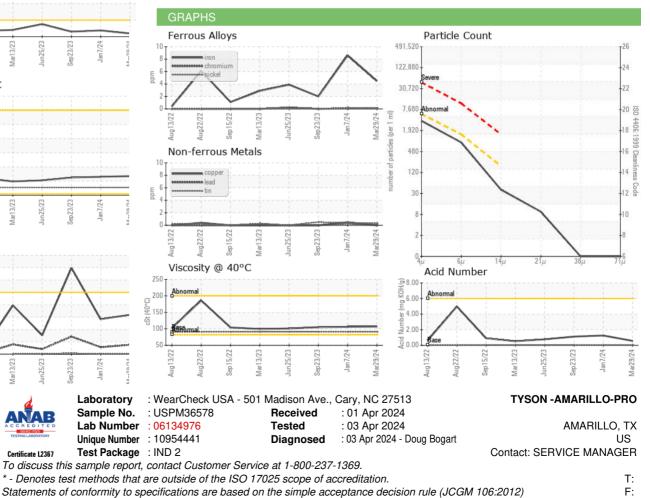
OIL ANALYSIS REPORT







VISUAL		method	limit/base	current	history1	history2
White Metal	scalar	*Visual	NONE	NONE	NONE	NONE
Yellow Metal	scalar	*Visual	NONE	NONE	NONE	NONE
Precipitate	scalar	*Visual	NONE	NONE	NONE	NONE
Silt	scalar	*Visual	NONE	NONE	NONE	NONE
Debris	scalar	*Visual	NONE	NONE	NONE	NONE
Sand/Dirt	scalar	*Visual	NONE	NONE	NONE	NONE
Appearance	scalar	*Visual	NORML	NORML	NORML	NORML
Odor	scalar	*Visual	NORML	NORML	NORML	NORML
Emulsified Water	scalar	*Visual	>.1	NEG	NEG	NEG
Free Water	scalar	*Visual		NEG	NEG	NEG
FLUID PROPERT	IES	method	limit/base	current	history1	history2
Visc @ 40°C	cSt	ASTM D445	91	107	106	105
SAMPLE IMAGES	S	method	limit/base	current	history1	history2
Color				Va	A REAL	
Bottom						



麗

Contact/Location: SERVICE MANAGER ? - TYSAMAPRO