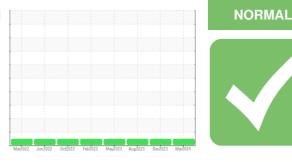


OIL ANALYSIS REPORT

Sample Rating Trend



Machine Id

FS ELLIOTT COMP 1 - ELEVATE TEXTILES (S/N B7ET2E143) Component Compressor Fluid **DIAMOND BLUE (--- GAL)**

Recommendation

Resample at the next service interval to monitor.

Wear

All component wear rates are normal.

Contamination

MPC (Membrane Patch Colorimetry) test indicates acceptable levels of varnish present. There is no indication of any contamination in the oil.

Fluid Condition

The AN level is acceptable for this fluid. The condition of the oil is suitable for further service.

SAMPLE INFORM	1ATION	method	limit/base	current	history1	history2
Sample Number		Client Info		WC0903376	WC0844710	WC0781045
Sample Date		Client Info		28 Mar 2024	08 Dec 2023	04 Aug 2023
Machine Age	hrs	Client Info		36036	33629	30814
Oil Age	hrs	Client Info		18078	15670	12855
Oil Changed		Client Info		N/A	N/A	N/A
Sample Status				NORMAL	NORMAL	NORMAL
CONTAMINATION	١	method	limit/base	current	history1	history2
Water		WC Method	>0.1	NEG	NEG	NEG
WEAR METALS		method	limit/base	current	history1	history2
Iron	ppm	ASTM D5185m	>50	2	0	0
Chromium	ppm	ASTM D5185m	>10	0	0	0
Nickel	ppm	ASTM D5185m		0	<1	<1
Titanium	ppm	ASTM D5185m		0	0	0
Silver	ppm	ASTM D5185m		0	0	<1
Aluminum	ppm	ASTM D5185m	>25	0	<1	0
Lead	ppm	ASTM D5185m	>25	0	0	<1
Copper	ppm	ASTM D5185m	>50	0	0	0
Tin	ppm		>15	<1	<1	0
Vanadium	ppm	ASTM D5185m		0	0	0
Cadmium	ppm	ASTM D5185m		0	0	0
ADDITIVES		method	limit/base	current	history1	history2
Boron	ppm	ASTM D5185m		0	0	0
Barium	ppm	ASTM D5185m		422	412	408
Molybdenum	ppm	ASTM D5185m		0	0	0
Manganese	ppm	ASTM D5185m		0	0	0
Magnesium	ppm	ASTM D5185m		0	2	0
Calcium	ppm	ASTM D5185m		4	6	0
Phosphorus	ppm	ASTM D5185m		22	22	17
Zinc	ppm	ASTM D5185m		0	0	0
Sulfur	ppm	ASTM D5185m		248	211	229
CONTAMINANTS		method	limit/base	current	history1	history2
Silicon	ppm	ASTM D5185m	>25	<1	<1	<1
Sodium	ppm	ASTM D5185m		10	11	10
Potassium	ppm	ASTM D5185m	>20	0	1	0
FLUID DEGRADA	TION	method	limit/base	current	history1	history2
Acid Number (AN)	mg KOH/g	ASTM D8045		0.24	0.22	0.24
MPC Varnish Potential	Scale	ASTM D7843	>15	2	4	5



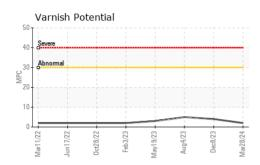
ŝ 35

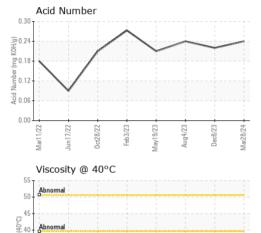
30

25

Mar11/22

OIL ANALYSIS REPORT





Oct28/22

Jun17/22

Feb3/23 -


Aug4/23

/ay19/23

Dec8/23

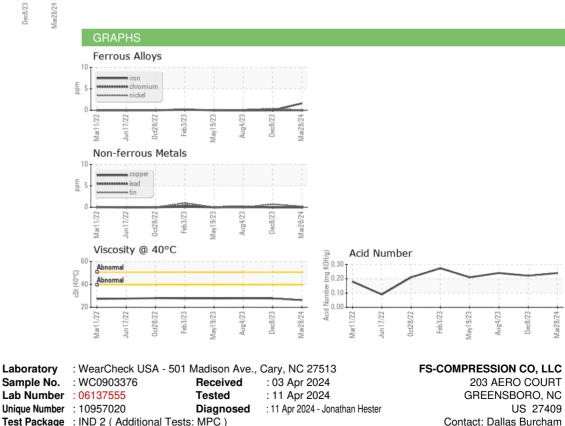
VISUAL		method	limit/base	current	history1	history2
White Metal	scalar	*Visual	NONE	NONE	NONE	NONE
Yellow Metal	scalar	*Visual	NONE	NONE	NONE	NONE
Precipitate	scalar	*Visual	NONE	NONE	NONE	NONE
Silt	scalar	*Visual	NONE	NONE	NONE	NONE
Debris	scalar	*Visual	NONE	NONE	NONE	NONE
Sand/Dirt	scalar	*Visual	NONE	NONE	NONE	NONE
Appearance	scalar	*Visual	NORML	NORML	NORML	NORML
Odor	scalar	*Visual	NORML	NORML	NORML	NORML
Emulsified Water	scalar	*Visual	>0.1	NEG	NEG	NEG
Free Water	scalar	*Visual		NEG	NEG	NEG
FLUID PROPERT	IES	method	limit/base	current	history1	history2
Visc @ 40°C	cSt	ASTM D445		26.2	27.7	27.8
SAMPLE IMAGES		method	limit/base	current	history1	history2

Color



Bottom

MPC



Test Package : IND 2 (Additional Tests: MPC)

To discuss this sample report, contact Customer Service at 1-800-237-1369.

* - Denotes test methods that are outside of the ISO 17025 scope of accreditation.

Statements of conformity to specifications are based on the simple acceptance decision rule (JCGM 106:2012)

Report Id: AIRGREWC [WUSCAR] 06137555 (Generated: 04/11/2024 11:37:21) Rev: 1


Certificate 12367

Contact/Location: Dallas Burcham - AIRGREWC

dallas.burcham@fs-compression.com

T: (336)605-9622

F: (336)605-9844





Report Id: AIRGREWC [WUSCAR] 06137555 (Generated: 04/11/2024 11:37:25) Rev: 1

Contact/Location: Dallas Burcham - AIRGREWC Page 3 of 4

This page left intentionally blank