

OIL ANALYSIS REPORT

Sample Rating Trend







NH3 Compressor CARCA H-10

Refrigeration Compressor

USPI 1009-68 SC (--- GAL)

DIAGNOSIS

Recommendation

Resample at the next service interval to monitor.

Wear

All component wear rates are normal.

Contamination

There is no indication of any contamination in the oil. The amount and size of particulates present in the system are acceptable.

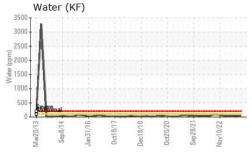
Fluid Condition

An increase in the AN level is noted. Confirmed. The AN level is acceptable for this fluid. The condition of the oil is suitable for further service.

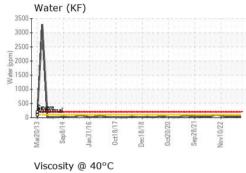
		w2013 Sep20	14 Jan 2016 Oct2017	Dec2018 Oct2020 Sep2021 N	lov2022	
SAMPLE INFORM	MOITAN	method	limit/base	current	history1	history2
Sample Number		Client Info		USP0008006	USP0005069	USP243270
Sample Date		Client Info		04 Apr 2024	15 Jan 2024	30 Jul 2023
Machine Age	hrs	Client Info		0	0	0
Oil Age	hrs	Client Info		0	0	0
Oil Changed		Client Info		N/A	N/A	N/A
Sample Status				NORMAL	ATTENTION	ATTENTION
WEAR METALS		method	limit/base	current	history1	history2
Iron	ppm	ASTM D5185m	>8	24	22	26
Chromium	ppm	ASTM D5185m	>2	0	0	0
Nickel	ppm	ASTM D5185m		0	0	0
Titanium	ppm	ASTM D5185m		<1	0	0
Silver	ppm	ASTM D5185m	>2	0	0	0
Aluminum	ppm	ASTM D5185m	>3	<1	1	<1
Lead	ppm	ASTM D5185m	>2	0	0	0
Copper	ppm	ASTM D5185m	>8	2	2	2
Tin	ppm	ASTM D5185m	>4	<1	0	0
Vanadium	ppm	ASTM D5185m		0	0	0
Cadmium	ppm	ASTM D5185m		0	0	0
ADDITIVES		method	limit/base	current	history1	history2
Boron	ppm	ASTM D5185m		0	0	0
Barium	ppm	ASTM D5185m		0	0	0
Molybdenum	ppm	ASTM D5185m		0	0	0
Manganese	ppm	ASTM D5185m		<1	0	<1
Magnesium	ppm	ASTM D5185m		<1	<1	0
Calcium	ppm	ASTM D5185m		0	6	4
Phosphorus	ppm	ASTM D5185m		0	0	0
Zinc	ppm	ASTM D5185m		11	36	67
Sulfur	ppm	ASTM D5185m	50	2366	2241	2238
CONTAMINANTS		method	limit/base	current	history1	history2
Silicon	ppm	ASTM D5185m	>15	0	<1	<1
Sodium	ppm	ASTM D5185m		0	0	0
Potassium	ppm	ASTM D5185m	>20	<1	<1	<1
Water	%	ASTM D6304	>0.01	0.002	0.004	0.002
ppm Water	ppm	ASTM D6304	>100	24	40	23.5
FLUID CLEANLIN	ESS	method	limit/base	current	history1	history2
Particles >4µm		ASTM D7647		13185	20565	10078
Particles >6µm		ASTM D7647	>2500	2413	4388	1778
Particles >14μm		ASTM D7647	>320	81	128	50
Particles >21µm		ASTM D7647	>80	16	20	11
Particles >38µm		ASTM D7647	>20	0	1	0
Particles >71µm		ASTM D7647	>4	0	0	0
Oil Cleanliness		ISO 4406 (c)	>/18/15	21/18/14	22/19/14	21/18/13
FLUID DEGRADA	TION	method	limit/base	current	history1	history2
Acid Number (AN)	mg KOH/g	ASTM D974	0.005	0.123	0.097	0.137

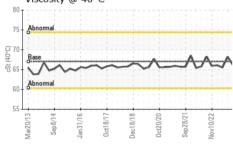


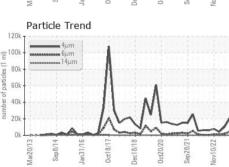
OIL ANALYSIS REPORT



Par 120k _T	ticle T	rend				nançan		
<u>≘</u> 100k -	4µ 6µ 14;	m	1					
80k +			A					
E 60k			-11-		A			
80k - 60k - 40k - 40k - 40k			11		Λ.			
E 20k			1	1	AF	_^		^
Ok Lines		A_	V		17	-		-
Mar20/13	Sep8/14	Jan31/16	Oct18/17	Dec18/18	0/20	Sep28/21	0/22	
Mark	Sep	Jan	Oct	Decl	Oct20/2	Sep	Nov10/2	







VISUAL		method				history2
White Metal	scalar	*Visual	NONE	NONE	NONE	NONE
Yellow Metal	scalar	*Visual	NONE	NONE	NONE	NONE
Precipitate	scalar	*Visual	NONE	NONE	NONE	NONE
Silt	scalar	*Visual	NONE	NONE	NONE	NONE
Debris	scalar	*Visual	NONE	NONE	NONE	NONE
Sand/Dirt	scalar	*Visual	NONE	NONE	NONE	NONE
Appearance	scalar	*Visual	NORML	NORML	NORML	NORML
Odor	scalar	*Visual	NORML	NORML	NORML	NORML
Emulsified Water	scalar	*Visual	>0.01	NEG	NEG	NEG
Free Water	scalar	*Visual		NEG	NEG	NEG
FLUID PROPERT	TIEC	method	limit/hase	current	history1	hietory2

I LOID I HOI LITT	ILO					
Visc @ 40°C	cSt	ASTM D445	67	66.2	68.2	65.5

SAMPLE IMAGES	method		history2

Color





	rous A	lloys							ticle Count			
	iro	1						491,520				
	eneman chr		^				1 4	122,880 -				
^	1		1	. /	~	<u> </u>		30,720				
00	4		2	Ä	A.	21	72	- 〒 7,680	1			
Mar20/13	Sep8/14	Jan31/16	Oct18/17.	Dec18/18	0ct20/20	Sep28/21	Nov10/22	直 1,920-	1	`		
Nor	n-ferro	ous M	letals					1,920 480 120 120 120 120 120 120 120 120 120 12	/			
_	cop	oper]						120-				
	eccess tin							图 30		1		
~	AA	N		2	~		~~	8 Shreet	mal			
Mar20/13	Sep8/14.	Jan31/16	Oct18/17	Dec18/18	Oct20/20	Sep28/21	Nov10/22	2-				
	cosity	15		Dec	00	S	Nov	0 _{4µ} Acid	6μ d Number	14μ 21	μ 38μ	7
Abno	ormal							®0.15 ₩				
Base	~			-	<u> </u>	^	<u> </u>	0.00 Passes 3 3 3 3 3 3 3 3 3 3 3 3 3 3 3 3 3 3	0.5			N
			1					Base Base			ング	
Mar20/13 +	Sep8/14 -	Jan31/16 -	Oct18/17	Dec18/18 +	0ct20/20	Sep28/21-	Nov10/22 +	Mar20/13 de	Sep8/14 Jan31/16	Oct18/17	Oct20/20	Mov10/72





Certificate 12367

Laboratory Sample No.

: USP0008006 Lab Number : 06139945 Unique Number : 10964753

: WearCheck USA - 501 Madison Ave., Cary, NC 27513 Received : 05 Apr 2024 **Tested** : 08 Apr 2024

Diagnosed

: 08 Apr 2024 - Doug Bogart

Test Package : IND 2 To discuss this sample report, contact Customer Service at 1-800-237-1369.

* - Denotes test methods that are outside of the ISO 17025 scope of accreditation.

T: (573)796-7154 Statements of conformity to specifications are based on the simple acceptance decision rule (JCGM 106:2012) F: (573)796-3661

CARGILL-CALIFORNIA

1001 E. SMITH STREET

Contact: REFRIGERATION DEPT.

CALIFORNIA, MO

US 65018