

# **OIL ANALYSIS REPORT**

# Sample Rating Trend

## NORMAL





Byron Center CAT 1 BYCM01BE

Biogas Engine

CHEVRON HDAX 9500 GAS ENGINE OIL 40 (--- GAL)

## DIAGNOSIS

### Recommendation

Resample at the next service interval to monitor.

#### Wear

All component wear rates are normal.

#### Contamination

There is no indication of any contamination in the oil

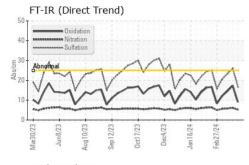
## **Fluid Condition**

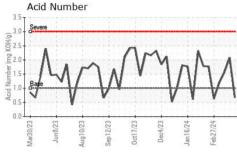
The BN result indicates that there is suitable alkalinity remaining in the oil. The AN level is acceptable for this fluid. The condition of the oil is suitable for further service.

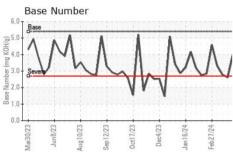
SAMPLE INFORM	IATION	method	limit/base	current	history1	history2
Sample Number		Client Info		WC0640330	WC0877088	WC0877090
Sample Date		Client Info		04 Apr 2024	25 Mar 2024	15 Mar 2024
Machine Age	hrs	Client Info		87096	86858	86629
Oil Age	hrs	Client Info		54	645	416
Oil Changed		Client Info		N/A	N/A	N/A
Sample Status				NORMAL	SEVERE	NORMAL
CONTAMINATION	V	method	limit/base	current	history1	history2
Fuel		WC Method	>4.0	<1.0	<1.0	<1.0
Water		WC Method		NEG	NEG	NEG
Glycol		WC Method		NEG	NEG	NEG
WEAR METALS		method	limit/base	current	history1	history2
Iron	ppm	ASTM D5185m	>14	<1	6	2
Chromium	ppm	ASTM D5185m	>3	0	0	0
Nickel	ppm	ASTM D5185m		0	0	0
Titanium	ppm	ASTM D5185m		0	0	0
Silver	ppm	ASTM D5185m		0	0	0
Aluminum	ppm	ASTM D5185m	>5	<1	3	2
Lead	ppm	ASTM D5185m	>8	0	0	1
Copper	ppm	ASTM D5185m		0	2	1
Tin	ppm	ASTM D5185m	>3	<1	<u>4</u>	3
Vanadium	ppm	ASTM D5185m	70	0	0	0
Cadmium	ppm	ASTM D5185m		0	0	0
ADDITIVES	la la	method	limit/base	current	history1	history2
Boron	nnm	ASTM D5185m		4	2	3
	ppm	ASTM D5185m		0		0
Barium	ppm			1	0	1
Molybdenum	ppm	ASTM D5185m		-	2	
Manganese	ppm	ASTM D5185m		0	0	0
Magnesium	ppm	ASTM D5185m		3	31	19
Calcium	ppm	ASTM D5185m		1781	1901	1830
Phosphorus	ppm	ASTM D5185m		254	316	272
Zinc	ppm	ASTM D5185m		301	388	319
Sulfur	ppm	ASTM D5185m ASTM D5185m		301 2647	388 3767	319 3549
-	ppm		limit/base			3549
Sulfur	ppm	ASTM D5185m	limit/base >180	2647	3767	3549
Sulfur CONTAMINANTS	ppm	ASTM D5185m method		2647 current	3767 history1	3549 history2
Sulfur  CONTAMINANTS  Silicon	ppm	ASTM D5185m  method  ASTM D5185m	>180	2647 current	3767 history1 ▲ 194	3549 history2
Sulfur CONTAMINANTS Silicon Sodium	ppm ppm ppm	ASTM D5185m  method  ASTM D5185m  ASTM D5185m	>180 >20	2647 current 38 <1	3767 history1  ▲ 194 <1	3549 history2 138 1
Sulfur  CONTAMINANTS Silicon Sodium Potassium	ppm ppm ppm	ASTM D5185m  method  ASTM D5185m  ASTM D5185m  ASTM D5185m	>180 >20 >20	2647	3767 history1  ▲ 194 <1 2	3549 history2 138
Sulfur  CONTAMINANTS Silicon Sodium Potassium  INFRA-RED	ppm ppm ppm ppm	ASTM D5185m  method  ASTM D5185m  ASTM D5185m  ASTM D5185m  method	>180 >20 >20	2647	3767 history1  ▲ 194 <1 2 history1	3549 history2 138 1 0 history2
Sulfur  CONTAMINANTS Silicon Sodium Potassium  INFRA-RED Soot % Nitration	ppm ppm ppm ppm	ASTM D5185m  method  ASTM D5185m  ASTM D5185m  ASTM D5185m  method  *ASTM D7844	>180 >20 >20	2647  current 38 <1 0  current	3767 history1  ▲ 194 <1 2 history1 0.1	3549 history2 138 1 0 history2 0
Sulfur  CONTAMINANTS Silicon Sodium Potassium  INFRA-RED Soot %	ppm ppm ppm ppm Abs/cm Abs/.1mm	ASTM D5185m  method  ASTM D5185m  ASTM D5185m  ASTM D5185m  method  *ASTM D7844  *ASTM D7624	>180 >20 >20	2647	3767 history1  ▲ 194 <1 2 history1  0.1 6.1	3549 history2 138 1 0 history2 0 5.8
Sulfur  CONTAMINANTS Silicon Sodium Potassium INFRA-RED Soot % Nitration Sulfation	ppm ppm ppm ppm Abs/cm Abs/.1mm	ASTM D5185m method ASTM D5185m ASTM D5185m ASTM D5185m method *ASTM D7844 *ASTM D7624 *ASTM D7415	>180 >20 >20 >20 limit/base	2647  current  38  <1 0  current  0  5.2  16.9	3767 history1  ▲ 194 <1 2 history1  0.1 6.1 26.0	3549 history2 138 1 0 history2 0 5.8 23.3
Sulfur  CONTAMINANTS Silicon Sodium Potassium INFRA-RED Soot % Nitration Sulfation FLUID DEGRADA	ppm ppm ppm ppm Abs/cm Abs/.1mm	ASTM D5185m  method  ASTM D5185m  ASTM D5185m  ASTM D5185m  method  *ASTM D7844  *ASTM D7624  *ASTM D7415  method  *ASTM D7414	>180 >20 >20 >20 limit/base	2647	3767 history1  ▲ 194 <1 2 history1  0.1 6.1 26.0 history1	3549 history2 138 1 0 history2 0 5.8 23.3 history2

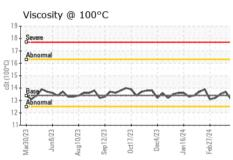


# **OIL ANALYSIS REPORT**





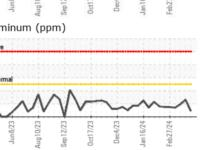


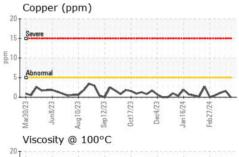


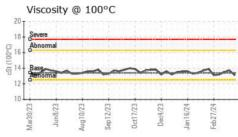
VISUAL		method	limit/base	current	history1	history2
White Metal	scalar	*Visual	NONE	NONE	NONE	NONE
Yellow Metal	scalar	*Visual	NONE	NONE	NONE	NONE
Precipitate	scalar	*Visual	NONE	NONE	NONE	NONE
Silt	scalar	*Visual	NONE	NONE	NONE	NONE
Debris	scalar	*Visual	NONE	NONE	NONE	NONE
Sand/Dirt	scalar	*Visual	NONE	NONE	NONE	NONE
Appearance	scalar	*Visual	NORML	NORML	NORML	NORML
Odor	scalar	*Visual	NORML	NORML	NORML	NORML
<b>Emulsified Water</b>	scalar	*Visual		NEG	NEG	NEG
Free Water	scalar	*Visual		NEG	NEG	NEG

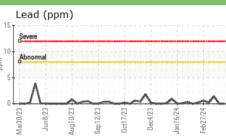
FLUID PROPER	HES	method			history1	history2
Visc @ 100°C	cSt	ASTM D445	13.4	13.1	13.7	13.5

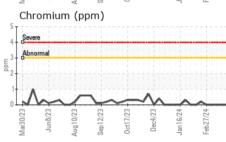
Seve	ere			4	-		
Abn	ormal			11	1		
0+		1	1	IV	1//		
5- 1	\ ~		11	1.	VI		
1	~	V	V		' ]		~
Mar30/23	Jun8/23	0/23	2/23	7/23	4/23	Jan 16/24	7/24
CO	=	FD	Sep1	Det	8	-	-eb27/

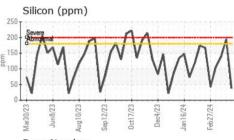


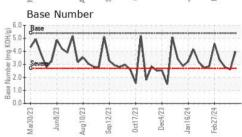
















Certificate 12367

Laboratory Sample No.

Test Package : MOB 2

: WC0640330 Lab Number : 06141526 Unique Number : 10966334

: WearCheck USA - 501 Madison Ave., Cary, NC 27513 Received : 08 Apr 2024 **Tested** 

: 09 Apr 2024 Diagnosed : 10 Apr 2024 - Sean Felton **EDL NA Recips-Byron Center** 

Byron Center Powerstation, 10310 South Kent Road Byron Center, MI US 49315

Contact: Jake Ripke Jake.Ripke@edlenergy.com

To discuss this sample report, contact Customer Service at 1-800-237-1369. \* - Denotes test methods that are outside of the ISO 17025 scope of accreditation.

Statements of conformity to specifications are based on the simple acceptance decision rule (JCGM 106:2012)

T:

F: