

OIL ANALYSIS REPORT

Sample Rating Trend







Machine Id BRCM02BE (S/N GZJ00357)

Biogas Engine

CHEVRON HDAX 9500 GAS ENGINE OIL 40 (--- GAL)

DIAGNOSIS

Recommendation

Resample at the next service interval to monitor.

Wear

All component wear rates are normal.

Contamination

There is no indication of any contamination in the oil

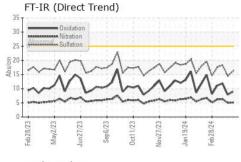
Fluid Condition

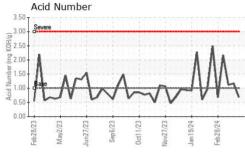
The BN result indicates that there is suitable alkalinity remaining in the oil. The AN level is acceptable for this fluid. The condition of the oil is acceptable for the time in service.

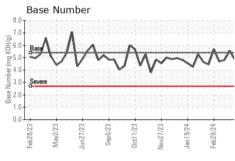
SAMPLE INFORM	/ATION	method	limit/base	current	history1	history2
	717 (1101)		IIIIII Dasc			
Sample Number		Client Info		WC0760866	WC0760876	WC0760881
Sample Date		Client Info		05 Apr 2024	29 Mar 2024	21 Mar 2024
Machine Age	hrs	Client Info		74609	74486	74310
Oil Age	hrs	Client Info		124	0	421
Oil Changed		Client Info		Not Changd	Not Changd	Not Changd
Sample Status				NORMAL	NORMAL	NORMAL
CONTAMINATIO	N	method	limit/base	current	history1	history2
Fuel		WC Method	>4.0	<1.0	<1.0	<1.0
Water		WC Method		NEG	NEG	NEG
Glycol		WC Method		NEG	NEG	NEG
WEAR METALS		method	limit/base	current	history1	history2
Iron	ppm	ASTM D5185m	>14	0	0	2
Chromium	ppm	ASTM D5185m	>3	0	0	0
Nickel	ppm	ASTM D5185m		0	0	<1
Titanium	ppm	ASTM D5185m		0	0	0
Silver	ppm	ASTM D5185m		0	0	0
Aluminum	ppm	ASTM D5185m	>5	1	1	2
Lead	ppm	ASTM D5185m	>8	0	0	1
Copper	ppm	ASTM D5185m		<1	0	2
Tin	ppm	ASTM D5185m	>3	2	<1	4
Vanadium	ppm	ASTM D5185m		0	0	0
Cadmium	ppm	ASTM D5185m		0	0	0
ADDITIVES	1-1-	method	limit/base	current	history1	history2
			mmbasc		· · · · · · · · · · · · · · · · · · ·	· ·
Boron	ppm	ASTM D5185m		7	8	12
Barium	ppm	ASTM D5185m		0	0	0
Molybdenum	ppm	ASTM D5185m		8	6	11
Manganese	ppm	ASTM D5185m		<1	<1	<1
Magnesium	ppm	ASTM D5185m		34	28	40
Calcium	ppm	ASTM D5185m		1721	1686	1764
Phosphorus	ppm	ASTM D5185m		294	292	319
Zinc						
-	ppm	ASTM D5185m		359	345	388
-	ppm	ASTM D5185m ASTM D5185m		359 1337	345 1770	388 2084
-	ppm		limit/base			2084
Sulfur CONTAMINANTS	ppm	ASTM D5185m	limit/base >180	1337	1770	2084
Sulfur CONTAMINANTS Silicon	ppm	ASTM D5185m method		1337 current	1770 history1	2084 history2
Sulfur CONTAMINANTS Silicon Sodium	ppm ppm	ASTM D5185m method ASTM D5185m	>180	1337 current 70	1770 history1 23	2084 history2
Sulfur CONTAMINANTS Silicon Sodium	ppm ppm ppm	ASTM D5185m method ASTM D5185m ASTM D5185m	>180 >20	1337 current 70 1	1770 history1 23 <1	2084 history2 161 1 2
Sulfur CONTAMINANTS Silicon Sodium Potassium INFRA-RED	ppm ppm ppm	ASTM D5185m method ASTM D5185m ASTM D5185m ASTM D5185m	>180 >20 >20	1337	1770 history1 23 <1 <1	2084 history2 161 1 2
Sulfur CONTAMINANTS Silicon Sodium Potassium INFRA-RED Soot %	ppm ppm ppm ppm	ASTM D5185m method ASTM D5185m ASTM D5185m ASTM D5185m method	>180 >20 >20	1337	1770 history1 23 <1 <1 history1	2084 history2 161 1 2 history2
Sulfur CONTAMINANTS Silicon Sodium Potassium INFRA-RED Soot % Nitration	ppm ppm ppm ppm	ASTM D5185m method ASTM D5185m ASTM D5185m ASTM D5185m method *ASTM D7844	>180 >20 >20	1337	1770 history1 23 <1 <1 history1 0	2084 history2 161 1 2 history2 0
Sulfur CONTAMINANTS Silicon Sodium Potassium INFRA-RED Soot % Nitration	ppm ppm ppm ppm Abs/.1mm	ASTM D5185m method ASTM D5185m ASTM D5185m ASTM D5185m method *ASTM D7844 *ASTM D7624	>180 >20 >20	1337	1770 history1 23 <1 <1 history1 0 5.0	2084 history2 161 1 2 history2 0 6.3 18.4
Sulfur CONTAMINANTS Silicon Sodium Potassium INFRA-RED Soot % Nitration Sulfation	ppm ppm ppm ppm Abs/.1mm	ASTM D5185m method ASTM D5185m ASTM D5185m ASTM D5185m method *ASTM D7844 *ASTM D7624 *ASTM D7415	>180 >20 >20 >20 limit/base	1337	1770 history1 23 <1 <1 history1 0 5.0 14.5	2084 history2 161 1 2 history2 0 6.3
Sulfur CONTAMINANTS Silicon Sodium Potassium INFRA-RED Soot % Nitration Sulfation FLUID DEGRADA	ppm ppm ppm ppm Abs/.1mm	ASTM D5185m method ASTM D5185m ASTM D5185m ASTM D5185m method *ASTM D7844 *ASTM D7624 *ASTM D7415 method	>180 >20 >20 >20 limit/base	1337	1770 history1 23 <1 <1 history1 0 5.0 14.5 history1	2084 history2 161 1 2 history2 0 6.3 18.4 history2

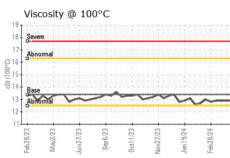


OIL ANALYSIS REPORT





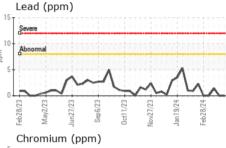


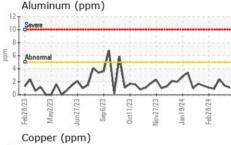


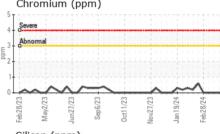
VISUAL		method	limit/base	current	history1	history2
White Metal	scalar	*Visual	NONE	NONE	NONE	LIGHT
Yellow Metal	scalar	*Visual	NONE	NONE	NONE	NONE
Precipitate	scalar	*Visual	NONE	NONE	NONE	NONE
Silt	scalar	*Visual	NONE	NONE	NONE	NONE
Debris	scalar	*Visual	NONE	NONE	NONE	NONE
Sand/Dirt	scalar	*Visual	NONE	NONE	NONE	NONE
Appearance	scalar	*Visual	NORML	NORML	NORML	NORML
Odor	scalar	*Visual	NORML	NORML	NORML	NORML
Emulsified Water	scalar	*Visual		NEG	NEG	NEG
Free Water	scalar	*Visual		NEG	NEG	NEG

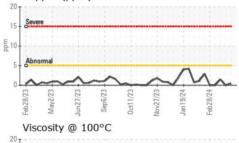
FLUID PROPER	RTIES	method				history2
Visc @ 100°C	cSt	ASTM D445	13.4	12 9	129	12 9

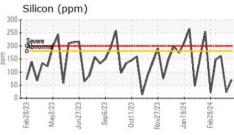
Iron 25 T a a a a	n (ppi	n)						
20 Seve	re		11 11		11111			_
15 - Abno	ormal							
10								
5	~^	~	~^			Λ	1	
Feb28/23	May2/23	Jun27/23	Sep6/23	0ct11/23	Nov27/23	Jan 19/24	Feb28/24	
Aluminum (ppm)								

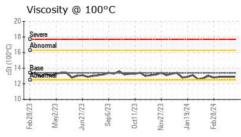


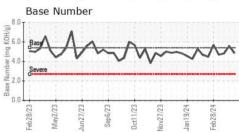
















Certificate 12367

Laboratory Sample No. Lab Number : 06143251 Unique Number : 10968059

Test Package : MOB 2

: WearCheck USA - 501 Madison Ave., Cary, NC 27513 : WC0760866

Received **Tested** Diagnosed

: 09 Apr 2024 : 10 Apr 2024 : 10 Apr 2024 - Jonathan Hester

EDL NA Recips-Brown County BROWN COUNTY POWER STATION, 9427 BEYERS RD GEORGETOWN, OH

US 45121 Contact: MITCHELL BUTLER Mitchell.Butler@edlenergy.com

To discuss this sample report, contact Customer Service at 1-800-237-1369. * - Denotes test methods that are outside of the ISO 17025 scope of accreditation.

Statements of conformity to specifications are based on the simple acceptance decision rule (JCGM 106:2012)

T:

F: