

OIL ANALYSIS REPORT

Sample Rating Trend

..........

ISO

Machine Id

BUSCH VM5 / VP-1

Component Pump Fluid USPI VAC 100 (--- GAL)

03FT VAC 100 (--- GA

DIAGNOSIS

Recommendation

Resample at the next service interval to monitor.

Wear

All component wear rates are normal.

Contamination

There is a moderate amount of silt (particulates < 6 microns in size) present in the oil.

Fluid Condition

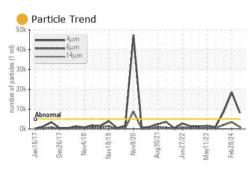
The AN level is acceptable for this fluid. The condition of the oil is suitable for further service.

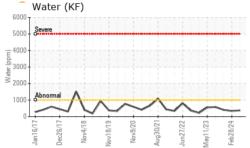
SAMPLE INFORM	IATION	method	limit/base	current	history1	history2
Sample Number		Client Info		USP0006308	USPM30270	USPM31366
Sample Date		Client Info		15 Apr 2024	28 Feb 2024	26 Nov 2023
Machine Age	hrs	Client Info		0	0	0
Oil Age	hrs	Client Info		0	0	0
Oil Changed		Client Info		N/A	N/A	N/A
Sample Status				ATTENTION	ABNORMAL	ATTENTION
WEAR METALS		method	limit/base	current	history1	history2
Iron	ppm	ASTM D5185m	>90	6	10	5
Chromium	ppm	ASTM D5185m	>5	0	0	0
Nickel	ppm	ASTM D5185m	>5	0	0	<1
Titanium	ppm	ASTM D5185m	>3	0	0	0
Silver	ppm	ASTM D5185m	>3	0	0	0
Aluminum	ppm	ASTM D5185m	>7	<1	1	1
Lead	ppm	ASTM D5185m	>12	0	0	<1
Copper	ppm	ASTM D5185m	>30	0	0	0
Tin	ppm	ASTM D5185m	>9	<1	<1	1
Vanadium	ppm	ASTM D5185m		<1	<1	0
Cadmium	ppm	ASTM D5185m		0	0	0
ADDITIVES		method	limit/base	current	history1	history2
Boron	ppm	ASTM D5185m	0	0	0	0
Barium	ppm	ASTM D5185m	0	0	0	0
Molybdenum	ppm	ASTM D5185m	0	0	0	0
Manganese	ppm	ASTM D5185m		0	0	0
Magnesium	ppm	ASTM D5185m	0	0	<1	1
Calcium	ppm	ASTM D5185m	0	1	<1	3
Phosphorus	ppm	ASTM D5185m	1800	1447	1438	1598
Zinc	ppm	ASTM D5185m	0	0	<1	0
Sulfur	ppm	ASTM D5185m	0	0	0	8
CONTAMINANTS		method	limit/base	current	history1	history2
Silicon	ppm	ASTM D5185m	>60	<1	<1	1
Sodium	ppm	ASTM D5185m		3	6	2
Potassium	ppm	ASTM D5185m	>20	13	0	1
Water	%	ASTM D6304	>.1	0.037	0.033	0.040
ppm Water	ppm	ASTM D6304	>1000	373	337	405
FLUID CLEANLIN	ESS	method	limit/base	current	history1	history2
Particles >4µm		ASTM D7647	>5000	e 8104	18469	8585
Particles >6µm		ASTM D7647	>1300	921	▲ 3528	2060
Particles >14µm		ASTM D7647	>160	50	70	47
Particles >21µm		ASTM D7647	>40	7	8	6
Particles >38µm		ASTM D7647	>10	0	1	1
Particles >71µm		ASTM D7647	>3	0	0	0
Oil Cleanliness		ISO 4406 (c)	>19/17/14	20/17/13	1 21/19/13	20/18/13
FLUID DEGRADA		method	limit/base	current	history1	history2
Acid Number (AN)	mg KOH/g	ASTM D8045	0.05	0.43	0.45	0.41

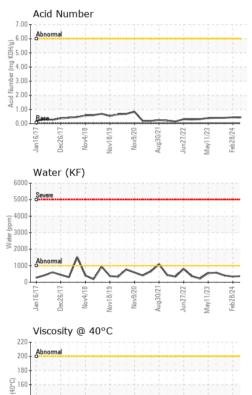
Contact/Location: Service Manager - IBPDAKPRO Page 1 of 2



OIL ANALYSIS REPORT







200	Abnormal							
180-								
160								
140								
120		_		-				
100				\mathbb{N}	\sim			-
	Base Abnormat							
801	P		6		-	2 -		4
	Jan 16/1 Dec26/1	Nov4/1	Nov18/1	Nov9/2	30/2	2/12	11/2	Feb28/2
	Jan1 Dec2	No	Nov	No	Aug30/	Jun27/	May1	Feb





Sample No.

To discuss this sample report, contact Customer Service at 1-800-237-1369.

* - Denotes test methods that are outside of the ISO 17025 scope of accreditation.

Statements of conformity to specifications are based on the simple acceptance decision rule (JCGM 106:2012)

Т: F: (605)235-2960

Report Id: IBPDAKPRO [WUSCAR] 06150379 (Generated: 04/17/2024 20:37:56) Rev: 1

Contact/Location: Service Manager - IBPDAKPRO

Page 2 of 2

VISUAL		method	limit/base	current	history1	history2
White Metal	scalar	*Visual	NONE	NONE	NONE	NONE
Yellow Metal	scalar	*Visual	NONE	NONE	NONE	NONE
Precipitate	scalar	*Visual	NONE	NONE	NONE	NONE
Silt	scalar	*Visual	NONE	NONE	NONE	NONE
Debris	scalar	*Visual	NONE	NONE	NONE	NONE
Sand/Dirt	scalar	*Visual	NONE	NONE	NONE	NONE
Appearance	scalar	*Visual	NORML	NORML	NORML	NORML
Odor	scalar	*Visual	NORML	NORML	NORML	NORML
Emulsified Water	scalar	*Visual	>.1	NEG	NEG	NEG
Free Water	scalar	*Visual		NEG	NEG	NEG
FLUID PROPERT	IES	method	limit/base	current	history1	history2
Visc @ 40°C	0.	ASTM D445	91	112	114	110
130 @ 40 0	cSt	ASTM D445	91	112	114	110
SAMPLE IMAGES		method	limit/base	current	history1	history2
2			0.			
SAMPLE IMAGES			0.			

