

OIL ANALYSIS REPORT

Sample Rating Trend

WATER

Machine Id

ARTICHILL A100030510 - WC0903799

Component Refrigeration Compressor

Fluid REFRIG COMP OIL ISO 32 (--- GAL)

DIAGNOSIS

A Recommendation

No corrective action is recommended at this time. Resample at the next service interval to monitor.

Wear

All component wear rates are normal.

Contamination

There is a trace of moisture present in the oil.

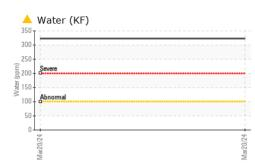
Fluid Condition


The AN level is acceptable for this fluid. The condition of the oil is suitable for further service.

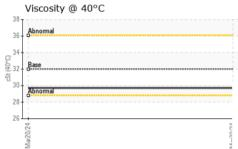
SAMPLE INFORM	IATION	method	limit/base	current	history1	history2
Sample Number		Client Info		WC0903799		
Sample Date		Client Info		20 Mar 2024		
Machine Age	hrs	Client Info		0		
Oil Age	hrs	Client Info		0		
Oil Changed		Client Info		N/A		
Sample Status				MARGINAL		
WEAR METALS		method	limit/base	current	history1	history2
Iron	ppm	ASTM D5185m	>8	0		
Chromium	ppm	ASTM D5185m	>2	0		
Nickel	ppm	ASTM D5185m		0		
Titanium	ppm	ASTM D5185m		0		
Silver	ppm	ASTM D5185m	>2	0		
Aluminum	ppm	ASTM D5185m	>3	0		
Lead	ppm	ASTM D5185m	>2	0		
Copper	ppm	ASTM D5185m	>8	<1		
Tin	ppm	ASTM D5185m	>4	<1		
Vanadium	ppm	ASTM D5185m		<1		
Cadmium	ppm	ASTM D5185m		0		
ADDITIVES		method	limit/base	current	history1	history2
ADDITIVES Boron	ppm	method ASTM D5185m	limit/base 5	current 0	history1	history2
	ppm ppm					
Boron		ASTM D5185m	5	0		
Boron Barium	ppm	ASTM D5185m ASTM D5185m	5 5	0 0		
Boron Barium Molybdenum	ppm ppm	ASTM D5185m ASTM D5185m ASTM D5185m	5 5	0 0 0		
Boron Barium Molybdenum Manganese	ppm ppm ppm	ASTM D5185m ASTM D5185m ASTM D5185m ASTM D5185m	5 5 5	0 0 0 0		
Boron Barium Molybdenum Manganese Magnesium	ppm ppm ppm ppm	ASTM D5185m ASTM D5185m ASTM D5185m ASTM D5185m ASTM D5185m	5 5 5 5	0 0 0 <1		
Boron Barium Molybdenum Manganese Magnesium Calcium	ppm ppm ppm ppm ppm	ASTM D5185m ASTM D5185m ASTM D5185m ASTM D5185m ASTM D5185m ASTM D5185m	5 5 5 5 12	0 0 0 <1 0	 	
Boron Barium Molybdenum Manganese Magnesium Calcium Phosphorus	ppm ppm ppm ppm ppm ppm	ASTM D5185m ASTM D5185m ASTM D5185m ASTM D5185m ASTM D5185m ASTM D5185m	5 5 5 5 12 12	0 0 0 <1 0 2	 	
Boron Barium Molybdenum Manganese Magnesium Calcium Phosphorus Zinc	ppm ppm ppm ppm ppm ppm ppm ppm	ASTM D5185m ASTM D5185m ASTM D5185m ASTM D5185m ASTM D5185m ASTM D5185m ASTM D5185m	5 5 5 5 12 12 12 12	0 0 0 <1 0 2 0	 	
Boron Barium Molybdenum Manganese Magnesium Calcium Phosphorus Zinc Sulfur	ppm ppm ppm ppm ppm ppm ppm ppm	ASTM D5185m ASTM D5185m ASTM D5185m ASTM D5185m ASTM D5185m ASTM D5185m ASTM D5185m ASTM D5185m	5 5 5 12 12 12 12 12 12 1000	0 0 0 <1 0 2 0 3		
Boron Barium Molybdenum Manganese Magnesium Calcium Phosphorus Zinc Sulfur CONTAMINANTS	ppm ppm ppm ppm ppm ppm ppm	ASTM D5185m ASTM D5185m ASTM D5185m ASTM D5185m ASTM D5185m ASTM D5185m ASTM D5185m ASTM D5185m ASTM D5185m	5 5 5 12 12 12 12 12 1000 limit/base	0 0 0 <1 0 2 0 3 3 current	 history1	 history2
Boron Barium Molybdenum Manganese Magnesium Calcium Phosphorus Zinc Sulfur CONTAMINANTS Silicon	ppm ppm ppm ppm ppm ppm ppm ppm	ASTM D5185m ASTM D5185m ASTM D5185m ASTM D5185m ASTM D5185m ASTM D5185m ASTM D5185m ASTM D5185m method ASTM D5185m	5 5 5 12 12 12 12 12 1000 limit/base	0 0 0 <1 0 2 0 3 current <1	 history1	 history2
Boron Barium Molybdenum Manganese Magnesium Calcium Phosphorus Zinc Sulfur CONTAMINANTS Silicon Sodium	ppm ppm ppm ppm ppm ppm ppm ppm	ASTM D5185m ASTM D5185m ASTM D5185m ASTM D5185m ASTM D5185m ASTM D5185m ASTM D5185m ASTM D5185m method ASTM D5185m	5 5 5 12 12 12 12 12 12 12 1000 limit/base >15 >20	0 0 0 <1 0 2 0 3 3 <i>current</i> <1 0	 history1	 history2
Boron Barium Molybdenum Manganese Magnesium Calcium Phosphorus Zinc Sulfur CONTAMINANTS Silicon Sodium Potassium	ppm ppm ppm ppm ppm ppm ppm ppm ppm ppm	ASTM D5185m ASTM D5185m	5 5 5 12 12 12 12 12 12 12 12 1000 limit/base >15 	0 0 0 <1 0 2 0 3 3 <i>current</i> <1 0 <1	 history1	 history2
Boron Barium Molybdenum Manganese Magnesium Calcium Phosphorus Zinc Sulfur CONTAMINANTS Silicon Sodium Potassium Water	ppm ppm ppm ppm ppm ppm ppm ppm ppm ppm	ASTM D5185m ASTM D5185m	5 5 5 12 12 12 12 12 12 12 12 1000 limit/base >15 	0 0 0 <1 0 2 0 3 2 0 3 3 <i>current</i> <1 0 <1 0 <1 0.032	history1	 history2



OIL ANALYSIS REPORT







	VISUAL		method	limit/base	curren	t history1	history2
	White Metal	scalar	*Visual	NONE	NONE		
	Yellow Metal	scalar	*Visual	NONE	NONE		
	Precipitate	scalar	*Visual	NONE	NONE		
	Silt	scalar	*Visual	NONE	NONE		
	Debris	scalar	*Visual	NONE	NONE		
	Sand/Dirt	scalar	*Visual	NONE	NONE		
	Appearance	scalar	*Visual	NORML	NORML		
	Odor	scalar	*Visual	NORML	NORML		
	Emulsified Water	scalar	*Visual	>0.01	NEG		
	Free Water	scalar	*Visual		NEG		
	FLUID PROPE	RTIES	method	limit/base	curren	t history1	history2
	Visc @ 40°C	cSt	ASTM D445	32	29.7		
	SAMPLE IMAG	ES	method	limit/base	curren	t history1	history2
	Color					no image	no image
	Bottom					no image	no image
	Non-ferrous Mer	als		024 au 102024			
	Viscosity @ 40°	C		2.0 2.0 War50/24 0.1 0.0	Acid Num	ber	
	28 26 400000000000000000000000000000000000			0.0 Var20024	Abnormal Mar20024		
nber age	: WearCheck USA - 5 : WC0903799 : 06152030 : 10982108 : IND 2 contact Customer Se	Rece Teste Diagi	ived : 1 ed : 18 nosed : 22	7 Apr 2024 3 Apr 2024 Apr 2024 - Jona		DA 5021 HOWERTON Contact: ANDREW drew.turlington@da	BOWIE, M US 207 TURLINGTO

To discuss this sample report, co. * - Denotes test methods that are outside of the ISO 17025 scope of accreditation.

T: (301)735-1440 Statements of conformity to specifications are based on the simple acceptance decision rule (JCGM 106:2012) F: (301)735-1838

Report Id: MCQUPP [WUSCAR] 06152030 (Generated: 04/23/2024 14:27:48) Rev: 1

Certificate L2367

Contact/Location: ANDREW TURLINGTON - MCQUPP

Page 2 of 2