

OIL ANALYSIS REPORT

LINE 1 MAIN (SOUTH) (S/N CO 100

Fluid **USPI VAC 100 (--- GAL)**

Machine Id

Recommendation

Component Vacuum Pump

Resample at the next service interval to monitor.

Wear

All component wear rates are normal.

Contamination

There is no indication of any contamination in the oil. The amount and size of particulates present in the system are acceptable.

Fluid Condition

The AN level is acceptable for this fluid. The condition of the oil is suitable for further service.

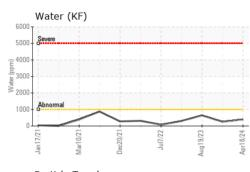
C0409)						
SAMPLE INFORM	ΛΑΤΙΟΝ	method	limit/base	Jui2022 Aug2023	Apr2024 history1	history2
			mmubase			
Sample Number		Client Info		USPM36748	USPM31746	USPM29296
Sample Date	bro	Client Info Client Info		18 Apr 2024 0	02 Jan 2024	19 Aug 2023
Machine Age Dil Age	hrs hrs	Client Info		0	0	0
Dil Changed	1115	Client Info		N/A	N/A	0 N/A
Sample Status				NORMAL	NORMAL	NORMAL
WEAR METALS		method	limit/base	current	history1	history2
ron	ppm	ASTM D5185m	>20	8	7	6
Chromium	ppm	ASTM D5185m	>20	<1	<1	0
lickel	ppm	ASTM D5185m	>20	0	0	0
ïtanium	ppm	ASTM D5185m	>20	<1	0	0
ilver	ppm	ASTM D5185m		<1	0	0
Juminum	ppm	ASTM D5185m	>20	1	0	0
.ead	ppm	ASTM D5185m	>20	0	0	0
		ASTM D5185m	>20	<1	<1	<1
Copper ïn	ppm	ASTM D5185m	>20	<1	0	0
anadium	ppm	ASTM D5185m	>20	<1	0	<1
	ppm				0	0
Cadmium	ppm	ASTM D5185m		<1	-	-
ADDITIVES		method	limit/base	current	history1	history2
Boron	ppm	ASTM D5185m	0	6	5	6
Barium	ppm	ASTM D5185m	0	0	0	0
lolybdenum	ppm	ASTM D5185m	0	0	0	0
langanese	ppm	ASTM D5185m		0	0	0
lagnesium	ppm	ASTM D5185m	0	<1	<1	<1
Calcium	ppm	ASTM D5185m	0	5	2	0
hosphorus	ppm	ASTM D5185m	1800	1130	1109	1202
linc	ppm	ASTM D5185m	0	0	0	0
Gulfur	ppm	ASTM D5185m	0	160	191	298
CONTAMINANTS	\$	method	limit/base	current	history1	history2
Silicon	ppm	ASTM D5185m	>15	23	24	24
odium	ppm	ASTM D5185m		<1	<1	1
otassium	ppm	ASTM D5185m	>20	2	0	1
Vater	%	ASTM D6304	>.1	0.039	0.025	0.064
pm Water	ppm	ASTM D6304	>1000	397	254	640.1
FLUID CLEANLIN	IESS	method	limit/base	current	history1	history2
Particles >4µm		ASTM D7647	>5000	285	380	220
articles >6µm		ASTM D7647	>1300	66	175	106
Particles >14µm		ASTM D7647	>160	16	38	38
Particles >21µm		ASTM D7647	>40	9	13	15
articles >38μm		ASTM D7647	>10	5	1	1
Particles >71µm		ASTM D7647	>3	2	0	1
Dil Cleanliness		ISO 4406 (c)	>19/17/14	15/13/11	16/15/12	15/14/12
FLUID DEGRADA	ATION	method	limit/base	current	history1	history2
Acid Number (AN)	mg KOH/g	ASTM D8045	0.05	0.23	0.21	0.21

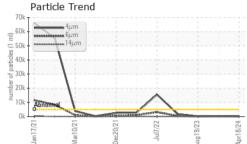
Sample Rating Trend

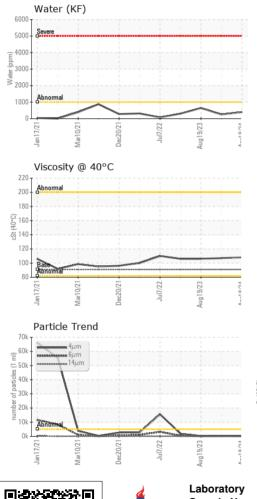
NORMAL




OIL ANALYSIS REPORT



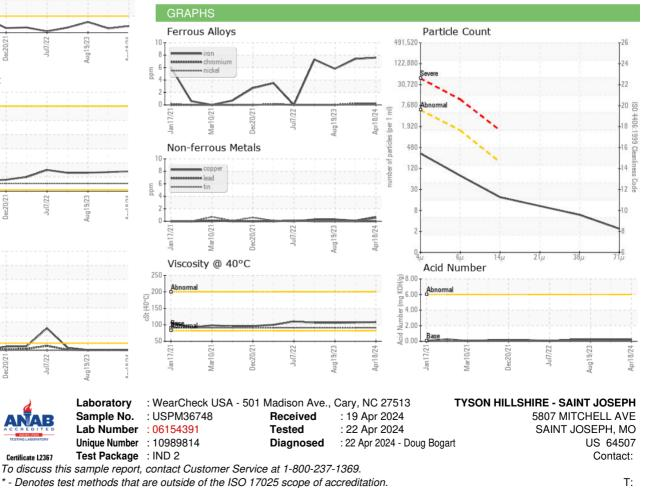




VISUAL		method	limit/base	current	history1	history2
White Metal	scalar	*Visual	NONE	NONE	NONE	NONE
Yellow Metal	scalar	*Visual	NONE	NONE	NONE	NONE
Precipitate	scalar	*Visual	NONE	NONE	NONE	NONE
Silt	scalar	*Visual	NONE	NONE	NONE	NONE
Debris	scalar	*Visual	NONE	NONE	NONE	NONE
Sand/Dirt	scalar	*Visual	NONE	NONE	NONE	NONE
Appearance	scalar	*Visual	NORML	NORML	NORML	NORML
Odor	scalar	*Visual	NORML	NORML	NORML	NORML
Emulsified Water	scalar	*Visual	>.1	NEG	NEG	NEG
Free Water	scalar	*Visual		NEG	NEG	NEG
FLUID PROPERT	TIES	method	limit/base	current	history1	history2
Visc @ 40°C	cSt	ASTM D445	91	108	107	106
SAMPLE IMAGES		method	limit/base	current	history1	history2
Color						



Bottom



Statements of conformity to specifications are based on the simple acceptance decision rule (JCGM 106:2012)

Contact/Location: ? ? - TYSSAI Page 2 of 2

F: