

OIL ANALYSIS REPORT

FRICK HS13 1073 (S/N TDSH233L1104F)

Component Refrigeration Compressor

USPI 1009-68 SC (--- GAL)

DIAGNOSIS

Recommendation

Resample at the next service interval to monitor.

Wear

All component wear rates are normal.

Contamination

There is a moderate amount of silt (particulates < 6 microns in size) present in the oil.

Fluid Condition

The AN level is acceptable for this fluid. The condition of the oil is suitable for further service.

20099 Say2009 Mar2011 Hab3013 Dac2014 Say2017 Jun2020 April022 April0									
SAMPLE INFORM	IATION	method	limit/base	current	history1	history2			
Sample Number		Client Info		USP0006368	USP0003399	USP248353			
Sample Date		Client Info		15 Apr 2024	11 Nov 2023	19 May 2023			
Machine Age	hrs	Client Info		32433	32433	32433			
Oil Age	hrs	Client Info		0	0	0			
Oil Changed		Client Info		N/A	N/A	N/A			
Sample Status				ATTENTION	NORMAL	NORMAL			
WEAR METALS		method	limit/base	current	history1	history2			
Iron	ppm	ASTM D5185m	>8	<1	<1	<1			
Chromium	ppm	ASTM D5185m	>2	<1	<1	0			
Nickel	ppm	ASTM D5185m		<1	0	0			
Titanium	ppm	ASTM D5185m		<1	0	0			
Silver	ppm	ASTM D5185m	>2	0	0	0			
Aluminum	ppm	ASTM D5185m	>3	2	0	0			
Lead	ppm	ASTM D5185m	>2	0	0	0			
Copper	ppm	ASTM D5185m	>8	<1	<1	<1			
Tin	ppm	ASTM D5185m	>4	<1	0	0			
Vanadium	ppm	ASTM D5185m		<1	<1	0			
Cadmium	ppm	ASTM D5185m		<1	0	0			
ADDITIVES		method	limit/base	current	history1	history2			
Boron	ppm	ASTM D5185m		0	0	0			
Barium	ppm	ASTM D5185m		<1	0	0			
Molybdenum	ppm	ASTM D5185m		<1	0	0			
Manganese	ppm	ASTM D5185m		0	0	0			
Magnesium	ppm	ASTM D5185m		<1	<1	0			
Calcium	ppm	ASTM D5185m		<1	<1	<1			
Phosphorus	ppm	ASTM D5185m		1	0	0			
Zinc	ppm	ASTM D5185m		0	0	0			
Sulfur	ppm	ASTM D5185m	50	0	0	24			
CONTAMINANTS		method	limit/base	current	history1	history2			
Silicon	ppm	ASTM D5185m	>15	<1	0	0			
Sodium	ppm	ASTM D5185m		<1	0	<1			
Potassium	ppm	ASTM D5185m	>20	<1	<1	0			
Water	%	ASTM D6304	>0.01	0.003	0.004	0.004			
ppm Water	ppm	ASTM D6304	>100	28	41.3	47.5			
FLUID CLEANLIN	ESS	method	limit/base	current	history1	history2			
Particles >4µm		ASTM D7647	>10000	e 10942	6563	6224			
Particles >6µm		ASTM D7647	>2500	1831	1706	852			
Particles >14µm		ASTM D7647	>320	50	40	25			
Particles >21µm		ASTM D7647	>80	9	5	4			
Particles >38µm		ASTM D7647	>20	0	0	0			
Particles >71µm		ASTM D7647	>4	0	0	0			
Oil Cleanliness		ISO 4406 (c)	>20/18/15	e 21/18/13	20/18/12	20/17/12			
FLUID DEGRADA	TION	method	limit/base	current	history1	history2			
Acid Number (AN)	mg KOH/g	ASTM D974	0.005	0.015	0.014	0.015			

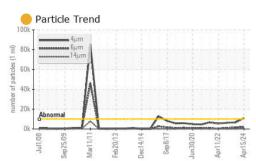
F)

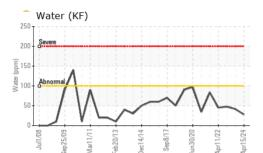
ISO

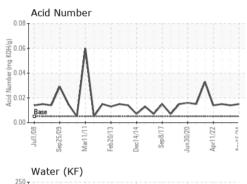
Sample Rating Trend

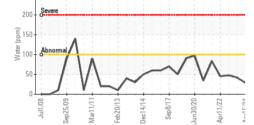


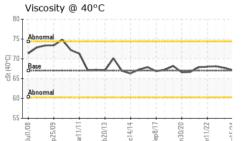
OIL ANALYSIS REPORT

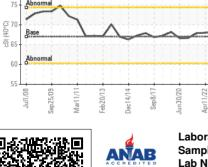
















Test Package : IND 2

To discuss this sample report, contact Customer Service at 1-800-237-1369.

* - Denotes test methods that are outside of the ISO 17025 scope of accreditation. Statements of conformity to specifications are based on the simple acceptance decision rule (JCGM 106:2012)

T: F: (979)830-2199

david.weynand@bluebell.com

Report Id: BLUBRE [WUSCAR] 06156046 (Generated: 04/24/2024 07:52:18) Rev: 1

Contact/Location: DAVID WEYNAND - BLUBRE

Page 2 of 2

VISUAL		method	limit/base	current	history1	history2
White Metal	scalar	*Visual	NONE	NONE	NONE	NONE
Yellow Metal	scalar	*Visual	NONE	NONE	NONE	NONE
Precipitate	scalar	*Visual	NONE	NONE	NONE	NONE
Silt	scalar	*Visual	NONE	NONE	NONE	NONE
Debris	scalar	*Visual	NONE	NONE	NONE	NONE
Sand/Dirt	scalar	*Visual	NONE	NONE	NONE	NONE
Appearance	scalar	*Visual	NORML	NORML	NORML	NORML
Odor	scalar	*Visual	NORML	NORML	NORML	NORML
Emulsified Water	scalar	*Visual	>0.01	NEG	NEG	NEG
Free Water	scalar	*Visual		NEG	NEG	NEG
FLUID PROPERT		method	limit/base	current	history1	history2
Visc @ 40°C	cSt	ASTM D445	67	67.1	67.7	68.1
	cSt					
Visc @ 40°C	cSt	ASTM D445	67	67.1	67.7	68.1
Visc @ 40°C SAMPLE IMAGES	cSt	ASTM D445	67	67.1	67.7	68.1 history2

