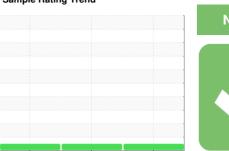


OIL ANALYSIS REPORT

Sample Rating Trend



NORMAL



Machine Id

FSE CMR-1001 - RJR (S/N C1ET2E158) Compressor

DIAMOND BLUE (--- GAL)

		IS

Recommendation

Resample at the next service interval to monitor.

All component wear rates are normal.

Contamination

MPC (Membrane Patch Colorimetry) test indicates acceptable levels of varnish present. There is no indication of any contamination in the oil.

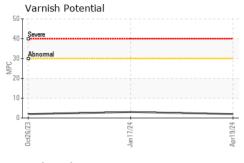
Fluid Condition

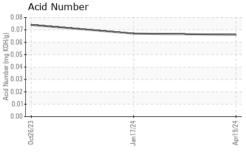
The AN level is acceptable for this fluid. The condition of the oil is suitable for further service.

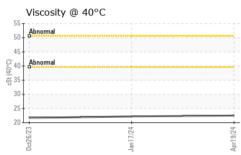
SAMPLE INFORM	MOITA	method	limit/base	current	history1	history2
Sample Number		Client Info		WC0892181	WC0892193	WC0854949
Sample Date		Client Info		19 Apr 2024	17 Jan 2024	26 Oct 2023
Machine Age	hrs	Client Info		1652	840	1
Oil Age	hrs	Client Info		1652	840	1
Oil Changed		Client Info		Not Changd	Not Changd	Not Changd
Sample Status				NORMAL	NORMAL	NORMAL
CONTAMINATION	J	method	limit/base	current	history1	history2
Water		WC Method	>0.1	NEG	NEG	NEG
WEAR METALS		method	limit/base	current	history1	history2
Iron	nnm	ASTM D5185m	>50	0	<1	0
Chromium	ppm	ASTM D5185m	>10	υ <1	<1	<1
Nickel	ppm	ASTM D5185m	>10	0	<1	<1
Titanium	ppm	ASTM D5185m		0	<1	<1
Silver	ppm	ASTM D5185m		0	0	0
Aluminum	ppm	ASTM D5185m	\25	<1	2	1
Lead	ppm	ASTM D5185m	>25	0	<1	0
Copper	ppm	ASTM D5185m		0	<1	<1
Tin	ppm	ASTM D5185m	>15	<1	<1	0
Vanadium	ppm	ASTM D5185m	>10	0	0	0
Cadmium	ppm	ASTM D5185m		0	<1	0
ADDITIVES	le le	method	limit/base	current	history1	history2
			IIIIIIIIIII		,	,
Boron	ppm	ASTM D5185m		0	0	0
Б.					000	F00
Barium	ppm	ASTM D5185m		589	600	589
Molybdenum	ppm	ASTM D5185m ASTM D5185m		0	<1	0
Molybdenum Manganese	ppm ppm	ASTM D5185m ASTM D5185m ASTM D5185m		0	<1 <1	0
Molybdenum Manganese Magnesium	ppm ppm ppm	ASTM D5185m ASTM D5185m ASTM D5185m ASTM D5185m		0 0 0 <1	<1 <1 0	0 0 <1
Molybdenum Manganese Magnesium Calcium	ppm ppm ppm ppm	ASTM D5185m ASTM D5185m ASTM D5185m ASTM D5185m ASTM D5185m		0 0 <1 3	<1 <1 0 4	0 0 <1 3
Molybdenum Manganese Magnesium Calcium Phosphorus	ppm ppm ppm ppm ppm	ASTM D5185m ASTM D5185m ASTM D5185m ASTM D5185m ASTM D5185m ASTM D5185m		0 0 <1 3 38	<1 <1 0 4 43	0 0 <1 3 46
Molybdenum Manganese Magnesium Calcium Phosphorus Zinc	ppm ppm ppm ppm ppm ppm	ASTM D5185m ASTM D5185m ASTM D5185m ASTM D5185m ASTM D5185m ASTM D5185m ASTM D5185m		0 0 <1 3 38 0	<1 <1 0 4 43 0	0 0 <1 3 46
Molybdenum Manganese Magnesium Calcium Phosphorus Zinc Sulfur	ppm ppm ppm ppm ppm ppm ppm	ASTM D5185m ASTM D5185m ASTM D5185m ASTM D5185m ASTM D5185m ASTM D5185m ASTM D5185m ASTM D5185m	Toward.	0 0 <1 3 38 0 193	<1 <1 0 4 43 0 176	0 0 <1 3 46 0
Molybdenum Manganese Magnesium Calcium Phosphorus Zinc	ppm ppm ppm ppm ppm ppm ppm	ASTM D5185m ASTM D5185m ASTM D5185m ASTM D5185m ASTM D5185m ASTM D5185m ASTM D5185m ASTM D5185m ASTM D5185m	limit/base	0 0 <1 3 38 0 193	<1 <1 0 4 43 0 176 history1	0 0 <1 3 46 0 126
Molybdenum Manganese Magnesium Calcium Phosphorus Zinc Sulfur CONTAMINANTS Silicon	ppm ppm ppm ppm ppm ppm ppm	ASTM D5185m	limit/base >25	0 0 0 <1 3 38 0 193 current	<1 <1 0 4 43 0 176 history1 1	0 0 <1 3 46 0 126 history2
Molybdenum Manganese Magnesium Calcium Phosphorus Zinc Sulfur CONTAMINANTS Silicon Sodium	ppm ppm ppm ppm ppm ppm ppm ppm	ASTM D5185m	>25	0 0 0 <1 3 38 0 193 current	<1 <1 0 4 43 0 176 history1 1 <1	0 0 <1 3 46 0 126 history2
Molybdenum Manganese Magnesium Calcium Phosphorus Zinc Sulfur CONTAMINANTS Silicon Sodium Potassium	ppm ppm ppm ppm ppm ppm ppm ppm ppm	ASTM D5185m	>25	0 0 0 <1 3 38 0 193 current	<1 <1 0 4 43 0 176 history1 1	0 0 <1 3 46 0 126 history2
Molybdenum Manganese Magnesium Calcium Phosphorus Zinc Sulfur CONTAMINANTS Silicon Sodium	ppm ppm ppm ppm ppm ppm ppm ppm ppm	ASTM D5185m	>25	0 0 0 <1 3 38 0 193 current	<1 <1 0 4 43 0 176 history1 1 <1	0 0 <1 3 46 0 126 history2
Molybdenum Manganese Magnesium Calcium Phosphorus Zinc Sulfur CONTAMINANTS Silicon Sodium Potassium	ppm ppm ppm ppm ppm ppm ppm ppm ppm ppm	ASTM D5185m	>25 >20 limit/base	0 0 0 <1 3 38 0 193 current <1 3	<1 <1 0 4 43 0 176 history1 1 <1 2	0 0 <1 3 46 0 126 history2 1 2



OIL ANALYSIS REPORT







VISUAL		method	limit/base	current	history1	history2
White Metal	scalar	*Visual	NONE	NONE	LIGHT	NONE
Yellow Metal	scalar	*Visual	NONE	NONE	NONE	NONE
Precipitate	scalar	*Visual	NONE	NONE	NONE	NONE
Silt	scalar	*Visual	NONE	NONE	NONE	NONE
Debris	scalar	*Visual	NONE	NONE	LIGHT	LIGHT
Sand/Dirt	scalar	*Visual	NONE	NONE	NONE	NONE
Appearance	scalar	*Visual	NORML	NORML	NORML	NORML
Odor	scalar	*Visual	NORML	NORML	NORML	NORML
Emulsified Water	scalar	*Visual	>0.1	NEG	NEG	NEG
Free Water	scalar	*Visual		NEG	NEG	NEG

FLUID FROFEI	TILO	memou		HISTOLAL	HISTORYZ
Visc @ 40°C	cSt	ASTM D445	22.5	22.2	21.7

SAMPLE IMAGES


Color

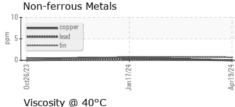
Bottom

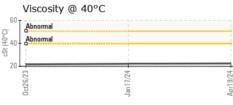
MPC

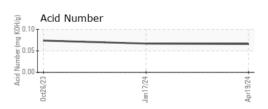


GRAPHS













Laboratory Sample No.

Lab Number : 06157813

: WearCheck USA - 501 Madison Ave., Cary, NC 27513 : WC0892181

Unique Number : 10993236

Received **Tested** Diagnosed

: 23 Apr 2024 :01 May 2024 : 01 May 2024 - Jonathan Hester

FS-COMPRESSION CO, LLC 203 AERO COURT GREENSBORO, NC US 27409

Contact: Dallas Burcham


dallas.burcham@fs-compression.com T: (336)605-9622

Test Package : IND 2 (Additional Tests: MPC) Certificate 12367

To discuss this sample report, contact Customer Service at 1-800-237-1369.

* - Denotes test methods that are outside of the ISO 17025 scope of accreditation. Statements of conformity to specifications are based on the simple acceptance decision rule (JCGM 106:2012)

F: (336)605-9844





Report Id: AIRGREWC [WUSCAR] 06157813 (Generated: 05/03/2024 14:46:44) Rev: 1

This page left intentionally blank