

OIL ANALYSIS REPORT

Sample Rating Trend WATER

Machine Id

VAC 1178607-2 SOUTH (S/N U060200155) Pump Fluid

USPI VAC 100 (--- GAL)

DIAGNOSIS

Recommendation

We recommend you service the filters on this component. Resample at the next service interval to monitor.

Wear

All component wear rates are normal.

Contamination

There is a high amount of particulates present in the oil. There is a light concentration of water present in the oil.

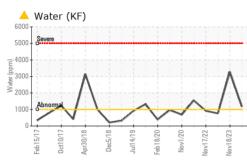
Fluid Condition

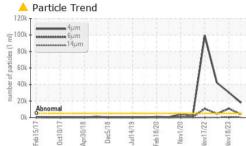
The AN level is acceptable for this fluid. The condition of the oil is suitable for further service.

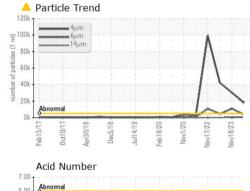
SAMPLE INFORM	IATION	method	limit/base	current	history1	history2
Sample Number		Client Info		USPM36809	USPM31313	USPM27377
Sample Date		Client Info		23 Apr 2024	18 Nov 2023	16 Jul 2023
Machine Age	hrs	Client Info		0	0	0
Oil Age	hrs	Client Info		0	0	0
Oil Changed		Client Info		N/A	N/A	N/A
Sample Status				ABNORMAL	ABNORMAL	ABNORMAL
WEAR METALS		method	limit/base	current	history1	history2
Iron	ppm	ASTM D5185m	>90	<1	17	34
Chromium	ppm	ASTM D5185m	>5	0	0	0
Nickel	ppm	ASTM D5185m	>5	0	0	0
Titanium	ppm	ASTM D5185m	>3	0	0	<1
Silver	ppm	ASTM D5185m	>3	0	0	0
Aluminum	ppm	ASTM D5185m	>7	0	0	<1
Lead	ppm	ASTM D5185m	>12	0	0	0
Copper	ppm	ASTM D5185m	>30	0	0	0
Tin	ppm	ASTM D5185m	>9	0	<1	0
Vanadium	ppm	ASTM D5185m		0	0	<1
Cadmium	ppm	ASTM D5185m		0	0	0
ADDITIVES		method	limit/base	current	history1	history2
Boron	ppm	ASTM D5185m	0	0	0	0
Barium	ppm	ASTM D5185m	0	0	0	0
Molybdenum	ppm	ASTM D5185m	0	0	0	0
Manganese	ppm	ASTM D5185m		0	0	<1
Magnesium	ppm	ASTM D5185m	0	1	0	0
Calcium	ppm	ASTM D5185m	0	<1	3	<1
Phosphorus	ppm	ASTM D5185m	1800	1132	1192	1353
Zinc	ppm	ASTM D5185m	0	0	0	0
Sulfur	ppm	ASTM D5185m	0	15	42	0
CONTAMINANTS		method	limit/base	current	history1	history2
Silicon	ppm	ASTM D5185m	>60	4	2	2
Sodium	ppm	ASTM D5185m		0	0	6
Potassium	ppm	ASTM D5185m	>20	0	0	2
Water	%	ASTM D6304	>.1	A 0.116	0.327	0.076
ppm Water	ppm	ASTM D6304	>1000	1168	▲ 3273.1	763.0
FLUID CLEANLIN	ESS	method	limit/base	current	history1	history2
Particles >4µm		ASTM D7647	>5000	 17970	▲ 30304	42210
Particles >6µm		ASTM D7647	>1300	<u> </u>	10869	4 527
Particles >14µm		ASTM D7647	>160	<mark>/</mark> 291	A 838	73
Particles >21µm		ASTM D7647	>40	<mark>/</mark> 73	A 236	4
Particles >38µm		ASTM D7647	>10	8	1 01	0
Particles >71µm		ASTM D7647	>3	1	<u> </u>	0
Oil Cleanliness		ISO 4406 (c)	>19/17/14	A 21/19/15	▲ 22/21/17	🔺 23/19/13
FLUID DEGRADA	TION	method	limit/base	current	history1	history2
Acid Number (AN)	mg KOH/g	ASTM D8045	0.05	0.16	0.29	0.22

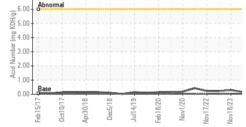


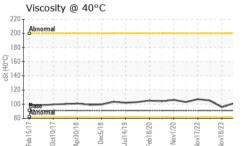
OIL ANALYSIS REPORT









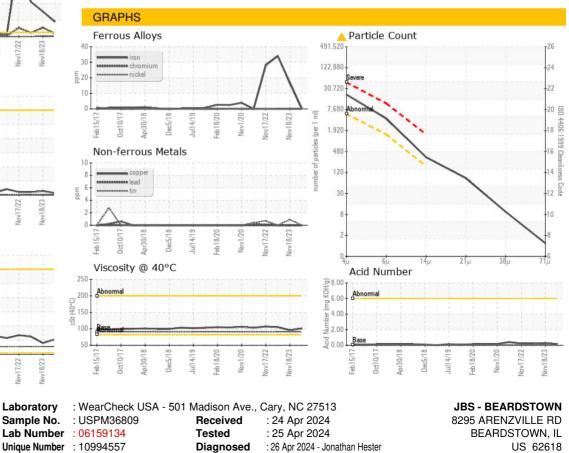


VISUAL		method	limit/base	current	history1	history2
White Metal	scalar	*Visual	NONE	NONE	NONE	NONE
Yellow Metal	scalar	*Visual	NONE	NONE	NONE	NONE
Precipitate	scalar	*Visual	NONE	NONE	NONE	NONE
Silt	scalar	*Visual	NONE	NONE	NONE	NONE
Debris	scalar	*Visual	NONE	NONE	NONE	NONE
Sand/Dirt	scalar	*Visual	NONE	NONE	NONE	NONE
Appearance	scalar	*Visual	NORML	NORML	NORML	NORML
Odor	scalar	*Visual	NORML	NORML	NORML	NORML
Emulsified Water	scalar	*Visual	>.1	NEG	NEG	NEG
Free Water	scalar	*Visual		NEG	NEG	NEG
FLUID PROPERT	IES	method	limit/base	current	history1	history2
Visc @ 40°C	cSt	ASTM D445	91	101	95.8	105
SAMPLE IMAGES		method	limit/base	current	history1	history2
						uth IS

Color



Bottom



Test Package : IND 2

- To discuss this sample report, contact Customer Service at 1-800-237-1369.
- * Denotes test methods that are outside of the ISO 17025 scope of accreditation.

Statements of conformity to specifications are based on the simple acceptance decision rule (JCGM 106:2012)

Report Id: JBSBEA [WUSCAR] 06159134 (Generated: 04/26/2024 08:20:24) Rev: 1

Certificate 12367

Contact/Location: ? ? - JBSBEA

Contact:

T:

F: