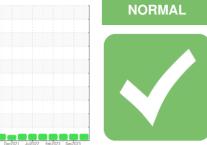


OIL ANALYSIS REPORT

Sample Rating Trend



Machine Id

2512759 Component Compressor Fluid USPI 1009-68 SC (--- GAL)

DIAGNOSIS

Recommendation

Resample at the next service interval to monitor.

Wear

All component wear rates are normal.

Contamination

There is no indication of any contamination in the oil. The amount and size of particulates present in the system are acceptable.

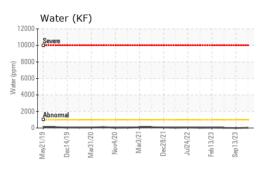
Fluid Condition

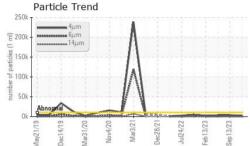
The AN level is acceptable for this fluid. The condition of the oil is suitable for further service.

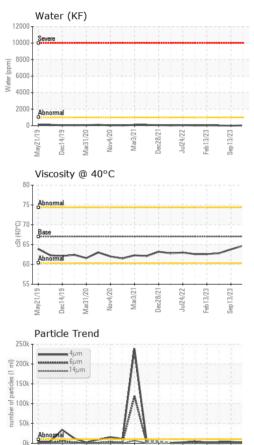
Sample Number Client Info			history2
	USP0006513	USP0002054	USP243691
Sample Date Client Info	24 Apr 2024	13 Sep 2023	31 May 2023
Machine Age hrs Client Info	0	0	0
Oil Age hrs Client Info	0	0	0
Oil Changed Client Info	N/A	N/A	N/A
Sample Status	NORMAL	NORMAL	NORMAL
WEAR METALS method li	limit/base current	history1	history2
Iron ppm ASTM D5185m >5	50 0	0	<1
Chromium ppm ASTM D5185m >1	10 0	<1	0
Nickel ppm ASTM D5185m	0	0	0
Titanium ppm ASTM D5185m	0	<1	0
Silver ppm ASTM D5185m	0	0	0
Aluminum ppm ASTM D5185m >2		<1	0
Lead ppm ASTM D5185m >2		0	0
Copper ppm ASTM D5185m >5		0	<1
Tin ppm ASTM D5185m >1		<1	0
PP - · · ·	0	<1	0
Vanadium ppm ASTM D5185m Cadmium ppm ASTM D5185m	0	<1	0
	limit/base current	history1	history2
Boron ppm ASTM D5185m	0	0	0
Barium ppm ASTM D5185m	0	0	0
Molybdenum ppm ASTM D5185m	0	0	0
Manganese ppm ASTM D5185m	0	<1	0
Magnesium ppm ASTM D5185m	<1	0	<1
Calcium ppm ASTM D5185m	0	0	0
Phosphorus ppm ASTM D5185m	0	0	0
Zinc ppm ASTM D5185m	0	0	0
Sulfur ppm ASTM D5165m 50	-	7	37
	limit/base current	, history1	history2
		2	3
		2	0
	<1		
Potassium ppm ASTM D5185m >2		2	<1
Water % ASTM D6304 >0		0.001	0.002
ppm Water ppm ASTM D6304 >1		0.00	19.9
	limit/base current	history1	history2
	10000 2304	3682	3137
Particles >6µm ASTM D7647 >2	2500 487	968	727
	320 22	38	24
Particles >21µm ASTM D7647 >8	80 5	9	3
Particles >38µm ASTM D7647 >2	20 0	0	0
Particles >71µm ASTM D7647 >4	4 0	0	0
Oil Cleanliness ISO 4406 (c) >2	20/18/15 18/16/12	19/17/12	19/17/12
FLUID DEGRADATION method	limit/base current	history1	history2
	.005 0.014	0.013	0.015



OIL ANALYSIS REPORT





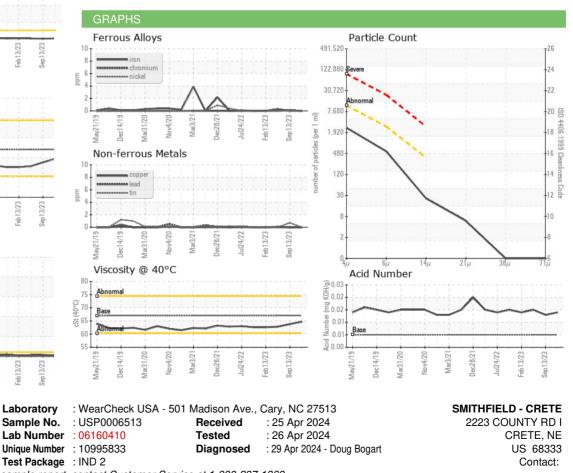


CI PINO

1 CIVEN Dec14

Ē

VISUAL		method	limit/base	current	history1	history2
White Metal	scalar	*Visual	NONE	NONE	NONE	NONE
Yellow Metal	scalar	*Visual	NONE	NONE	NONE	NONE
Precipitate	scalar	*Visual	NONE	NONE	NONE	NONE
Silt	scalar	*Visual	NONE	NONE	NONE	NONE
Debris	scalar	*Visual	NONE	LIGHT	NONE	NONE
Sand/Dirt	scalar	*Visual	NONE	NONE	NONE	NONE
Appearance	scalar	*Visual	NORML	NORML	NORML	NORML
Odor	scalar	*Visual	NORML	NORML	NORML	NORML
Emulsified Water	scalar	*Visual	>0.1	NEG	NEG	NEG
Free Water	scalar	*Visual		NEG	NEG	NEG
FLUID PROPERT	IES	method	limit/base	current	history1	history2
Visc @ 40°C	cSt	ASTM D445	67	64.7	63.8	62.8
SAMPLE IMAGES	6	method	limit/base	current	history1	history2
Color				•		
Bottom						



To discuss this sample report, contact Customer Service at 1-800-237-1369.

* - Denotes test methods that are outside of the ISO 17025 scope of accreditation. Statements of conformity to specifications are based on the simple acceptance decision rule (JCGM 106:2012) T: F:

Certificate 12367

Contact/Location: ? ? - SMICRE