

OIL ANALYSIS REPORT



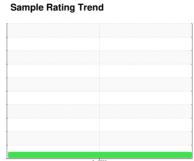
Area

CEC-R

Machine Id **LINK-BELT 138 HSL P8L3-7363**

Right Final Drive

GEAR OIL SAE 90 (---





Recommendation

Resample at the next service interval to monitor. Please specify the brand, type, and viscosity of the oil on your next sample.

All component wear rates are normal.

Contamination

There is no indication of any contamination in the

Fluid Condition

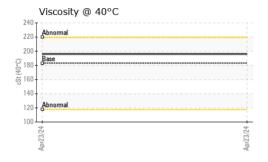
The condition of the oil is acceptable for the time in service.

				!		
GAL)		1		Apr2024		
SAMPLE INFOR	MATION	method	limit/base	current	history1	history2
Sample Number		Client Info		LBC0000549		
Sample Date		Client Info		23 Apr 2024		
Machine Age	hrs	Client Info		583		
Oil Age	hrs	Client Info		583		
Oil Changed		Client Info		Not Changd		
Sample Status				NORMAL		
CONTAMINATIO	N	method	limit/base	current	history1	history2
Water		WC Method	>0.2	NEG		
WEAR METALS		method	limit/base	current	history1	history2
ron	ppm	ASTM D5185m	>500	37		
Chromium	ppm	ASTM D5185m	>10	4		
Nickel	ppm	ASTM D5185m	>10	0		
Гitanium	ppm	ASTM D5185m		0		
Silver	ppm	ASTM D5185m		0		
Aluminum	ppm	ASTM D5185m	>25	0		
_ead	ppm	ASTM D5185m	>25	0		
Copper	ppm	ASTM D5185m	>50	0		
Fin	ppm	ASTM D5185m	>10	0		
/anadium	ppm	ASTM D5185m	7.0	0		
Cadmium	ppm	ASTM D5185m		0		
ADDITIVES		method	limit/base	current	history1	history2
Boron	ppm	ASTM D5185m	400	53		
Barium	ppm	ASTM D5185m	200	<1		
Molybdenum	ppm	ASTM D5185m	12	0		
Manganese	ppm	ASTM D5185m		3		
Magnesium	ppm	ASTM D5185m	12	0		
Calcium	ppm	ASTM D5185m	150	11		
Phosphorus	ppm	ASTM D5185m	1650	523		
Zinc	ppm	ASTM D5185m	125	0		
Sulfur	ppm	ASTM D5185m	22500	16599		
CONTAMINANTS	5	method	limit/base	current	history1	history2
Silicon	ppm	ASTM D5185m	>75	10		
Sodium	ppm	ASTM D5185m		0		
Potassium	ppm	ASTM D5185m	>20	8		
VISUAL		method	limit/base	current	history1	history2
White Metal	scalar	*Visual	NONE	NONE		
Yellow Metal	scalar	*Visual	NONE	NONE		
Precipitate	scalar	*Visual	NONE	NONE		
Silt	scalar	*Visual	NONE	NONE		
Debris	scalar	*Visual	NONE	NONE		
Sand/Dirt	scalar	*Visual	NONE	NONE		
Appearance	scalar	*Visual	NORML	NORML		
Odor	scalar	*Visual	NORML	NORML		
Emulsified Water	scalar	*Visual	>0.2	NEG		
Free Water	scalar	*Visual		NEG		
04.F4\ Da 1					Cultural March D	Danali. Daire e e

Submitted By: Brody Parsons

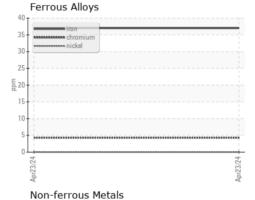


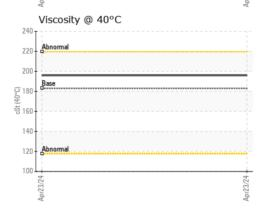
OIL ANALYSIS REPORT





GRAPHS







Certificate 12367

Laboratory

: WearCheck USA - 501 Madison Ave., Cary, NC 27513 Sample No. : LBC0000549 Lab Number : 06160779

Test Package : CONST

Unique Number : 10996202

Received Tested Diagnosed

: 25 Apr 2024 : 26 Apr 2024 : 26 Apr 2024 - Wes Davis

Columbus Equipment Co. - P103900 2329 Performance Way Columbus, OH

US 43207 Contact: Brody Parsons

brodeyp@columbusequipment.com

To discuss this sample report, contact Customer Service at 1-800-237-1369.

* - Denotes test methods that are outside of the ISO 17025 scope of accreditation. Statements of conformity to specifications are based on the simple acceptance decision rule (JCGM 106:2012) T:

F: