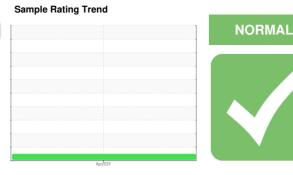


OIL ANALYSIS REPORT

ULTRA COOLANT INGERSOLL RAND VH1294 - WOODLAND BRO

Component Compressor



Recommendation

Resample at the next service interval to monitor.

All component wear rates are normal.

Contamination

There is no indication of any contamination in the

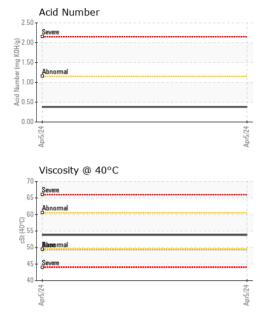
Fluid Condition

The AN level is acceptable for this fluid. The condition of the oil is suitable for further service.

SAMPLE INFORM	MATION	method	limit/base	current	history1	history2
Sample Number		Client Info		UCH06160984		
Sample Date		Client Info		05 Apr 2024		
Machine Age	hrs	Client Info		72397		
Oil Age	hrs	Client Info		0		
Oil Changed		Client Info		Not Changd		
Sample Status				NORMAL		
CONTAMINATION	٧	method	limit/base	current	history1	history2
Water		WC Method	>0.1	NEG		
WEAR METALS		method	limit/base	current	history1	history2
Iron	ppm	ASTM D5185m	>50	0		
Chromium	ppm	ASTM D5185m	>10	0		
Nickel	ppm	ASTM D5185m		0		
Titanium	ppm	ASTM D5185m		0		
Silver	ppm	ASTM D5185m		0		
Aluminum	ppm	ASTM D5185m	>25	0		
Lead	ppm	ASTM D5185m	>25	0		
Copper	ppm	ASTM D5185m	>50	0		
Tin	ppm	ASTM D5185m	>15	<1		
Vanadium	ppm	ASTM D5185m		0		
Cadmium	ppm	ASTM D5185m		0		
ADDITIVES		method	limit/base	current	history1	history2
Boron	ppm	ASTM D5185m	0	0		
Barium	ppm	ASTM D5185m	500	1070		
Molybdenum	ppm	ASTM D5185m	0	0		
Manganese	ppm	ASTM D5185m		0		
Magnesium	ppm	ASTM D5185m	0	0		
Calcium	ppm	ASTM D5185m	0	3		
Phosphorus	ppm	ASTM D5185m	20	5		
Zinc	ppm	ASTM D5185m	0	5		
Sulfur	ppm	ASTM D5185m	200	465		
CONTAMINANTS		method	limit/base	current	history1	history2
Silicon	ppm	ASTM D5185m	>25	<1		
Sodium	ppm	ASTM D5185m		31		
Potassium	ppm	ASTM D5185m	>20	4		
FLUID DEGRADA	TION	method	limit/base	current	history1	history2
Acid Number (AN)	mg KOH/g	ASTM D8045		0.38		



OIL ANALYSIS REPORT



VISUAL		method	limit/base	current	history1	history2
White Metal	scalar	*Visual	NONE	NONE		
Yellow Metal	scalar	*Visual	NONE	NONE		
Precipitate	scalar	*Visual	NONE	NONE		
Silt	scalar	*Visual	NONE	NONE		
Debris	scalar	*Visual	NONE	NONE		
Sand/Dirt	scalar	*Visual	NONE	NONE		
Appearance	scalar	*Visual	NORML	NORML		
Odor	scalar	*Visual	NORML	NORML		
Emulsified Water	scalar	*Visual	>0.1	NEG		
Free Water	scalar	*Visual		NEG		
FLUID PROPERT	TIES	method	limit/base	ourront	history1	history2
PLUID PHOPEN I	IIEO	method			HISTORY	HISTOLÄ

SAMPLE IMAGES	method			history2
Color			no image	no image
Bottom			no image	no image

53.8

GRAPHS

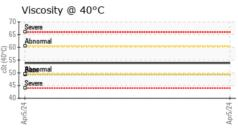
Visc @ 40°C

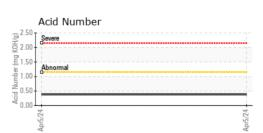


cSt

ASTM D445 49.4

		_	_	CO	pp	er																																
100	****		***	lea tin	d																																	
Ξ																																						
-																																						
'n					ш																																	
Apr5/24																																						Anst 194
	# \$ 1 ± 5//c	\$7/c	+7/c	*********	economic lin	ennancement lead	economica (III	**************************************	**************************************	**************************************	sassassassas jead	**************************************	**************************************	**************************************	**************************************	••••••••••••••••••••••••••••••••••••••	tin																					









Certificate 12367

Sample No. : UCH06160984 Lab Number : 06160984 Unique Number : 10996407

Test Package : IND 2

To discuss this sample report, contact Customer Service at 1-800-237-1369.

: WearCheck USA - 501 Madison Ave., Cary, NC 27513 Received : 25 Apr 2024 Tested

: 26 Apr 2024

Diagnosed : 29 Apr 2024 - Don Baldridge

SACRAMENTO, CA US 95816 Contact: BARRY FRKOVICH barryfrkovich@ciscoair.com T: (916)444-2525

CISCO AIR SYSTEMS

214 27TH ST

* - Denotes test methods that are outside of the ISO 17025 scope of accreditation. Statements of conformity to specifications are based on the simple acceptance decision rule (JCGM 106:2012)

F: x: Contact/Location: BARRY FRKOVICH - UCCISSAC