

OIL ANALYSIS REPORT

Sample Rating Trend



Area OKLAHOMA/102 20.523L [OKLAHOMA^102] Component Hydraulic System

MOBIL MOBILTRANS AST 30 (43 GAL)

DIAGNOSIS

Recommendation

Resample at the next service interval to monitor.

Wear

All component wear rates are normal.

Contamination

The system cleanliness is acceptable for your target ISO 4406 cleanliness code. The system and fluid cleanliness is acceptable.

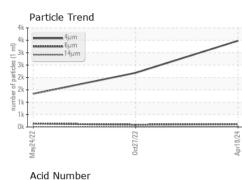
Fluid Condition

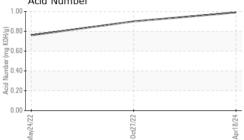
The AN level is acceptable for this fluid. The condition of the oil is suitable for further service.

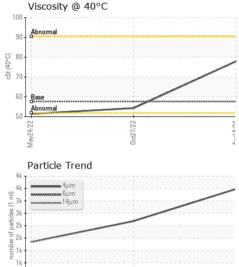
SAMPLE INFORM	1ATION	method	limit/base	current	history1	history2
Sample Number		Client Info		WC0873879	WC0746360	WC0702229
Sample Date		Client Info		18 Apr 2024	27 Oct 2022	24 May 2022
Machine Age	hrs	Client Info		4209	2313	1739
Oil Age	hrs	Client Info		1896	2313	1739
Oil Changed		Client Info		Changed	Changed	Not Changd
Sample Status				NORMAL	NORMAL	NORMAL
CONTAMINATION	١	method	limit/base	current	history1	history2
Water		WC Method	>0.1	NEG	NEG	NEG
WEAR METALS		method	limit/base	current	history1	history2
Iron	ppm	ASTM D5185m	>20	10	9	6
Chromium	ppm	ASTM D5185m	>10	<1	1	1
Nickel	ppm	ASTM D5185m	>10	0	0	0
Titanium	ppm	ASTM D5185m		<1	0	0
Silver	ppm	ASTM D5185m		0	0	0
Aluminum	ppm	ASTM D5185m	>10	2	1	1
Lead	ppm	ASTM D5185m	>10	<1	<1	0
Copper	ppm	ASTM D5185m	>75	5	5	5
Tin	ppm	ASTM D5185m	>10	<1	0	0
Vanadium	ppm	ASTM D5185m		<1	0	0
Cadmium	ppm	ASTM D5185m		0	0	0
ADDITIVES		method	limit/base	current	history1	history2
Boron	ppm	ASTM D5185m		28	0	0
Barium	ppm	ASTM D5185m		0	<1	0
Molybdenum	ppm	ASTM D5185m		<1	<1	<1
Manganese	ppm	ASTM D5185m		0	<1	<1
Magnesium	ppm	ASTM D5185m		16	10	9
Calcium	ppm	ASTM D5185m		2393	1219	983
Phosphorus	ppm	ASTM D5185m		965	764	740
Zinc	ppm	ASTM D5185m		1132	1012	966
Sulfur	ppm	ASTM D5185m		3872	3135	2988
CONTAMINANTS		method	limit/base	current	history1	history2
Silicon	ppm	ASTM D5185m	>20	7	4	4
Sodium	ppm	ASTM D5185m		<1	2	2
Potassium	ppm	ASTM D5185m	>20	2	0	0
FLUID CLEANLIN	ESS	method	limit/base	current	history1	history2
Particles >4µm		ASTM D7647		3481	2186	1341
Particles >6µm		ASTM D7647	>2500	109	92	138
Particles >14µm		ASTM D7647	>640	11	7	11
Particles >21µm		ASTM D7647	>160	2	1	4
Particles >38µm		ASTM D7647	>40	0	0	0
Particles >71µm		ASTM D7647	>10	0	0	0
Oil Cleanliness		ISO 4406 (c)	>/18/16	19/14/11	18/14/10	18/14/11
FLUID DEGRADA	TION	method	limit/base	current	history1	history2
Acid Number (AN) :13:40) Rev: 1	mg KOH/g	ASTM D8045		0.99	0.90 Submitted By	0.76 : RUSTY RILEY



OIL ANALYSIS REPORT





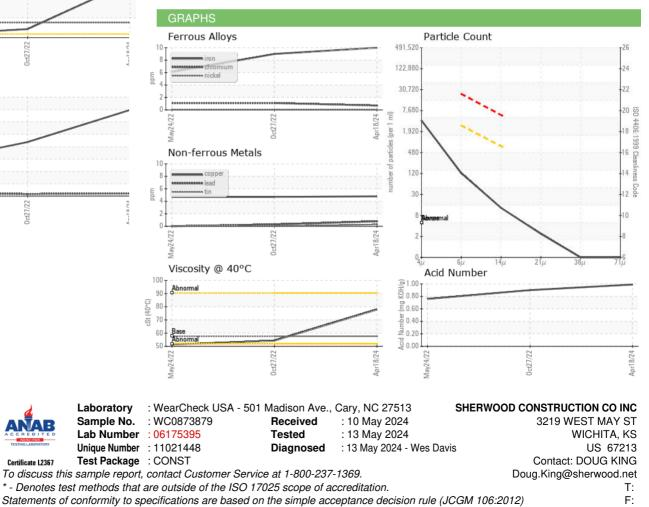


0ct27/22

Ωk

May24/22

VISUAL		method	limit/base	current	history1	history2
White Metal	scalar	*Visual	NONE	NONE	NONE	NONE
Yellow Metal	scalar	*Visual	NONE	NONE	NONE	NONE
Precipitate	scalar	*Visual	NONE	NONE	NONE	NONE
Silt	scalar	*Visual	NONE	NONE	NONE	NONE
Debris	scalar	*Visual	NONE	NONE	NONE	NONE
Sand/Dirt	scalar	*Visual	NONE	NONE	NONE	NONE
Appearance	scalar	*Visual	NORML	NORML	NORML	NORML
Odor	scalar	*Visual	NORML	NORML	NORML	NORML
Emulsified Water	scalar	*Visual	>0.1	NEG	NEG	NEG
Free Water	scalar	*Visual		NEG	NEG	NEG
FLUID PROPERT	IES	method	limit/base	current	history1	history2
Visc @ 40°C	cSt	ASTM D445	57.6	77.9	54.3	51.4
SAMPLE IMAGES		method	limit/base	current	history1	history2
Color						
Bottom						



Report Id: SHEWIC [WUSCAR] 06175395 (Generated: 05/13/2024 09:13:41) Rev: 1

Submitted By: RUSTY RILEY