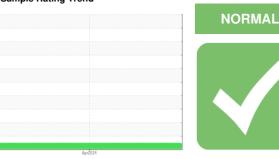


OIL ANALYSIS REPORT

Sample Rating Trend



Machine Id

PIERCE TOWER 1

Component Hydraulic System

Fluid

{not provided} (--- GAL)

		_		$\overline{}$	0	
DI	Λ		NΙ		9	
		CII.	B. I	U	0	0

Recommendation

Resample at the next service interval to monitor. Please specify the brand, type, and viscosity of the oil on your next sample.

Wear

All component wear rates are normal.

Contamination

There is no indication of any contamination in the oil


Fluid Condition

The condition of the oil is acceptable for the time in service.

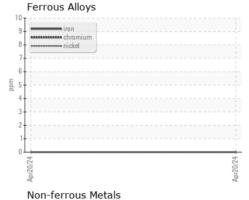
				Apr2024		
SAMPLE INFORM	MATION	method	limit/base	current	history1	history2
Sample Number		Client Info		WC0917789		
Sample Date		Client Info		20 Apr 2024		
Machine Age	hrs	Client Info		1033		
Oil Age	hrs	Client Info		91		
Oil Changed		Client Info		Not Changd		
Sample Status				NORMAL		
CONTAMINATION	١	method	limit/base	current	history1	history2
Water		WC Method	>0.05	NEG		
WEAR METALS		method	limit/base	current	history1	history2
Iron	ppm	ASTM D5185m	>20	0		
Chromium	ppm	ASTM D5185m	>20	0		
Nickel	ppm	ASTM D5185m	>20	0		
Titanium	ppm	ASTM D5185m		0		
Silver	ppm	ASTM D5185m		0		
Aluminum	ppm	ASTM D5185m	>20	0		
Lead	ppm	ASTM D5185m	>20	0		
Copper	ppm	ASTM D5185m	>20	1		
Tin	ppm	ASTM D5185m	>20	0		
Vanadium	ppm	ASTM D5185m		0		
Cadmium	ppm	ASTM D5185m		0		
ADDITIVES		method	limit/base	current	history1	history2
Boron	ppm	ASTM D5185m		0		
Barium	ppm	ASTM D5185m		0		
Molybdenum	ppm	ASTM D5185m		0		
Manganese	ppm	ASTM D5185m		0		
Magnesium	ppm	ASTM D5185m		1		
Calcium	ppm	ASTM D5185m		115		
Phosphorus	ppm	ASTM D5185m		658		
Zinc	ppm	ASTM D5185m		879		
Sulfur	ppm	ASTM D5185m		1939		
CONTAMINANTS		method	limit/base	current	history1	history2
Silicon	ppm	ASTM D5185m	>15	0		
Sodium	ppm	ASTM D5185m		<1		
Potassium	ppm	ASTM D5185m	>20	0		
VISUAL		method	limit/base	current	history1	history2
White Metal	scalar	*Visual	NONE	NONE		
Yellow Metal	scalar	*Visual	NONE	NONE		
Precipitate	scalar	*Visual	NONE	NONE		
Silt	scalar	*Visual	NONE	NONE		
Debris	scalar	*Visual	NONE	NONE		
Sand/Dirt	scalar	*Visual	NONE	NONE		
Appearance	scalar	*Visual	NORML	NORML		
Odor	scalar	*Visual	NORML	NORML		
Emulsified Water	scalar	*Visual	>0.05	NEG		
Free Water	scalar	*Visual		NEG		




OIL ANALYSIS REPORT










Viscosity @ 40°C







Certificate 12367

Laboratory

Sample No. : WC0917789 Lab Number : 06176375

Unique Number : 11022428 Test Package : FLEET

: WearCheck USA - 501 Madison Ave., Cary, NC 27513 Received : 10 May 2024

Tested : 13 May 2024 Diagnosed : 13 May 2024 - Wes Davis

PLEASANT VIEW FIRE DEPT 1124 PLEASANT VIEW MAIN ST

PLEASANT VIEW, TN US 37146

Contact: Service Manager RENDR@PVUFD.ORG

To discuss this sample report, contact Customer Service at 1-800-237-1369. * - Denotes test methods that are outside of the ISO 17025 scope of accreditation.

Statements of conformity to specifications are based on the simple acceptance decision rule (JCGM 106:2012)

T:

F: