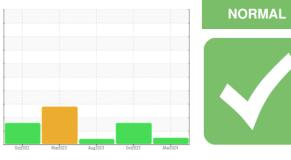


OIL ANALYSIS REPORT

Sample Rating Trend



KAESER SM10T 8363741 (S/N 1250)

Component Compressor Fluid

KAESER SIGMA (OEM) S-460 (--- GAL)

DIAGNOSIS

Recommendation

Resample at the next service interval to monitor.

Wear

All component wear rates are normal.

Contamination

The amount and size of particulates present in the system are acceptable. There is no indication of any contamination in the oil.

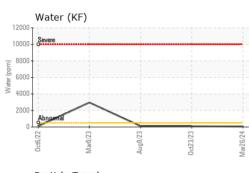
Fluid Condition

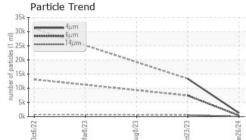
The AN level is acceptable for this fluid. The condition of the oil is suitable for further service.

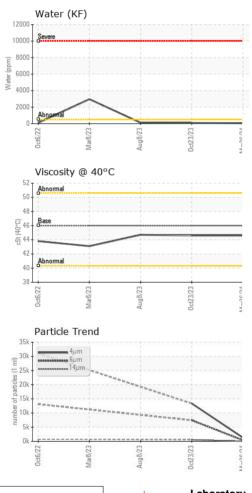
SAMPLE INFORM	1ATION	method	limit/base	current	history1	history2
Sample Number		Client Info		KC127371	KC108913	KC109309
Sample Date		Client Info		26 Mar 2024	23 Oct 2023	08 Aug 2023
Machine Age	hrs	Client Info		13743	10596	9194
Oil Age	hrs	Client Info		0	7467	6065
Oil Changed		Client Info		N/A	Changed	N/A
Sample Status				NORMAL	ABNORMAL	ABNORMAL
WEAR METALS		method	limit/base	current	history1	history2
Iron	ppm	ASTM D5185m	>50	0	0	0
Chromium	ppm	ASTM D5185m	>10	0	0	0
Nickel	ppm	ASTM D5185m	>3	0	<1	0
Titanium	ppm	ASTM D5185m		0	0	0
Silver	ppm	ASTM D5185m	>2	0	0	0
Aluminum	ppm	ASTM D5185m		0	0	1
Lead	ppm	ASTM D5185m	>10	0	<1	0
Copper	ppm	ASTM D5185m		18	18	24
Tin	ppm	ASTM D5185m	>10	<1	0	0
Vanadium	ppm	ASTM D5185m		0	0	<1
Cadmium	ppm	ASTM D5185m		0	0	0
ADDITIVES	ppm	method	limit/base	current	history1	history2
			IIIIII/Dase		,	
Boron	ppm	ASTM D5185m	00	0	0	0
Barium	ppm	ASTM D5185m	90	0	0	0
Molybdenum	ppm	ASTM D5185m		0	0	0
Manganese	ppm	ASTM D5185m	00	1	0	<1
Magnesium	ppm	ASTM D5185m	90	0	0	0
Calcium	ppm	ASTM D5185m	2	-	0	
Phosphorus	ppm	ASTM D5185m		0	2	1
Zinc	ppm	ASTM D5185m		0	0	
CONTAMINANTS		method	limit/base	current	history1	history2
Silicon	ppm	ASTM D5185m	>25	<1	<1	<1
Sodium	ppm	ASTM D5185m		<1	1	<1
Potassium	ppm	ASTM D5185m		0	0	0
Water	%	ASTM D6304		0.005	0.008	0.011
ppm Water	ppm	ASTM D6304	>500	55	83.4	113.4
FLUID CLEANLIN	ESS	method	limit/base	current	history1	history2
Particles >4µm		ASTM D7647		1267	13348	
Particles >6µm		ASTM D7647	>1300	360	<u> </u>	
Particles >14µm		ASTM D7647	>80	26	6 530	
Particles >21µm		ASTM D7647	>20	8	▲ 50	
Particles >38µm		ASTM D7647	>4	0	2	
Particles >71µm		ASTM D7647	>3	0	0	
Oil Cleanliness		ISO 4406 (c)	>/17/13	17/16/12	▲ 21/20/16	
FLUID DEGRADA		method	limit/base	current	history1	history2
Acid Number (AN)	mg KOH/g	ASTM D8045	0.4	0.44	0.38	0.39



OIL ANALYSIS REPORT

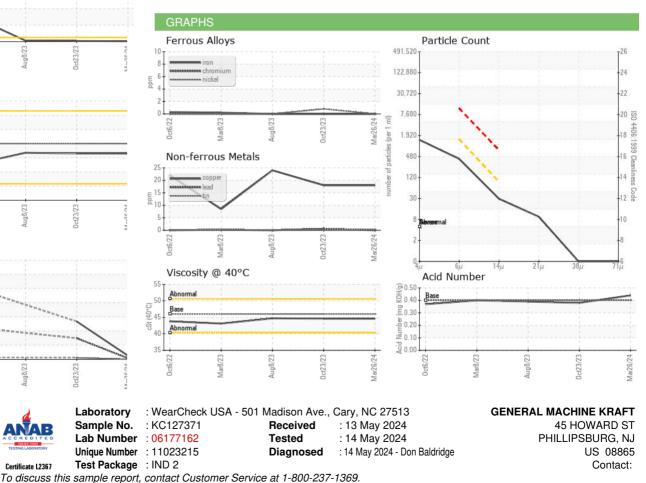






	method	limit/base	current	history1	history2
scalar	*Visual	NONE	NONE	NONE	NONE
scalar	*Visual	NONE	NONE	NONE	NONE
scalar	*Visual	NONE	NONE	NONE	NONE
scalar	*Visual	NONE	NONE	NONE	NONE
scalar	*Visual	NONE	NONE	NONE	🔺 MODER
scalar	*Visual	NONE	NONE	NONE	NONE
scalar	*Visual	NORML	NORML	NORML	NORML
scalar	*Visual	NORML	NORML	NORML	NORML
scalar	*Visual	>0.05	NEG	NEG	NEG
scalar	*Visual		NEG	NEG	NEG
FLUID PROPERTIES		limit/base	current	history1	history2
cSt	ASTM D445	46	44.6	44.6	44.7
SAMPLE IMAGES		limit/base	current	history1	history2
					9
	scalar scalar scalar scalar scalar scalar scalar scalar scalar	scalar *Visual scalar *Visual scalar *Visual scalar *Visual scalar *Visual scalar *Visual scalar *Visual scalar *Visual scalar *Visual	scalar *Visual NONE scalar *Visual NONE scalar *Visual NONE scalar *Visual NONE scalar *Visual NONE scalar *Visual NORML scalar *Visual NORML scalar *Visual >0.05 scalar *Visual >0.05 scalar *Visual >0.05	scalar *Visual NONE NONE scalar *Visual NORML NORML scalar *Visual NORML NORML scalar *Visual >0.05 NEG scalar *Visual >0.05 NEG scalar *Visual NORML NEG scalar *Visual Current cSt ASTM D445 46 44.6	scalar *Visual NONE NONE NONE NONE scalar *Visual NORML NORML NORML scalar *Visual NORML NORML NORML scalar *Visual >0.05 NEG NEG scalar *Visual >0.05 NEG NEG scalar *Visual NORML NORML NORML scalar *Visual >0.05 NEG NEG scalar *Visual AORML NORML NORML scalar *Visual >0.05 NEG NEG scalar *Visual AORML NORML NORML scalar *Visual >0.05 NEG NEG scalar *Visual AORML NORML NORML

Bottom



* - Denotes test methods that are outside of the ISO 17025 scope of accreditation. Statements of conformity to specifications are based on the simple acceptance decision rule (JCGM 106:2012)

Report Id: GENPHI [WUSCAR] 06177162 (Generated: 05/14/2024 19:44:40) Rev: 1

Certificate 12367

Contact/Location: ? ? - GENPHI Page 2 of 2

T:

F: