

OIL ANALYSIS REPORT

Sample Rating Trend





USPI VAC 100 (--- GAL)

Recommendation

Resample at the next service interval to monitor.

Wear

All component wear rates are normal.

Contamination

There is no indication of any contamination in the oil. The amount and size of particulates present in the system are acceptable.

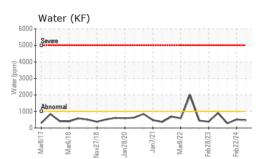
Fluid Condition

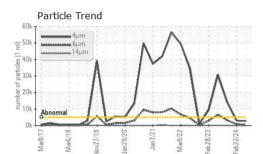
The AN level is acceptable for this fluid. The condition of the oil is suitable for further service.

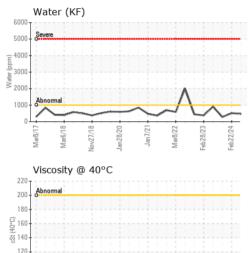
az2017 Mazfo18 Nev/2018 Jan/2020 Jan/2027 Feb/2023 Feb/2024								
SAMPLE INFORM	IATION	method	limit/base	current	history1	history2		
Sample Number		Client Info		USPM37513	USPM30131	USPM31247		
Sample Date		Client Info		04 Jun 2024	22 Feb 2024	07 Nov 2023		
Machine Age	hrs	Client Info		0	0	0		
Oil Age	hrs	Client Info		0	0	0		
Oil Changed		Client Info		N/A	N/A	N/A		
Sample Status				NORMAL	NORMAL	ABNORMAL		
WEAR METALS		method	limit/base	current	history1	history2		
Iron	ppm	ASTM D5185m	>90	0	2	0		
Chromium	ppm	ASTM D5185m	>5	0	<1	0		
Nickel	ppm	ASTM D5185m	>5	0	<1	0		
Titanium	ppm	ASTM D5185m	>3	0	<1	0		
Silver	ppm	ASTM D5185m	>3	0	<1	0		
Aluminum	ppm	ASTM D5185m	>7	0	<1	0		
Lead	ppm	ASTM D5185m	>12	0	<1	0		
Copper	ppm	ASTM D5185m	>30	0	<1	0		
Tin	ppm	ASTM D5185m	>9	<1	<1	0		
Vanadium	ppm	ASTM D5185m		0	0	0		
Cadmium	ppm	ASTM D5185m		0	<1	0		
ADDITIVES		method	limit/base	current	history1	history2		
Boron	ppm	ASTM D5185m	0	0	1	0		
Barium	ppm	ASTM D5185m	0	0	0	0		
Molybdenum	ppm	ASTM D5185m	0	0	<1	0		
Manganese	ppm	ASTM D5185m		<1	<1	0		
Magnesium	ppm	ASTM D5185m	0	0	0	0		
Calcium	ppm	ASTM D5185m	0	<1	0	0		
Phosphorus	ppm	ASTM D5185m	1800	992	838	885		
Zinc	ppm	ASTM D5185m	0	0	2	0		
Sulfur	ppm	ASTM D5185m	0	4	0	0		
CONTAMINANTS	1	method	limit/base	current	history1	history2		
Silicon	ppm	ASTM D5185m	>60	8	9	6		
Sodium	ppm	ASTM D5185m		0	0	0		
Potassium	ppm	ASTM D5185m	>20	<1	<1	0		
Water	%	ASTM D6304	>.1	0.046	0.051	0.027		
ppm Water	ppm	ASTM D6304	>1000	461	518	279.8		
FLUID CLEANLIN	IESS	method	limit/base	current	history1	history2		
Particles >4µm		ASTM D7647	>5000	2714	2994	1 3990		
Particles >6µm		ASTM D7647	>1300	505	805	A 3125		
Particles >14µm		ASTM D7647	>160	17	72	49		
Particles >21µm		ASTM D7647	>40	5	17	8		
Particles >38µm		ASTM D7647	>10	1	1	0		
Particles >71µm		ASTM D7647	>3	0	0	0		
Oil Cleanliness		ISO 4406 (c)	>19/17/14	19/16/11	19/17/13	1 21/19/13		
FLUID DEGRADA		method	limit/base	current	history1	history2		
Acid Number (AN)	mg KOH/g	ASTM D8045	0.05	0.65	0.66	0.62		




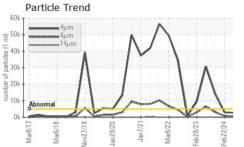
OIL ANALYSIS REPORT





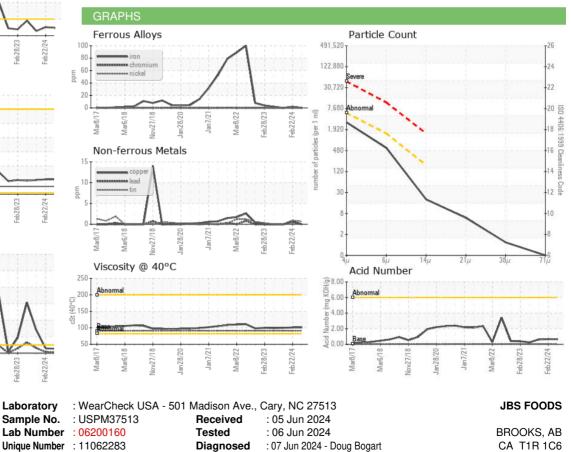






VISUAL		method	limit/base	current	history1	history2
White Metal	scalar	*Visual	NONE	NONE	NONE	NONE
Yellow Metal	scalar	*Visual	NONE	NONE	NONE	NONE
Precipitate	scalar	*Visual	NONE	NONE	NONE	NONE
Silt	scalar	*Visual	NONE	NONE	NONE	NONE
Debris	scalar	*Visual	NONE	NONE	NONE	LIGHT
Sand/Dirt	scalar	*Visual	NONE	NONE	NONE	NONE
Appearance	scalar	*Visual	NORML	NORML	NORML	NORML
Odor	scalar	*Visual	NORML	NORML	NORML	NORML
Emulsified Water	scalar	*Visual	>.1	NEG	NEG	NEG
Free Water	scalar	*Visual		NEG	NEG	NEG
FLUID PROPERT	IES	method	limit/base	current	history1	history2
Visc @ 40°C	cSt	ASTM D445	91	101	101	100
SAMPLE IMAGES	3	method	limit/base	current	history1	history2
Color						
Bottom						

Bottom



Test Package : IND 2

To discuss this sample report, contact Customer Service at 1-800-237-1369.

* - Denotes test methods that are outside of the ISO 17025 scope of accreditation.

Statements of conformity to specifications are based on the simple acceptance decision rule (JCGM 106:2012)

Report Id: JBSBRO [WUSCAR] 06200160 (Generated: 06/07/2024 23:34:21) Rev: 1

Certificate 12367

Contact/Location: ? ? - JBSBRO

Page 2 of 2

Contact:

T:

F: