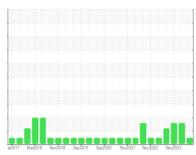


OIL ANALYSIS REPORT

Sample Rating Trend



NORMAL



Machine Id **VP-9** (S/N C-4224)

Pump

USPI VAC 100 (--- GAL)

Recommendation

Resample at the next service interval to monitor.

All component wear rates are normal.

Contamination

There is no indication of any contamination in the oil. The amount and size of particulates present in the system are acceptable.

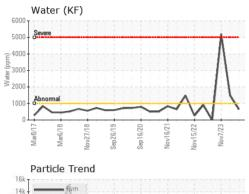
Fluid Condition

The AN level is acceptable for this fluid. The condition of the oil is suitable for further service.

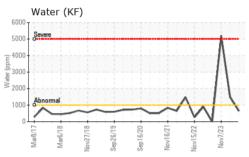
		ar2017 Mar2i	118 Nov2018 Sep2019	Sep2020 Nov2021 Nov2022	Nov2023	
SAMPLE INFORM	MATION	method	limit/base	current	history1	history2
Sample Number		Client Info		USPM37512	USPM30118	USPM31239
Sample Date		Client Info		04 Jun 2024	22 Feb 2024	07 Nov 2023
Machine Age	hrs	Client Info		0	0	0
Oil Age	hrs	Client Info		0	0	0
Oil Changed		Client Info		N/A	N/A	N/A
Sample Status				NORMAL	ABNORMAL	ABNORMAL
WEAR METALS		method	limit/base	current	history1	history2
Iron	ppm	ASTM D5185m	>90	0	9	4
Chromium	ppm	ASTM D5185m	>5	0	<1	0
Nickel	ppm	ASTM D5185m	>5	0	1	0
Titanium	ppm	ASTM D5185m	>3	0	<1	0
Silver	ppm	ASTM D5185m	>3	0	<1	0
Aluminum	ppm	ASTM D5185m	>7	2	<1	<1
Lead	ppm	ASTM D5185m	>12	0	<1	0
Copper	ppm	ASTM D5185m	>30	<1	2	<1
Tin	ppm	ASTM D5185m	>9	<1	1	0
Vanadium	ppm	ASTM D5185m		0	<1	0
Cadmium	ppm	ASTM D5185m		0	<1	0
ADDITIVES		method	limit/base	current	history1	history2
Boron	ppm	ASTM D5185m	0	0	4	0
Barium	ppm	ASTM D5185m	0	<1	0	0
Molybdenum	ppm	ASTM D5185m	0	0	<1	0
Manganese	ppm	ASTM D5185m		<1	<1	0
Magnesium	ppm	ASTM D5185m	0	0	9	6
Calcium	ppm	ASTM D5185m	0	5	41	39
Phosphorus	ppm	ASTM D5185m	1800	928	1525	1634
Zinc	ppm	ASTM D5185m	0	2	91	78
Sulfur	ppm	ASTM D5185m	0	0	0	0
CONTAMINANTS		method	limit/base	current	history1	history2
Silicon	ppm	ASTM D5185m	>60	6	3	<1
Sodium	ppm	ASTM D5185m		0	14	13
Potassium	ppm	ASTM D5185m	>20	1	3	1
Water	%	ASTM D6304	>.1	0.065	△ 0.149	△ 0.520
ppm Water	ppm	ASTM D6304	>1000	651	▲ 1492	▲ 5195
FLUID CLEANLIN	ESS	method	limit/base	current	history1	history2
Particles >4µm		ASTM D7647	>5000	1620	365	762
Particles >6µm		ASTM D7647	>1300	314	95	122
Particles >14µm		ASTM D7647	>160	23	7	12
Particles >21µm		ASTM D7647	>40	5	2	4
Particles >38µm		ASTM D7647	>10	1	0	1
Particles >71µm		ASTM D7647	>3	0	0	0
Oil Cleanliness		ISO 4406 (c)	>19/17/14	18/15/12	16/14/10	17/14/11
FLUID DEGRADA	TION	method	limit/base	current	history1	history2
Acid Number (AN)	mg KOH/g	ASTM D8045	0.05	0.44	5.22	5.444

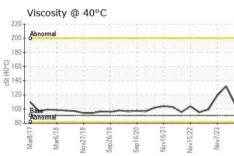


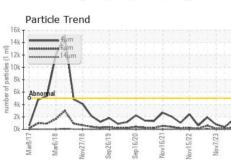
OIL ANALYSIS REPORT

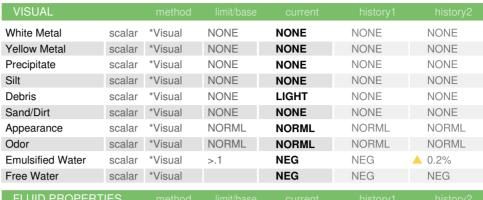


14k -	- 4	m					
12k	14	μm					
8k -	1						
6k - Abn	omnal	1					
	A	1	~	^	^	~	~ .
2k-	THE REAL PROPERTY.						
2k LL/9ueW	Mar6/18	- CO	56/19	20	Nov16/21	Nov15/22	Nov7/23







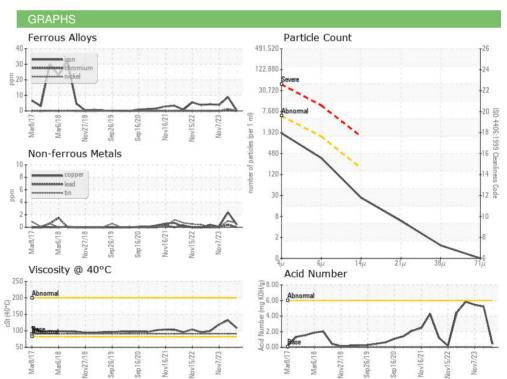


I LOID I HOI LI	THES	memou			HISTOLAL	HISTOLYZ
Visc @ 40°C	cSt	ASTM D445	91	108	132	119

$\sim \Lambda \Lambda$	иог	I N A A	CEC
$-\infty$ AIV	/ =	IIVIA	GES
	_		

Bottom

Color







Certificate 12367

Laboratory Sample No.

: USPM37512 Lab Number : 06200161 Unique Number : 11062284

Test Package : IND 2

: WearCheck USA - 501 Madison Ave., Cary, NC 27513 Received : 05 Jun 2024

Tested : 06 Jun 2024 Diagnosed : 07 Jun 2024 - Doug Bogart

To discuss this sample report, contact Customer Service at 1-800-237-1369.

 st - Denotes test methods that are outside of the ISO 17025 scope of accreditation.

Statements of conformity to specifications are based on the simple acceptance decision rule (JCGM 106:2012)

JBS FOODS

BROOKS, AB

CA T1R 1C6

Contact:

T:

F: