

OIL ANALYSIS REPORT

Area ULTRACHEM 630 [1675263] L5-ML-BMC-DOS-VACP - PFNONWOVENS

Component Vacuum Pump

DIAGNOSIS

Recommendation

Resample at the next service interval to monitor.

Wear

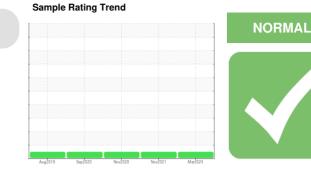
All component wear rates are normal.

Contamination

There is no indication of any contamination in the oil.

Fluid Condition

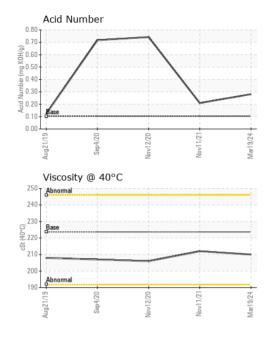
The AN level is acceptable for this fluid. The condition of the oil is suitable for further service.



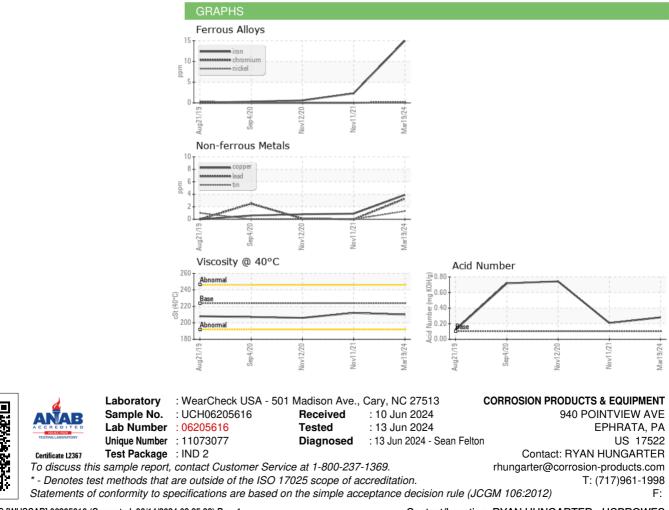
| SAMPLE INFORM | 1ATION | method | limit/base | current | history1 | history2 |
|------------------|----------|-------------|------------|-------------|-------------|-------------|
| Sample Number | | Client Info | | UCH06205616 | UCH05416590 | UCH05119742 |
| Sample Date | | Client Info | | 19 Mar 2024 | 11 Nov 2021 | 12 Nov 2020 |
| Machine Age | hrs | Client Info | | 0 | 0 | 0 |
| Oil Age | hrs | Client Info | | 0 | 0 | 0 |
| Oil Changed | | Client Info | | N/A | N/A | N/A |
| Sample Status | | | | NORMAL | NORMAL | NORMAL |
| CONTAMINATION | ١ | method | limit/base | current | history1 | history2 |
| Water | | WC Method | >.1 | NEG | NEG | NEG |
| WEAR METALS | | method | limit/base | current | history1 | history2 |
| Iron | ppm | ASTM D5185m | >20 | 15 | 2 | <1 |
| Chromium | ppm | ASTM D5185m | >20 | <1 | 0 | 0 |
| Nickel | ppm | ASTM D5185m | >20 | 0 | 0 | 0 |
| Titanium | ppm | ASTM D5185m | | 0 | 0 | 0 |
| Silver | ppm | ASTM D5185m | | 0 | <1 | <1 |
| Aluminum | ppm | ASTM D5185m | >20 | 1 | 0 | 0 |
| Lead | ppm | ASTM D5185m | >20 | 3 | 0 | <1 |
| Copper | ppm | ASTM D5185m | >20 | 4 | <1 | <1 |
| Tin | ppm | ASTM D5185m | >20 | 1 | 0 | 0 |
| Antimony | ppm | ASTM D5185m | | | 0 | <1 |
| Vanadium | ppm | ASTM D5185m | | 0 | 0 | 0 |
| Cadmium | ppm | ASTM D5185m | | 0 | 0 | 0 |
| ADDITIVES | | method | limit/base | current | history1 | history2 |
| Boron | ppm | ASTM D5185m | 4.1 | 0 | 6 | 17 |
| Barium | ppm | ASTM D5185m | 0.1 | 5 | 0 | 0 |
| Molybdenum | ppm | ASTM D5185m | 0 | 2 | 0 | 0 |
| Manganese | ppm | ASTM D5185m | 0.7 | 2 | 0 | <1 |
| Magnesium | ppm | ASTM D5185m | 0 | 2 | 0 | 2 |
| Calcium | ppm | ASTM D5185m | 0 | 5 | 0 | 2 |
| Phosphorus | ppm | ASTM D5185m | 1600 | 1322 | 1509 | 606 |
| Zinc | ppm | ASTM D5185m | 0 | 0 | 0 | 0 |
| Sulfur | ppm | ASTM D5185m | 354 | 2213 | 2487 | 10113 |
| CONTAMINANTS | | method | limit/base | current | history1 | history2 |
| Silicon | ppm | ASTM D5185m | >15 | 2 | <1 | <1 |
| Sodium | ppm | ASTM D5185m | | 2 | 0 | 0 |
| Potassium | ppm | ASTM D5185m | >20 | 6 | 0 | <1 |
| FLUID DEGRADA | TION | method | limit/base | current | history1 | history2 |
| Acid Number (AN) | mg KOH/g | ASTM D8045 | 0.102 | 0.281 | 0.209 | 0.742 |



OIL ANALYSIS REPORT



| VISUAL | | method | limit/base | current | history1 | history2 |
|------------------|--------|-----------|------------|---------|------------|----------|
| White Metal | scalar | *Visual | NONE | NONE | LIGHT | NONE |
| Yellow Metal | scalar | *Visual | NONE | NONE | NONE | NONE |
| Precipitate | scalar | *Visual | NONE | NONE | NONE | NONE |
| Silt | scalar | *Visual | NONE | NONE | NONE | NONE |
| Debris | scalar | *Visual | NONE | NONE | LIGHT | LIGHT |
| Sand/Dirt | scalar | *Visual | NONE | NONE | NONE | NONE |
| Appearance | scalar | *Visual | NORML | NORML | NORML | NORML |
| Odor | scalar | *Visual | NORML | NORML | NORML | NORML |
| Emulsified Water | scalar | *Visual | >.1 | NEG | NEG | NEG |
| Free Water | scalar | *Visual | | NEG | NEG | NEG |
| FLUID PROPERT | IES | method | limit/base | current | history1 | history2 |
| Visc @ 40°C | cSt | ASTM D445 | 223.7 | 210 | 212 | 206 |
| SAMPLE IMAGES | ; | method | limit/base | current | history1 | history2 |
| Color | | | | 3. | | |
| Bottom | | | | | \bigcirc | |



Contact/Location: RYAN HUNGARTER - UCPROWES