

OIL ANALYSIS REPORT

MYCOM SC-2 PRO-V NORTH (S/N 2210221)

Refrigeration Compressor Fluid MYCOM MYCOLD AB68 (--- GAL)

Recommendation

Resample at the next service interval to monitor.

Wear

Machine Id

All component wear rates are normal.

Contamination

There is no indication of any contamination in the oil. The amount and size of particulates present in the system are acceptable.

Fluid Condition

The AN level is acceptable for this fluid. The condition of the oil is suitable for further service.

	-					
		lan2017 Jan2	D18 Dec2018 Dec2019	Dec2020 Dec2021 Dec2022 Oct2	023 Jun202	
SAMPLE INFORM	MATION	method	limit/base	current	history1	history2
Sample Number		Client Info		USP0013316	USP0004145	USP0003091
Sample Date		Client Info		07 Jun 2024	07 Dec 2023	23 Oct 2023
Machine Age	hrs	Client Info		63725	59334	58259
Oil Age	hrs	Client Info		0	0	0
Oil Changed		Client Info		N/A	N/A	N/A
Sample Status				NORMAL	NORMAL	NORMAL
WEAR METALS		method	limit/base	current	history1	history2
Iron	ppm	ASTM D5185m	>8	0	0	0
Chromium	ppm	ASTM D5185m	>2	<1	0	0
Nickel	ppm	ASTM D5185m		0	0	0
Titanium	ppm	ASTM D5185m		<1	0	0
Silver	ppm	ASTM D5185m	>2	0	0	0
Aluminum	ppm	ASTM D5185m	>3	0	0	0
Lead	ppm	ASTM D5185m	>2	0	0	0
Copper	ppm	ASTM D5185m	>8	<1	<1	0
Tin	ppm	ASTM D5185m	>4	0	0	0
Vanadium	ppm	ASTM D5185m		0	0	0
Cadmium	ppm	ASTM D5185m		0	0	0
ADDITIVES		method	limit/base	current	history1	history2
Boron	ppm	ASTM D5185m		0	0	0
Barium	ppm	ASTM D5185m		<1	0	0
Molybdenum	ppm	ASTM D5185m		0	0	0
Manganese	ppm	ASTM D5185m		0	<1	0
Magnesium	ppm	ASTM D5185m		<1	0	0
Calcium	ppm	ASTM D5185m		0	1	0
Phosphorus	ppm	ASTM D5185m	2.3	0	<1	0
Zinc	ppm	ASTM D5185m		<1	0	0
Sulfur	ppm	ASTM D5185m	26	0	18	0
CONTAMINANTS	\$	method	limit/base	current	history1	history2
Silicon	ppm	ASTM D5185m	>15	4	<1	2
Sodium	ppm	ASTM D5185m		0	2	0
Potassium	ppm	ASTM D5185m	>20	<1	0	0
Water	%	ASTM D6304	>0.01	0.002	0.004	0.005
ppm Water	ppm	ASTM D6304	>100	20	44	57.8
FLUID CLEANLIN	IESS	method	limit/base	current	history1	history2
Particles >4µm		ASTM D7647		625	6887	1209
Particles >6µm		ASTM D7647	>2500	143	1547	279
Particles >14µm		ASTM D7647	>320	4	50	14
Particles >21µm		ASTM D7647	>80	1	7	3
Particles >38µm		ASTM D7647	>20	0	0	0
Particles >71µm		ASTM D7647	>4	0	0	0
Oil Cleanliness		ISO 4406 (c)	>/18/15	16/14/9	20/18/13	17/15/11
FLUID DEGRADA	ATION	method	limit/base	current	history1	history2
Acid Number (AN)	mg KOH/g	ASTM D974	0.01	0.014	0.014	0.013

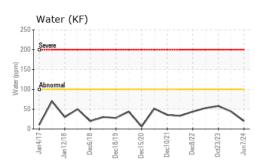
Sample Rating Trend

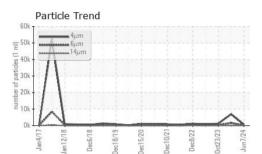
NORMAL

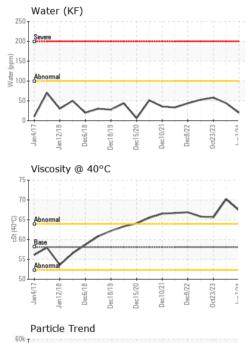
Contact/Location: SERVICE MANAGER ? - NORLEMNOR

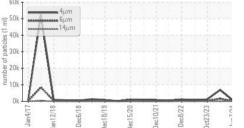


OIL ANALYSIS REPORT

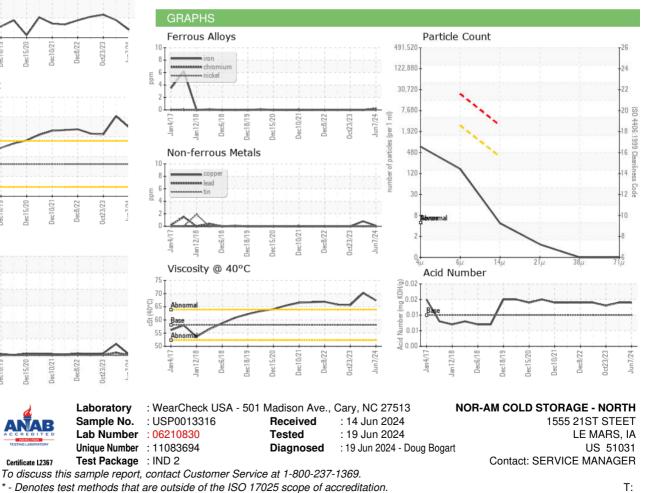








VISUAL		method	limit/base	current	history1	history2
White Metal	scalar	*Visual	NONE	NONE	NONE	NONE
Yellow Metal	scalar	*Visual	NONE	NONE	NONE	NONE
Precipitate	scalar	*Visual	NONE	NONE	NONE	NONE
Silt	scalar	*Visual	NONE	NONE	NONE	NONE
Debris	scalar	*Visual	NONE	NONE	NONE	NONE
Sand/Dirt	scalar	*Visual	NONE	NONE	NONE	NONE
Appearance	scalar	*Visual	NORML	NORML	NORML	NORML
Odor	scalar	*Visual	NORML	NORML	NORML	NORML
Emulsified Water	scalar	*Visual	>0.01	NEG	NEG	NEG
Free Water	scalar	*Visual		NEG	NEG	NEG
FLUID PROPERT	IES	method	limit/base	current	history1	history2
	0					inotory _
Visc @ 40°C	cSt	ASTM D445	58.09	67.4	70.2	65.6
Visc @ 40°C SAMPLE IMAGES	cSt				,	
-	cSt	ASTM D445	58.09	67.4	70.2	65.6



Statements of conformity to specifications are based on the simple acceptance decision rule (JCGM 106:2012)

T: F: (712)548-4663

Report Id: NORLEMNOR [WUSCAR] 06210830 (Generated: 06/22/2024 23:39:29) Rev: 1

Contact/Location: SERVICE MANAGER ? - NORLEMNOR

Page 2 of 2