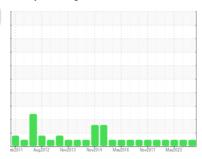


OIL ANALYSIS REPORT

Sample Rating Trend



NORMAL



Machine Id **ALSTOM R148**

Component **Gearbox**

TOTAL CARTER SH 220 (3 GAL)

DIA	\sim	100	210
	I = I		~ ~
	, ar		ייי

Recommendation

Resample at the next service interval to monitor.

All component wear rates are normal.

Contamination

There is no indication of any contamination in the

Fluid Condition

The AN level is acceptable for this fluid. The condition of the oil is suitable for further service.

SAMPLE INFORM	MATION	method	limit/base	current	history1	history2
Sample Number		Client Info		WC0798756	WC0781623	WC0667687
Sample Date		Client Info		11 Jun 2024	10 Nov 2023	17 May 2023
Machine Age	hrs	Client Info		0	0	0
Oil Age	hrs	Client Info		0	0	0
Oil Changed		Client Info		Not Changd	N/A	N/A
Sample Status				NORMAL	NORMAL	NORMAL
CONTAMINATION	٧	method	limit/base	current	history1	history2
Water		WC Method	>0.2	NEG	NEG	NEG
WEAR METALS		method	limit/base	current	history1	history2
Iron	ppm	ASTM D5185m	>200	89	103	190
Chromium	ppm	ASTM D5185m	>10	0	<1	2
Nickel	ppm	ASTM D5185m	>10	<1	<1	<1
Titanium	ppm	ASTM D5185m		0	0	<1
Silver	ppm	ASTM D5185m		0	0	0
Aluminum	ppm	ASTM D5185m	>25	2	1	2
Lead	ppm	ASTM D5185m	>50	2	2	2
Copper	ppm	ASTM D5185m	>200	25	28	40
Tin	ppm	ASTM D5185m	>10	<1	<1	0
Antimony	ppm	ASTM D5185m	>5			
Vanadium	ppm	ASTM D5185m		0	0	0
Cadmium	ppm	ASTM D5185m		0	0	0
ADDITIVES		method	limit/base	current	history1	history2
Boron	ppm	ASTM D5185m		2	<1	4
Barium	ppm	ASTM D5185m		0	0	0
Molybdenum	ppm	ASTM D5185m		0	0	<1
Manganese	ppm	ASTM D5185m		2	2	2
Magnesium	ppm	ASTM D5185m		<1	<1	3
Calcium	ppm	ASTM D5185m		1	10	16
Phosphorus	ppm	ASTM D5185m		324	337	362
Zinc	ppm	ASTM D5185m		67	84	72
Sulfur	ppm	ASTM D5185m		4224	3386	4054
CONTAMINANTS		method	limit/base	current	history1	history2
Silicon	ppm	ASTM D5185m	>50	16	17	36
Sodium	ppm	ASTM D5185m		29	38	44
Potassium	ppm	ASTM D5185m	>20	4	0	2
FLUID DEGRADA	TION	method	limit/base	current	history1	history2

Acid Number (AN)

mg KOH/g ASTM D8045

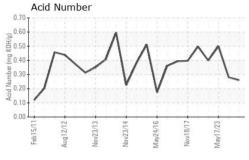
0.28

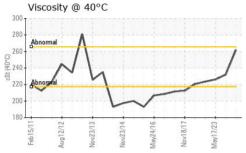
0.26

0.50



OIL ANALYSIS REPORT

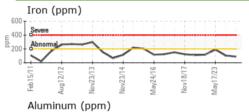


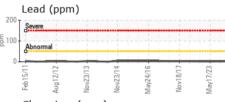


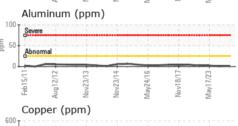
VISUAL		method	limit/base	current	history1	history2
White Metal	scalar	*Visual	NONE	NONE	NONE	LIGHT
Yellow Metal	scalar	*Visual	NONE	NONE	NONE	NONE
Precipitate	scalar	*Visual	NONE	NONE	NONE	NONE
Silt	scalar	*Visual	NONE	MODER	NONE	NONE
Debris	scalar	*Visual	NONE	NONE	NONE	NONE
Sand/Dirt	scalar	*Visual	NONE	NONE	NONE	NONE
Appearance	scalar	*Visual	NORML	NORML	NORML	NORML
Odor	scalar	*Visual	NORML	NORML	NORML	NORML
Emulsified Water	scalar	*Visual	>0.2	NEG	NEG	NEG
Free Water	scalar	*Visual		NEG	NEG	NEG
FLUID PROPERTIES		method	limit/base	current	history1	history2

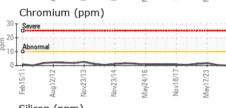
FLUID PROPER	HES	method		history1	history
Visc @ 40°C	cSt	ASTM D445	262	232	226

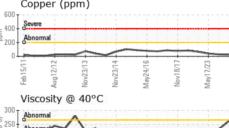
OMMI EL IMMALO	memoa	IIIIIII Dasc	Odifont	Thotory I	riistoryz
Color			no image	no image	no image
Bottom			no image	no image	no image
GRAPHS					

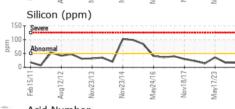


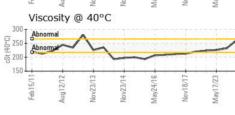



















Laboratory Sample No.

Lab Number : 06212521 Unique Number : 11085385

: WearCheck USA - 501 Madison Ave., Cary, NC 27513 : WC0798756

Received : 17 Jun 2024 **Tested** : 19 Jun 2024 Diagnosed : 19 Jun 2024 - Wes Davis

1401 W STREET NE, HIGH SPEED RAIL 2ND FLOOR

WASHINGTON, DC US 20018 Contact: MICHAEL PORTER

Test Package : MOB 2 Certificate 12367 To discuss this sample report, contact Customer Service at 1-800-237-1369.

michael.porter@amtrak.com T: (202)870-1399

* - Denotes test methods that are outside of the ISO 17025 scope of accreditation.

Statements of conformity to specifications are based on the simple acceptance decision rule (JCGM 106:2012)

AMTRAK