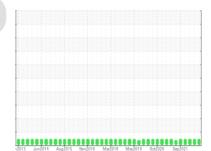


OIL ANALYSIS REPORT

Sample Rating Trend



NORMAL



Machine Id

BC-14 (S/N SO113NFMFTHAA3)

Refrigeration Compressor

CAMCO 717 SC (150 GAL)

Recommendation

Resample at the next service interval to monitor.

All component wear rates are normal.

Contamination

There is no indication of any contamination in the component.

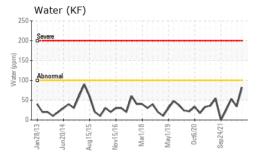
Fluid Condition

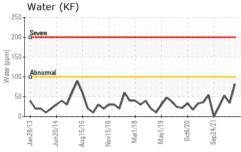
The AN level is acceptable for this fluid. The condition of the oil is suitable for further service.

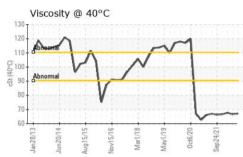
SAMPLE INFORM	MATION	method	limit/base	current	history1	history2
Sample Number		Client Info		WC0954152	WC0898048	WC0864152
Sample Date		Client Info		18 Jun 2024	04 Feb 2024	12 Nov 2023
Machine Age	hrs	Client Info		151434	149481	148537
Oil Age	hrs	Client Info		0	0	0
Oil Changed		Client Info		N/A	N/A	N/A
Sample Status				NORMAL	NORMAL	NORMAL
WEAR METALS		method	limit/base	current	history1	history2
Iron	ppm	ASTM D5185m	>8	6	0	5
Chromium	ppm	ASTM D5185m	>2	0	0	0
Nickel	ppm	ASTM D5185m		0	0	0
Titanium	ppm	ASTM D5185m		0	0	0
Silver	ppm	ASTM D5185m	>2	0	0	0
Aluminum	ppm	ASTM D5185m	>3	0	0	0
Lead	ppm	ASTM D5185m	>2	0	<1	0
Copper	ppm	ASTM D5185m	>8	<1	0	0
Tin	ppm	ASTM D5185m	>4	0	0	0
Vanadium	ppm	ASTM D5185m		0	0	0
Cadmium	ppm	ASTM D5185m		0	0	0
ADDITIVES		method	limit/base	current	history1	history2
ADDITIVES Boron	ppm	method ASTM D5185m	limit/base	current 0	history1	history2
	ppm		limit/base			
Boron		ASTM D5185m	limit/base	0	0	0
Boron Barium	ppm	ASTM D5185m ASTM D5185m	limit/base	0 0	0	0
Boron Barium Molybdenum	ppm	ASTM D5185m ASTM D5185m ASTM D5185m	limit/base	0 0 0	0 0 0	0 0 0
Boron Barium Molybdenum Manganese	ppm ppm ppm	ASTM D5185m ASTM D5185m ASTM D5185m ASTM D5185m	limit/base	0 0 0	0 0 0 <1	0 0 0
Boron Barium Molybdenum Manganese Magnesium	ppm ppm ppm	ASTM D5185m ASTM D5185m ASTM D5185m ASTM D5185m ASTM D5185m	limit/base	0 0 0 0	0 0 0 <1 0	0 0 0 0
Boron Barium Molybdenum Manganese Magnesium Calcium	ppm ppm ppm ppm	ASTM D5185m ASTM D5185m ASTM D5185m ASTM D5185m ASTM D5185m ASTM D5185m	limit/base	0 0 0 0 0	0 0 0 <1 0	0 0 0 0 0
Boron Barium Molybdenum Manganese Magnesium Calcium Phosphorus	ppm ppm ppm ppm ppm ppm	ASTM D5185m ASTM D5185m ASTM D5185m ASTM D5185m ASTM D5185m ASTM D5185m ASTM D5185m	limit/base	0 0 0 0 0 0	0 0 0 <1 0	0 0 0 0 0 0
Boron Barium Molybdenum Manganese Magnesium Calcium Phosphorus Zinc	ppm ppm ppm ppm ppm ppm ppm	ASTM D5185m ASTM D5185m ASTM D5185m ASTM D5185m ASTM D5185m ASTM D5185m ASTM D5185m ASTM D5185m	limit/base	0 0 0 0 0 0 3	0 0 0 <1 0 0 0	0 0 0 0 0 0 0
Boron Barium Molybdenum Manganese Magnesium Calcium Phosphorus Zinc Sulfur	ppm ppm ppm ppm ppm ppm ppm	ASTM D5185m ASTM D5185m ASTM D5185m ASTM D5185m ASTM D5185m ASTM D5185m ASTM D5185m ASTM D5185m ASTM D5185m		0 0 0 0 0 0 3 2 25	0 0 0 <1 0 0 0 0	0 0 0 0 0 0 0 1 0 37
Boron Barium Molybdenum Manganese Magnesium Calcium Phosphorus Zinc Sulfur CONTAMINANTS	ppm ppm ppm ppm ppm ppm ppm	ASTM D5185m	limit/base	0 0 0 0 0 0 3 2 25	0 0 0 <1 0 0 0 0 0 16	0 0 0 0 0 0 1 0 37
Boron Barium Molybdenum Manganese Magnesium Calcium Phosphorus Zinc Sulfur CONTAMINANTS	ppm ppm ppm ppm ppm ppm ppm ppm	ASTM D5185m	limit/base	0 0 0 0 0 0 3 2 25 current	0 0 0 <1 0 0 0 0 16 history1	0 0 0 0 0 0 1 0 37 history2
Boron Barium Molybdenum Manganese Magnesium Calcium Phosphorus Zinc Sulfur CONTAMINANTS Silicon Sodium	ppm ppm ppm ppm ppm ppm ppm ppm ppm	ASTM D5185m	limit/base	0 0 0 0 0 0 3 2 25 current	0 0 0 <1 0 0 0 0 0 16 history1	0 0 0 0 0 0 1 0 37 history2
Boron Barium Molybdenum Manganese Magnesium Calcium Phosphorus Zinc Sulfur CONTAMINANTS Silicon Sodium Potassium	ppm ppm ppm ppm ppm ppm ppm ppm ppm ppm	ASTM D5185m	limit/base >15 >20	0 0 0 0 0 0 3 2 25 current <1 1	0 0 0 <1 0 0 0 0 0 16 history1	0 0 0 0 0 0 0 1 0 37 history2 <1 0
Boron Barium Molybdenum Manganese Magnesium Calcium Phosphorus Zinc Sulfur CONTAMINANTS Silicon Sodium Potassium Water	ppm ppm ppm ppm ppm ppm ppm ppm ppm ppm	ASTM D5185m	limit/base >15 >20 >0.01	0 0 0 0 0 0 3 2 25 current <1 1 0 0.008	0 0 0 <1 0 0 0 0 0 16 history1 0 <1 0	0 0 0 0 0 0 0 1 0 37 history2 <1 0 0



OIL ANALYSIS REPORT







VISUAL		method	limit/base	current	history1	history2
White Metal	scalar	*Visual	NONE	NONE	NONE	NONE
Yellow Metal	scalar	*Visual	NONE	NONE	NONE	NONE
Precipitate	scalar	*Visual	NONE	NONE	NONE	NONE
Silt	scalar	*Visual	NONE	NONE	NONE	NONE
Debris	scalar	*Visual	NONE	NONE	NONE	NONE
Sand/Dirt	scalar	*Visual	NONE	NONE	NONE	NONE
Appearance	scalar	*Visual	NORML	NORML	NORML	NORML
Odor	scalar	*Visual	NORML	NORML	NORML	NORML
Emulsified Water	scalar	*Visual	>0.01	NEG	NEG	NEG
Free Water	scalar	*Visual		NEG	NEG	NEG

FLUID PHOPENITES		method		riistory i	HISTORYZ
Visc @ 40°C	cSt	ASTM D445	67.1	66.6	67.7

SAMPLE IMAGES	method		history2

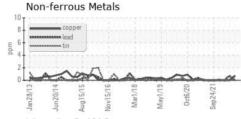
Color

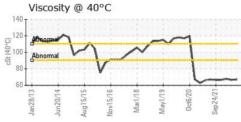


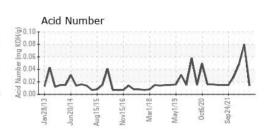


GRAPHS

Ferrous Alloys











Certificate 12367

Laboratory Sample No.

Lab Number : 06218325

: WC0954152 Unique Number : 11096522 Test Package : IND 2

: WearCheck USA - 501 Madison Ave., Cary, NC 27513 Received : 24 Jun 2024 **Tested** : 25 Jun 2024

Diagnosed : 26 Jun 2024 - Don Baldridge

To discuss this sample report, contact Customer Service at 1-800-237-1369. * - Denotes test methods that are outside of the ISO 17025 scope of accreditation.

Statements of conformity to specifications are based on the simple acceptance decision rule (JCGM 106:2012)

LAMB WESTON/RDO

PO BOX 552 PARK RAPIDS, MN US 56470

Contact: MICHAEL GRUIS michael.gruis@lambweston.com

T: (218)732-2188 F: (218)732-2175